










A Sporty-Looking SUV

With sculpted sides, muscled shoulders and wheel arches, 18" alloy wheels* and an imposing grille, All-New CAPTUR asserts itself as a vibrant, athletic SUV.

At the front and rear, Renault's signature C-shaped LED daytime running lights help All-New CAPTUR stand out from the pack.

^{*} Standard on Intens





A Revolutionary Interior

Quality is the first thing you can see when enterting the All-New CAPTUR. Every detail has been carefully thought out with the driver as the central focus. Comfort on board is ensured, with soft, cushioned surfaces on every area you come into contact with, wraparound front seats, and a generous amount of interior storage areas. All-New CAPTUR is setting a new standard for spaciousness among the Urban SUV segment.

Immediately your attention is drawn to the stunning 9.3" central touchscreen*, and the unique flying centre console with the E-Shifter gear lever*. You can stay in control at all times with the fully digital 10.25" driver display^ which you can customise to your heart's content, choosing which information you want to see and when.





^{*} Standard on Intens

[^] Optional on Intens





Stay connected

With the new EASY LINK multimedia system, access technology that is as advanced as it is easy to use. Its 9.3" touch screen* is compatible with Android Auto™ and Apple CarPlay™ smartphone mirroring, so you can stay connected while on the go. Truly make All-New CAPTUR your own by customising the screen with widgets, just like on your smartphone. Everything you need is at your fingertips, and to make things easier, All-New CAPTUR's central touchscreen is angled slightly towards you, the driver.

Android Auto™ is a trademark of Google Inc.

Apple CarPlay™ is a trademark of Apple Inc.

* Standard on Intens







Tailor-Made Sensations

All-new CAPTUR offers a driving experience that adapts to your ever-changing desires. You can customise your drive with MULTI-SENSE* technology, which includes three driving modes and eight different ambient lighting colours. Depending which driving mode is selected, MULTI-SENSE* will control the ambient lighting, powertrain response time, steering flexibility and more.

Enjoy a premium sound experience in All-new CAPTUR. Its all-new BOSE® sound system* has eight speakers and an innovative subwoofer, cleverly fitted into the boot so you don't lose any boot space.



^{*} Standard on Intens






The Height of Adaptability

Enjoy a feeling of roominess with a layout designed to give you maximum comfort. Make the most of All-New CAPTUR's class-leading boot space (up to 536L) with its unparalleled modularity that adapts to your every need.

The rear bench seat slides up to 16cm, meaning you get the best of both worlds. Whether you are carrying rear passengers or extra items in the boot, you can slide the rear bench backwards or forwards to suit every situation.

For even more space, you can fold the rear seats down to access 1,275L of boot volume.






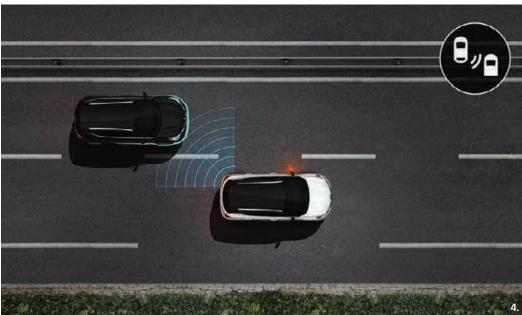
At the Cutting Edge of Technology

For a safe driving experience, All-new CAPTUR is equipped with the latest Advanced Driver Assistance Systems (ADAS).

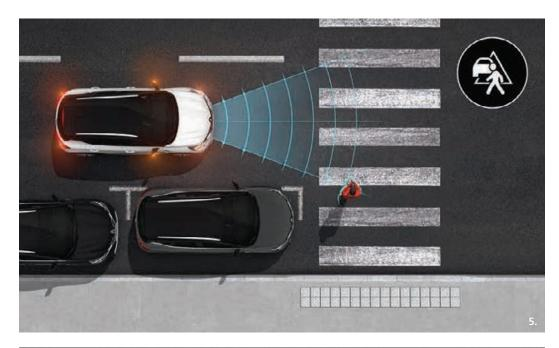
- **1.** Adaptive Cruise Control with Stop & Go^^. Allnew CAPTUR maintains a safe following distance from the vehicle in front. In heavy traffic, the vehicle comes to a complete stop and accelerates when the vehicle in front starts moving again.
- 2. 360° camera* and Easy Park Assist^. With its panoramic view, the 360° camera guides you into the tightest parking spots. The system takes control of the steering wheel to park your car for you if you want it to.










- **3. Rear Cross Traffic Alert (RCTA)#.** This system tells the driver when a vehicle is approaching as they are reversing out of a parking space.
- **4. Blind Spot Warning#.** With the blind spot detection system, an indicator light located on each of the door mirrors will warn you when a vehicle is in your blind spot.





- **5.** Advanced Emergency Braking System (AEBS). All-new CAPTUR watches over you and your surroundings. If a vehicle brakes suddenly, or a pedestrian walks in front of your vehicle, this system warns you and will automatically perform emergency braking if you do not.
- **6. Lane Departure Warning & Lane Keep Assist.** All-new CAPTUR alerts you and corrects your trajectory in the event of lane departure without prior use of the indicator.





- **7. Traffic Sign Recognition.** All-new CAPTUR informs you of the speed limit by recognising signs as you drive past them.
- **8.** Automatic high/low beam^. This system switches the LED headlights on your All-New CAPTUR from high to dipped beam when you enter a built up area or approach another vehicle.
- * Standard on Intens
- ^ Optional on Intens
- ^^ Optional on Zen and Intens
- # Optional on Life and standard on Zen and Intens





Carlab

Colour palette

Dimensions

Ambience

Upholsteries and wheel rims


Equipment and options

Engine

Accessories

CARLAB Colour palette

One-tone Colours



(1) Solid Paint. (2) Metallic paint. Images not contractually binding.

Two-tone Colours



Smokey Blue with Diamond Black roof⁽¹⁾



Oyster Grey with Diamond Black roof (2)



Highland Grey with Diamond Black roof (2)



Pearl White with Diamond Black roof (1)



Atacama Orange with Diamond Black roof (2)



Flame Red with Diamond Black roof (2)



Iron Blue with Diamond Black roof (1)



Diamond Black with Atacama Orange roof* (2)

(1) Solid Paint.
(2) Metallic paint
* Intens Only
Photos not contractually binding.

Dimensions (mm)



Volumes

Boot volume (litres VDA)

Boot volume, bench seat in rear position	422
Boot volume, bench seat in forward position	536
Boot volume, bench seat folded down	1,275

CARLAB Ambience



Life

Safety & security

- Driver, passenger front and side curtain airbagsHeight adjustable front headrests with
- anti-whiplash function
- Forward Collision Warning system (FCW)
- AEBS with pedestrian/cyclist detection
- · Lane Departure Warning (LDW) & Lane Keep Assist (LKA)
- Traffic sign recognition
- · Rear view camera with moving guidance lines
- Front & rear parking sensors
- Electric parking brake
- · Seat belt warning light and tone for driver and all passengers
- · LED, dusk-sensing headlights
- LED rear lights
- · Rear fog lights
- Rear window child-lock function
- · Auto-door lock when driving
- Tyre pressure monitoring system

Driving

- ABS / EBA / ESP with HSA (Hill Start Assist)
 Steering wheel mounted paddle shifters
- · Cruise control with speed limiter
- ECO mode

Comfort & convenience

- Centre console with sliding armrest
- · 2 foldable keys
- · Welcome sequence
- Black and grey fabric upholstery
- Split folding rear seats 60:40
- Sliding rear bench seat
- · Space-saver spare wheel

Exterior features

- Electrically adjustable door mirrors
- Front LED daytime running lights
- · LED Turn indicator
- · Black door mirrors
- 17"Alloy wheels

Interior features

- 4.2" driver display screen
- 7" touchscreen
- · 2x Front USB ports
- · Smartphone Connectivity Apple CarPlay® & Android® Auto

Options

- · Metallic paint
- Two-tone paint

Peace of Mind Package:

- Blind Spot Warning
- Rear Cross Traffic Alert
- · Electric folding door mirrors

CARLAB Ambience



Zen (Life+)

- Safety & security

 Rear Cross Traffic Alert
 Blind Spot Warning (BSW)
 Automatic 'walk away' door locking
 Automatic rain-sensing windscreen wipers

Comfort & Convenience

- Wireless smartphone charger
 Renault Smart Key Card with keyless entry and push-button start
- · Climate control air conditioning
- · Heated, leather steering wheel
- · Welcome & goodbye sequence

Exterior features

- Electric, automatic folding door mirrors
 Two-tone body colour

Options

- Metallic paint
- · One-tone body colour
- Adaptive cruise control with Stop & Go



Intens (Zen+)

Safety & security

- Electric parking brake with auto-hold function
- · 360 Degree camera
- · Automatic dimming rear view mirror
- · Rear privacy glass
- Eco LED headlights (1.5x brighter)

Comfort & convenience

- Black leather upholstery
- Heated front seats
- Electric adjustable driver seat with manual lumbar adjustment
- BOSE® premium sound system
- MULTI-SENSE with 3 driving modes (MySense, Sport & ECO) and 8 different interior lighting options
- Satellite navigation^

Exterior features

- Eco LED headlights (x1.5 brighter) with 3D animation
- LED rear lights with 3D animation
- 18" Two-tone alloy wheels
- · Roof rails
- Chrome highlights on the air deflectors, front wing, rear bumper, door protection and window trim

Interior features

- 7" TFT driver instrument display screen
- 9.3" portrait touchscreen
- · Flying centre console with E-shifter
- 2x Rear USB ports
- Black leather upholstery
- · LED Cabin lighting


Options

- Metallic paint
- · One-tone body colour
- · Adaptive cruise control with Stop & Go

Easy Life Package:

- · Easy Park Assist with Hands free parking
- · Automatic high/low beam
- 10.25" driver display screen
- Frameless rear view mirror


CARLAB Upholsteries and wheel rims



Standard on Life and Zen



Standard on Life and Zen



Standard on Intens



Standard on Intens

CARLAB **Equipment and options**

	Life	Zen	Intens
SAFETY & SECURITY			
AIRBAGS			
Driver and front passenger airbags	•	•	•
Driver and front passenger chest side airbag	•	•	•
Front & rear curtain airbags	•	•	•
BRAKING			
Electronic Stability Control (ESC)	•	•	•
Anti-lock Braking System (ABS)	•	•	•
Emergency Brake Assist (EBA)	•	•	•
Hill Start Assist (HSA)	•	•	•
Emergency warning lights activated under heavy braking	•	•	•
Advanced Emergency Braking System (AEBS) - Pedestrian & Cyclist detection	•	•	•
LIGHTING			
Automatic dusk-sensing headlights	•	•	•
LED Front daytime running lights	•	•	•
LED Turn indicator	•	•	•
LED Headlights	•	•	•
Eco LED headlights (x1.5 brighter) with 3D animation	-	=	•
Automatic high/low beam	-	=	*
LED rear lights	•	•	-
LED rear lights with 3D animation	-	-	•
Rear fog lights	•	•	•
LED turn indicator in side mirrors	•	•	•
PARKING AIDS			
Rear view camera with moving guidance lines	•	•	•
360 Degree camera	-	-	•
Front parking sensors	•	•	•
Rear parking sensors	•	•	•
Side parking sensors	-		*
Easy Park Assist hands free parking system	<u> </u>	-	*
SAFETY FEATURES			
Tyre pressure monitor	•	•	•
Seat belt warning light and tone for driver and all passengers	•	•	•
Height adjustable front headrests with anti-whiplash function	•	•	•
Height adjustable front seatbelts with pretensioners and load limiter	•	•	•
3 Height adjustable rear headrests	•	•	•
ISOFIX child seat anchorage points on rear outermost seats	•	•	•
3 child seat anchorage points for rear seats	•	•	•
Child safety lock on rear doors	•	•	•
Rear window child-lock function (driver door control panel)	•	•	•
DRIVING SUPPORT SYSTEMS			
Cruise control with speed limiter	•	•	•
Adaptive Cruise Control with Stop & Go	-	0	0

CARLAB **Equipment and options**

	Life	Zen	Intens
Forward Collision Warning system (FCW)	•	•	•
Traffic Sign Recognition (TSR)	•	•	•
Lane Departure Warning (LDW)	•	•	•
Lane Keep Assist (LKA)	•	•	•
Blind spot warning (BSW)	*	•	•
Rear Cross Traffic Alert (RCTA)	*	•	•
SECURITY FEATURES			
Engine immobiliser	•	•	•
Remote central locking	•	•	•
Auto-door lock when driving	•	•	•
Automatic 'walk away' door locking	-	•	•
INTERIOR FEATURES			
COMFORT			
Heated Leather Steering Wheel		•	•
Air conditioning	•		-
Climate control air conditioning	-	•	•
Manual adjustable driver and passenger seats	•	•	-
Electrically adjustable driver's seat with manual lumbar adjustment	-	-	•
Heated front seats	-	-	•
Sliding rear bench seat	•	•	•
Split folding rear seats 60:40	•	•	•
Height and reach adjustable steering wheel	•	•	•
Sliding armrest with closed storage and 2 rear air vents	•	•	•
CONVENIENCE			
Steering wheel-mounted paddle shifters	•	•	•
2 x Foldable keys	•	-	-
2 X Hands-free key cards	-	•	•
Electric parking brake	•	•	-
Electric parking brake with auto-hold function	-	-	•
ECO mode	•	•	•
Automatic windscreen wipers with rain sensor	-	•	•
Electric front and rear windows with driver anti-pinch function and one touch control	•	•	•
Cabin lighting	•	•	-
LED Cabin lighting	-	-	•
Boot lighting	•	•	•
Flying centre console with E-shifter	-	-	•
2 front cup holders	•	•	•
Front door storage compartment	•	•	•
Rear door storage compartment with 1.5L bottle storage capacity	•	•	•

	Life	Zen	Intens
Front seat back storage nets	-	=	•
Split-level boot floor	•	•	•
Day and night rear view mirror	•	•	-
Automatic dimming rear view mirror	-	-	•
Frameless automatic dimming rear view mirror	-	-	*
Temporary space-saver spare wheel	•	•	•
Driver & front passenger sun visor with vanity mirror	•	•	-
Driver & front passenger sun visor with illuminated vanity mirror	-	-	•
ENTERTAINMENT			
Bluetooth® phone pairing with audio streaming^	•	•	•
Smartphone Connectivity - Apple CarPlay® & Android® Auto^	•	•	•
2 x front USB charging ports & 1x AUX port	•	•	•
2 x rear USB charging ports	-	-	•
2x 12 volt sockets	•	•	•
Wireless smartphone charger^	-	•	•
Instrument display with colour 4.2" TFT screen	•	•	-
Instrument display with colour 7" TFT screen	-	-	•
Instrument display with colour 10.25" TFT screen	-	-	*
Multisense with three driving modes (MySense, Sport & Eco) - with 8 interior lighting options	-	-	•
7" Landscape multimedia touchscreen	•	•	-
9.3" Portrait multimedia touchscreen	-	-	•
Arkamys 3D Sound system with 6 speakers	•	•	-
BOSE® premium sound system with 9 speakers including a subwoofer	-	-	•
Satellite navigation	-	-	•
Welcome Sequence	•	•	•
Goodbye Sequence	-	•	•
STYLING			
Black & grey fabric upholstery	•	•	-
Black leather upholstery	-	-	•
Bright chrome interior trim highlights	•	•	•
EXTERIOR FEATURES			
STYLING			
Front & rear skid plates - grey	•	•	•
Automatic folding door mirrors	*	•	•
Black door mirrors	•	0	0
Roof-coloured door mirrors	0	•	•
Body coloured door handles	•	•	•
Tinted windows	•	•	-
Privacy glass	-	-	•

CARLAB **Equipment and options**

	Life	Zen	Intens
Exterior chrome highlights on the air deflectors, front wing, rear bumper and	_	_	•
window trim			
Electrically adjustable demisting door mirrors	•	•	•
Satin grey roof rails	-	-	•
17" Alloy wheels	•	•	-
18" Two-tone alloy wheels	-	-	•
OPTIONS & PACKS			
STYLING			
Metallic paint	0	0	0
One-tone body colour	•	0	0
Two-tone body colour	0	•	•
PACKS			
Peace of Mind Package			
- Blind Spot Warning	0	_	_
- Rear Cross Traffic Ålert	9		
- Electric folding door mirrors			
Easy Life Package - Easy Park Assist hands-free parking			
- Automatic high/low beam	_	_	0
- 10.25" driver display screen	-	-	9
- Frameless rear view mirror			

^Compatibility may vary depending on phone

• : Standard. - : Not Available.

o: Option. *: Pack Only.

CARLAB **Engine**

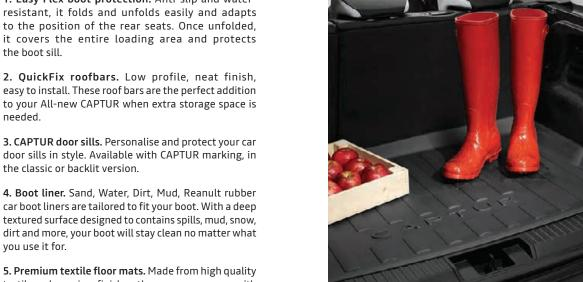
Separation Capacity (cd		TCe 155 EDC
Capacity (cd 1332	ENGINE 1.3 TCE 155	
Maximum power (kW @ rpm)		1332
Maximum torque (Nm @yrm) 270 @ 1800	Number of cylinders/valves	Apr-16
Fuel hype (minimum)	Maximum power (kW @ rpm)	113 @ 5500
Petrol	Maximum torque (Nm @ rpm)	270 (a) 1800
TRANSMISSION Type Dual-clutch automatic transmission Driven wheels 6.74 Speeds at 1000 rpm in 1st gear 11.35 2" gear 18.45 3" gear 27.18 4" gear 35.14 5" gear 44.01 6" gear 54.93 7" gear 54.93 STEERING 6 WHEELS Turning circle between kerbs (m) 11.1 Wheels (inches) 17 (Life 6 Zen) 18 (Intens) Tyres 215/60 R17 (Life 6 Zen) 215/55 R18 (Intens) BRAKING 280 x 24 280 x 24 Front braking system (diameter x thickness) 280 x 24 288 x 39.5 Front suspension MacPherson strut Rear suspension Torsion beam axle PERFORMANCE FUEL CAPACITY 202 0-100 km/h (seconds) 8.6 FUEL CAPACITY Euro 6 Combined cycle (L/100km) 6.6 Combined cycle (L/100km) 6.6 6.6 Contined cycle (L/100km) 6.6 6.6	Fuel type (minimum)	95 RON
Type Dual-clutch automatic transmission Driven wheels 6,74 Speeds at 1000 rpm in 1¹ gear 11.35 2²² gear 18.45 3² gear 27.18 4² gear 35.14 5² gear 44.01 6² gear 54.93 7² gear 54.93 STEERING WHEELS Turning circle between kerbs (m) 11.1 Wheels (inches) 17 (Life 6 Zen) 18 (Intens) Jyres 215/50 R17 (Life 6 Zen) 215/55 R18 (Intens) BRAKING 1 2 Front braking system (diameter x thickness) 280 x 24 2 Kear braking system (diameter x thickness) 280 x 24 2 Front suspension MacPherson strut 4 Rear suspension Torsion beam axte 4 PERFORMANCE 8.6 4 Max speed (km/h) 202 2 0-100 km/h (seconds) 8.6 4 FUEL CAPACITY Euro 6 6 6 Euro 6 6	Fuel injection type	Petrol
Type Dual-clutch automatic transmission Driven wheels 6,74 Speeds at 1000 rpm in 1¹ gear 11.35 2²² gear 18.45 3² gear 27.18 4² gear 35.14 5² gear 44.01 6² gear 54.93 7² gear 54.93 STEERING WHEELS Turning circle between kerbs (m) 11.1 Wheels (inches) 17 (Life 6 Zen) 18 (Intens) Jyres 215/50 R17 (Life 6 Zen) 215/55 R18 (Intens) BRAKING 1 2 Front braking system (diameter x thickness) 280 x 24 2 Kear braking system (diameter x thickness) 280 x 24 2 Front suspension MacPherson strut 4 Rear suspension Torsion beam axte 4 PERFORMANCE 8.6 4 Max speed (km/h) 202 2 0-100 km/h (seconds) 8.6 4 FUEL CAPACITY Euro 6 6 6 Euro 6 6	TRANSMISSION	
Speeds at 1000 rpm in 1st gear		Dual-clutch automatic transmission
2nd gear 18.45 31 gear 27.18 35.14 31 gear 34.01 31 gear 34.01 31 gear 34.01 31 gear 34.93	Driven wheels	6.74
3º gear 27.18 4º gear 35.14 5º gear 44.01 5º gear 44.01 5º gear 54.93 7º gear 54.93 54.93 54.93 57 gear 54.93	Speeds at 1000 rpm in 1st gear	11.35
A	2 nd gear	18.45
Sim gear S44.01 6m gear S4.93 7m gear S4.93 STEERING 6 WHEELS Turning circle between kerbs (m) 11.1 Wheels (inches) 17 (Life 6 Zen) 18 (Intens) Fives 215/60 R17 (Life 6 Zen) 215/55 R18 (Intens) SPAKING Front braking system (diameter x thickness) 280 x 24 Rear braking system (diameter x thickness) 228 x 39.5 Front suspension MacPherson strut Rear suspension MacPherson strut Rear suspension Torsion beam axle PERFORMANCE Max. speed (km/h) 202 O-100 km/h (seconds) 8.6 FUEL CAPACITY Emission standards Euro 6 Combined cycle (L/100km) 6.6 Complement of the combined combined combined cycle (L/100km) Extra urban cycle (L/100km) 149 Extra urban cycle (L/100km) 5	3 rd gear	27.18
6th gear 54,93 7th gear 54,93 STEERING S WHEELS Turning circle between kerbs (m) 11.1 Wheels (inches) 17 (Life 6 Zen) 18 (Intens) Tyres 215/60 R17 (Life 6 Zen) 215/55 R18 (Intens) BRAKING Front braking system (diameter x thickness) 280 x 24 Rear braking system (diameter x thickness) 228 x 39.5 Front suspension MacPherson strut Rear suspension MacPherson strut PERFORMANCE 202 Max. speed (km/h) 202 0-100 km/h (seconds) 8.6 FUEL CAPACITY Emission standards Euro 6 Combined cycle (L/100km) 6.6 CO ₃ emissions (g/km) 149 Extra urban cycle (L/100km) 5	4 th gear	35.14
Tring gard 54.93 STEERING & WHEELS Turning circle between kerbs (m) 11.1 Wheels (inches) 17 (Life 6 Zen) 18 (Intens) Tyres 215/60 R17 (Life 6 Zen) 215/55 R18 (Intens) BRAKING Front braking system (diameter x thickness) 280 x 24 Rear braking system (diameter x thickness) 228 x 39.5 Front suspension MacPherson strut Rear suspension Torsion beam axle PERFORMANCE Max. speed (km/h) 202 0-100 km/h (seconds) 8.6 FUEL CAPACITY Emission standards Euro 6 Combined cycle (L/100km) 6.6 CO ₂ , emissions (g/km) 6.6 CO ₂ , emissions (g/km) 149 Extra urban cycle (L/100km) 5	5 th gear	
STEERING & WHEELS Turning circle between kerbs (m) 11.1 Wheels (inches) 17 (Life & Zen) 18 (Intens) Tyres 215/60 R17 (Life & Zen) 215/55 R18 (Intens) BRAKING Front braking system (diameter x thickness) 280 x 24 Rear braking system (diameter x thickness) 228 x 39.5 Front suspension MacPherson strut Rear suspension Torsion beam axle PERFORMANCE Max. speed (km/h) 202 0-100 km/h (seconds) 8.6 FUEL CAPACITY Emission standards Euro 6 Combined cycle (L/100km) 6.6 C0, emissions (g/km) 149 Extra urban cycle (L/100km) 5	6 th gear	
Turning circle between kerbs (m) 11.1 Wheels (inches) 17 (Life 6 Zen) 18 (Intens) Tyres 215/60 R17 (Life 6 Zen) 215/55 R18 (Intens) BRAKING Front braking system (diameter x thickness) 280 x 24 Rear braking system (diameter x thickness) 228 x 39.5 Front suspension MacPherson strut Rear suspension Torsion beam axle PERFORMANCE 202 0-100 km/h (seconds) 8.6 FUEL CAPACITY Euro 6 Emission standards Euro 6 Conhiered cycle (L/100km) 6.6 CO ₂ , emissions (g/km) 149 Extra urban cycle (L/100km) 5	7 th gear	54.93
Turning circle between kerbs (m) 11.1 Wheels (inches) 17 (Life 6 Zen) 18 (Intens) Tyres 215/60 R17 (Life 6 Zen) 215/55 R18 (Intens) BRAKING Front braking system (diameter x thickness) 280 x 24 Rear braking system (diameter x thickness) 228 x 39.5 Front suspension MacPherson strut Rear suspension Torsion beam axle PERFORMANCE 202 0-100 km/h (seconds) 8.6 FUEL CAPACITY Euro 6 Emission standards Euro 6 Conhiered cycle (L/100km) 6.6 CO ₂ , emissions (g/km) 149 Extra urban cycle (L/100km) 5	STEERING & WHEELS	
Tyres 215/60 R17 (Life 6 Zen) 215/55 R18 (Intens) BRAKING Front braking system (diameter x thickness) 280 x 24 Rear braking system (diameter x thickness) 228 x 39.5 Front suspension MacPherson strut Rear suspension Torsion beam axle PERFORMANCE Max. speed (km/h) 202 0-100 km/h (seconds) 8.6 FUEL CAPACITY Emission standards Euro 6 Combined cycle (L/100km) 6.6 CO ₂ emissions (g/km) 149 Extra urban cycle (L/100km) 5		11.1
BRAKING Front braking system (diameter x thickness) Rear braking system (diameter x thickness) Rear braking system (diameter x thickness) 228 x 39.5 Front suspension MacPherson strut Rear suspension MacPherson strut Torsion beam axle PERFORMANCE Max. speed (km/h) 202 0-100 km/h (seconds) 8.6 FUEL CAPACITY Emission standards Euro 6 Combined cycle (L/100km) 6.6 CO, emissions (g/km) 149 Extra urban cycle (L/100km) 5	Wheels (inches)	17 (Life & Zen) 18 (Intens)
Front braking system (diameter x thickness) Rear braking system (diameter x thickness) Front suspension Rear suspension MacPherson strut Torsion beam axle PEFFORMANCE Max. speed (km/h) 202 0-100 km/h (seconds) FUEL CAPACITY Emission standards Combined cycle (L/100km) Euro 6 CO ₂ emissions (g/km) Extra urban cycle (L/100km) 5	Tyres	215/60 R17 (Life & Zen) 215/55 R18 (Intens)
Front braking system (diameter x thickness) Rear braking system (diameter x thickness) Front suspension Rear suspension MacPherson strut Torsion beam axle PEFFORMANCE Max. speed (km/h) 202 0-100 km/h (seconds) FUEL CAPACITY Emission standards Combined cycle (L/100km) Euro 6 CO ₂ emissions (g/km) Extra urban cycle (L/100km) 5	BRAKING	
Front suspension MacPherson strut Rear suspension Torsion beam axle PERFORMANCE Max. speed (km/h) 202 0-100 km/h (seconds) 8.6 FUEL CAPACITY Emission standards Euro 6 Combined cycle (L/100km) 6.6 CO ₂ emissions (g/km) 149 Extra urban cycle (L/100km) 5	Front braking system (diameter x thickness)	280 x 24
Rear suspension PERFORMANCE Max. speed (km/h) 0-100 km/h (seconds) PUEL CAPACITY Emission standards Combined cycle (L/100km) Compined cycle (L/100km) Euro 6 Coog emissions (g/km) Extra urban cycle (L/100km) Extra urban cycle (L/100km) 5		228 x 39.5
PERFORMANCE Max. speed (km/h) 202 0-100 km/h (seconds) 8.6 FUEL CAPACITY Emission standards Euro 6 Combined cycle (L/100km) 6.6 C0₂ emissions (g/km) 149 Extra urban cycle (L/100km) 5	Front suspension	MacPherson strut
Max. speed (km/h) 202 0-100 km/h (seconds) 8.6 FUEL CAPACITY Emission standards Euro 6 Combined cycle (L/100km) 6.6 CO ₂ emissions (g/km) 149 Extra urban cycle (L/100km) 5	Rear suspension	Torsion beam axle
0-100 km/h (seconds) 8.6 FUEL CAPACITY Emission standards Euro 6 Combined cycle (L/100km) 6.6 CO ₂ emissions (g/km) 149 Extra urban cycle (L/100km) 5	PERFORMANCE	
FUEL CAPACITY Emission standards Euro 6 Combined cycle (L/100km) 6.6 CO ₂ emissions (g/km) 149 Extra urban cycle (L/100km) 5	Max. speed (km/h)	202
Emission standardsEuro 6Combined cycle (L/100km)6.6CO₂ emissions (g/km)149Extra urban cycle (L/100km)5		8.6
Emission standardsEuro 6Combined cycle (L/100km)6.6CO₂ emissions (g/km)149Extra urban cycle (L/100km)5	FUEL CAPACITY	
CO ₂ emissions (g/km) 149 Extra urban cycle (L/100km) 5		Euro 6
CO ₂ emissions (g/km) 149 Extra urban cycle (L/100km) 5	Combined cycle (L/100km)	6.6
Extra urban cycle (L/100km) 5		149
		5
	Urban cycle (L/100km)	9

CARLAB **Accessories**











- 1. Easy Flex boot protection. Anti-slip and waterresistant, it folds and unfolds easily and adapts to the position of the rear seats. Once unfolded, it covers the entire loading area and protects the boot sill.
- 2. QuickFix roofbars. Low profile, neat finish, easy to install. These roof bars are the perfect addition to your All-new CAPTUR when extra storage space is needed.
- 3. CAPTUR door sills. Personalise and protect your car door sills in style. Available with CAPTUR marking, in the classic or backlit version.
- car boot liners are tailored to fit your boot. With a deep textured surface designed to contains spills, mud, snow, dirt and more, your boot will stay clean no matter what you use it for.
- textile and premium finishes, they are synonymous with durable refinement built to last.

Quality

"From creation in our design studios through to production and finally distribution via our network, striving for quality is what quides us".

Laurens van den Acker - Senior Vice President of Renault Corporate Design

Renault CAPTUR, the benchmark reinvented

A pioneer in the urban SUV market, All-new CAPTUR reinvents itself by building on the DNA that made it such a success in Europe. It transforms to emphasise the modern lines of an SUV that is both athletic and dynamic. Paired with cutting edge engine technology, All-new CAPTUR is the perfect combination of sophistication and performance. It is as versatile as it is spacious thanks to its interior revolution where every section has been carefully considered.



Transformed exterior design

Its reinvented design, with 100% LED lighting and Renault's C-shaped lighting signature at the front and rear as well as its decorative chrome inserts contribute to the improvement of its quality and assertiveness.



An interior revolution for a high-quality passenger compartment

Equipped with the latest technologies and among the largest screens in the category, the "smart cockpit" sports a resolutely modern design for a more immersive driving experience. The dimensions in the passenger compartment have been designed with quality and comfort in mind. Premium materials, soft coating* for the dashboard, door panels and the outline of the centre console paired with new seat architecture make All-new CAPTUR a luxurious urban SUV.



The best in engine technology

All-new CAPTUR's 1.3L TCe petrol engine makes every driving experience an exciting one. Delivering a class-leading 113kW of power and 270Nm of torque, this engine will ignite your everyday commute. Its 7-speed dual clutch transmission allows smooth, seamless gear changes and the steering wheel-mounted paddle shifters let you take control if you are in the mood for a sportier drive. With the MULTI-SENSE system on the Intens version you can select Sport mode, changing powertrain response and steering flexibility as well as ambient lighting to make for an even more thrilling drive.

* Intens only

Renault at your side

When you choose a Renault, you enjoy years of worry-free motoring, backed by a trusted and reliable brand.



Comprehensive Warranty

Renault has been building motor vehicles for more than 100 years. This wealth of experience is reflected in the design, performance and quality of every vehicle we sell. We're so confident that your new Renault will provide you with many years of reliable and enjoyable driving that we're backing our quality promise with a comprehensive 5 years unlimited kilometre warranty on all our passenger vehicles.

24/7 Roadside Assistance

As a new Renault owner, you are backed by Renault's 24/7 Roadside Assistance for up to 5 years when you service your vehicle with Renault, regardless of how many kilometres you travel. Available 365 days a year, all across Australia.

Capped Price Servicing

You'll enjoy the benefits of lower maintenance costs for your first 5 years or 150,000 km (whichever occurs first) behind the wheel of your new Renault. The CPS program covers the cost of all genuine parts, lubricants and labour required for standard scheduled maintenance services. Renault vehicles only require servicing once per calendar year or every 30,000 km (whichever occurs first) – not every six months like some manufacturers.

Genuine Renault Parts

Parts, lubricants and accessories are of the highest quality and are specifically designed for Renault vehicles. They are purpose-built, guaranteeing fit, function and performance. They are also covered by our 1 year unlimited kilometre warranty.

