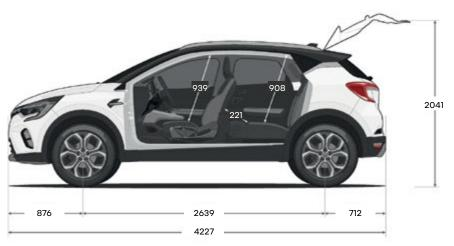
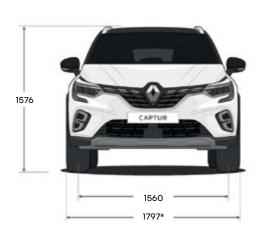
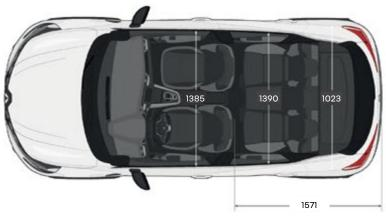


- 01. dimensions
- 02. engine
- 03. equipment and options

01. dimensions









* Door mirrors folded in

boot volume - VDA standard (in L)

boot volume, bench seat in rear position	422	
boot volume, bench seat in forward position	536	
boot volume, bench seat folded down	1,275	

02. engine

engine & transmission Type Capacity (cc) Number of cylinders/valves Maximum power (kW @ rpm) Maximum torque (Nm @ rpm) Fuel type (minimum) Fuel injection type Transmission type Driven wheels Speeds at 1000 rpm in 1st gear	Dua	1.3 TCe 155 1332 4/16 113 @ 5500 270 @ 1800 95 RON Petrol direct injection al-clutch automatic transmis FWD 6.74 11.35 18.45 27.18	ssion	
Capacity (cc) Number of cylinders/valves Maximum power (kW @ rpm) Maximum torque (Nm @ rpm) Fuel type (minimum) Fuel injection type Transmission type Driven wheels Speeds at 1000 rpm in 1st gear	Dua	1332 4/16 113 @ 5500 270 @ 1800 95 RON Petrol direct injection al-clutch automatic transmis FWD 6.74 11.35 18.45	ssion	
Number of cylinders/valves Maximum power (kW @ rpm) Maximum torque (Nm @ rpm) Fuel type (minimum) Fuel injection type Transmission type Driven wheels Speeds at 1000 rpm in 1st gear	Dua	4/16 113 @ 5500 270 @ 1800 95 RON Petrol direct injection al-clutch automatic transmis FWD 6.74 11.35 18.45	ssion	
Maximum power (kW @ rpm) Maximum torque (Nm @ rpm) Fuel type (minimum) Fuel injection type Transmission type Driven wheels Speeds at 1000 rpm in 1st gear	Dua	113 @ 5500 270 @ 1800 95 RON Petrol direct injection al-clutch automatic transmis FWD 6.74 11.35 18.45	ssion	
Maximum torque (Nm @ rpm) Fuel type (minimum) Fuel injection type Transmission type Driven wheels Speeds at 1000 rpm in 1st gear	Dua	270 @ 1800 95 RON Petrol direct injection al-clutch automatic transmis FWD 6.74 11.35 18.45	ssion	
Fuel type (minimum) Fuel injection type Transmission type Driven wheels Speeds at 1000 rpm in 1st gear	Dua	95 RON Petrol direct injection al-clutch automatic transmis FWD 6.74 11.35 18.45	ssion	
Fuel injection type Transmission type Driven wheels Speeds at 1000 rpm in 1st gear	Dua	Petrol direct injection al-clutch automatic transmis FWD 6.74 11.35 18.45	ssion	
Transmission type Driven wheels Speeds at 1000 rpm in 1st gear	Dua	al-clutch automatic transmis FWD 6.74 11.35 18.45	ssion	
Driven wheels Speeds at 1000 rpm in 1st gear	Dua	FWD 6.74 11.35 18.45	ssion	
Speeds at 1000 rpm in 1st gear		6.74 11.35 18.45		
		11.35 18.45		
		18.45		
2nd gear				
3rd gear		27.18		
4th gear				
5th gear		35.14		
6th gear	44.01			
7th gear	54.93			
braking, suspension & steering				
Front braking system (diameter x thickness)	280×24			
Rear braking system (diameter x thickness)	228 × 39.5			
Front suspension	MacPherson strut			
Rear suspension	Torsion beam axle			
Turning circle between kerbs (m)	11.1			
performance				
Max. speed (km/h)	202			
0-100 km/h (seconds)	8.6			
fuel consumption^				
Emission standards		Еиго 6		
Combined cycle (L/100km)	6.6			
CO2 emissions (g/km)	149			
Extra urban cycle (L/100km)	5.4			
Urban cycle (L/100km)	8.8			
Fuel tank (L)	48			
weights (kg)^^				
Kerb weight (unladen)	1249			
Payload	581			
Maximum towing weight, braked		1200		
Maximum towing weight, unbraked		660		
Maximum towing weight, download		75		

[^] Vehicle tested in accordance with ADR 81/02 based on combined cycle (city/highway). Actual fuel consumption and CO² emissions depend on factors such as traffic conditions, vehicle condition and how you drive. ^^ The weights indicated for towing capacities and downball weights are for a basic vehicle without options. These may vary depending on your vehicle's equipment, accessories, passengers & any cargo on board. Please consult your Renault Dealership or the vehicle's owner handbook to confirm your towing requirements to ensure compliance with approved towing limits.

03. equipment and options

	Life	Zen	Intens
passive safety			
Driver & front passenger airbags	•	•	•
Driver & front passenger chest side airbag		•	•
Front & rear curtain airbags		•	•
Height adjustable front seatbelts with pretensioners & load limiter	•	•	•
Seat belt warning light & tone for driver & all passengers		•	
Height adjustable front headrests with anti-whiplash function	ī	Ī	
3 Height adjustable rear headrests		•	
ISOFIX child seat anchorage points on rear outermost seats	•	-	
3 Child seat anchorage points for rear seats	<u> </u>	<u> </u>	<u> </u>
		<u> </u>	
Child safety lock on rear doors	<u> </u>	<u> </u>	<u> </u>
Rear window child-lock function (driver door control panel)	•	•	•
Engine immobiliser	•	•	-
active safety			
Electronic Stability Control (ESC)	•		•
Anti-lock Braking System (ABS)	•	•	•
Emergency Brake Assist (EBA)	•	•	•
Emergency warning lights activated under heavy braking	•	•	•
Renault Easy Drive: Active Emergency Braking System (AEBS) with pedestrian & cyclist detection Forward Collision Warning system (FCW) Safe distance warning Lane Departure Warning (LDW) Lane Keep Assist (LKA) Traffic Sian Recognition (TSR)			
Cruise control with speed limiter			
Adaptive cruise control with stop & go	-	•	•
Blind Spot warning (BSW)	*	•	
_ane centering			
Rear Cross Traffic Alert (RCTA)	*	•	
	•		<u> </u>
Rear view camera with moving guidance lines	<u> </u>	•	<u> </u>
860-Degree camera#	-	-	•
Front & rear parking sensors	•	•	
Side parking sensors	-	-	*
Hill Start Assist (HSA)	•	•	•
Tyre pressure monitor	•	•	•
exterior lighting			
LED Pure Vision headlights	•	•	•
.ED Front daytime running lights	•	•	-
O-Shaped LED front daytime running lights	-	-	
LED rear lights		•	-
ED rear lights with 3D animation	-	-	
Rear fog light			
	-	<u>-</u>	
.ED mirror indicator lights	<u> </u>	<u> </u>	•
connectivity & multimedia			
AM/FM/DAB Radio	•	•	
Arkamys Classic Sound system with 6 speakers	•	•	-
Arkamys Auditorium Sound system with 6 speakers	-	-	•
Bluetooth® phone pairing with audio streaming^	•	•	•
Nireless Apple CarPlay® & Android Auto® smartphone replication^	•	•	•
2 x Front USB charging ports & 1x AUX port		•	•
2 x Rear USB charging ports	-	-	•
2x 12 Volt sockets		•	
Wireless smartphone charger^#			-
·		<u> </u>	•
" Landscape multimedia touchscreen	•	•	-
2.3" Portrait multimedia touchscreen	-	-	■
nstrument display with colour 4.2" screen	•	•	-
nstrument display with colour 7" screen	-	-	
nstrument display with colour 10.25" screen	-	-	0
Satellite navigation	-	-	
convenience			
Remote central locking	•	•	•
Auto-door lock when driving	•	•	•
2 x Foldable keys	•	-	-
Hands-free key card	*	•	
Engine start button	*		<u> </u>
-ingrio scare bottori		•	

04. equipment and options

	Life	Zen	Intens
Automatic 'walk away' door locking	*	•	•
Automatic dusk-sensing headlights	•	•	•
Automatic high/low beam	-	-	*
Automatic windscreen wipers with rain sensor	-	•	•
Electric parking brake		•	-
Electric parking brake with auto-hold function	-	-	•
Easy Park Assist (EPA) hands-free parking system	-	-	*
ECO Mode	•	•	•
Day & night rear view mirror	•	•	-
Automatic dimming rear view mirror	-	-	•
Frameless automatic dimming rear view mirror	-	-	*
Electrically adjustable demisting door mirrors	•	•	•
Split folding rear seats 60:40			
Sliding rear bench seat	•	•	•
Automatic folding door mirrors#		•	
Electric front & rear windows with anti-pinch function & driver & front passenger one-touch		-	_
control	•	•	•
Cabin lighting	•	•	-
LED Cabin lighting	-	-	•
Boot lighting	•		
Driver & front passenger sun visor with mirror	•	•	
Driver & front passenger sun visor with illuminated mirror	-	-	-
Flying centre console with E-shifter	-	-	•
2 front cup holders		•	
Front & rear door storage compartments	•	•	•
Front seat back storage nets			
Split-level boot floor	•	-	<u>-</u>
	-	•	<u> </u>
Temporary space-saver spare wheel	<u> </u>	•	<u> </u>
comfort			
Adjustable driver & front passenger seats	•	•	•
Electrically adjustable driver's seat with manual lumbar adjustment, manually adjustable front passenger seat	-	-	•
Heated front seats	-	-	
Dark grey fabric upholstery	•	•	-
Black leather upholstery	-	-	
Sliding armrest with closed storage & 2 rear air vents	ī		
Height & reach adjustable steering wheel		•	•
Heated leather steering wheel		•	•
Air conditioning	•		
Climate control air conditioning	-	-	
-	<u> </u>	•	
Steering wheel-mounted paddle shifters	<u> </u>	•	
Multi-sense with 3 driving modes (MySense, Sport & ECO) & 8 interior ambient lighting options	-	-	•
Welcome sequence	•	•	
Goodbye sequence	-	•	•
Tinted windows	•	•	-
Privacy glass	-	-	•
interior styling			
Grey contrast stitching on seats	-	-	-
Bright chrome interior trim highlights	•	•	•
Perforated leather bolsters in front seats	-	-	•
exterior styling			
17" Two-tone alloy wheels	•	•	-
18" Two-tone alloy wheels	-	-	
· · · · · · · · · · · · · · · · · · ·	215/60 R17	215/60 R17	215/55 R18
Тугеѕ	•	0	0
Tyres One-tone paint		O	•
Tyres One-tone paint Two-tone paint Exterior chrome highlights on the air deflectors, front wing, lower door protection, rear bumper	• 0 -		
Tyres One-tone paint Two-tone paint Exterior chrome highlights on the air deflectors, front wing, lower door protection, rear bumper & window trim			
Tyres One-tone paint Two-tone paint Exterior chrome highlights on the air deflectors, front wing, lower door protection, rear bumper & window trim Front & rear skid plates - grey	-	-	
Tyres One-tone paint Two-tone paint Exterior chrome highlights on the air deflectors, front wing, lower door protection, rear bumper & window trim Front & rear skid plates - grey Body coloured door handles Black door mirrors	•	• •	•
Tyres One-tone paint Two-tone paint Exterior chrome highlights on the air deflectors, front wing, lower door protection, rear bumper & window trim Front & rear skid plates - grey Body coloured door handles	0 - -	• •	•

04. equipment and options

	Life	Zen	Intens
options & packs			
Metallic paint	0	0	0
One-tone paint	•	0	0
Two-tone paint	0	•	•
Instrument display with colour 10.25" screen	-	-	0
Peace of mind package - Blind Spot Warning (BSW) - Rear Cross Traffic Alert (RCTA) - Hands-free key card	0	-	-
Easy life package" - Easy Park Assist (EPA) hands-free parking - side parking sensors - automatic high/low beam - instrument display with colour 10.25" screen - frameless rear view mirror	-	-	0

^{• =} Standard; o= Option; * Pack only; - = Not available ^ compatibility may vary depending on phone. # availability of this feature has been impacted by the global semiconductor shortage, confirm final specification with your dealer when placing your order.



For more information, call 1800 009 008 or visit www.renault.com.au. Details are correct at the time of publication for MY23 vehicles and are subject to change. Vehicles depicted in this brochure are overseas models and are shown for illustration purposes only; Australian vehicles may differ in features, specifications, equipment, accessories and/or colour. RVDA Pty Ltd reserves the right to discontinue or change its models at its discretion and without prior notice, including features, specifications, equipment, accessories available and colour. The colours in the photographs may vary from actual colours. Please consult your Renault dealer for the latest information on models, features, specifications, prices, options and availability. Publication date - March 2024. RVDA Pty Ltd, 2A Hill Road, Lidcombe NSW 2141. REN1267











