MAZDA2



CONTENTS

- 03 Introduction
- 04 Interior Design
- 05 Exterior Design
- 06 Technology/Connectivity
- 07 Performance
- 08 Safety as Standard
- 09 Trims
- 10 Exterior Colours

- 11 G15 Pure
- 12 G15 Pure SP
- 13 G15 Evolve
- 14 G15 GT
- 15 Specifications
- 24 Mazda Care
- 25 Contact





FEEL THE FREEDOM OF MAZDA2

Welcome to style that leaves an impression combined with impressive performance.

With the latest in safety and technology,
Mazda2 offers you the freedom of a compact drive without compromise.

It's ready to effortlessly go whenever you like, to wherever you need to be.









STYLE THAT SETS YOU APART

Taking a 'less is more' approach to exterior design, Mazda2 conveys a strong sense of quality and elegance that's well above its peers. The distinctive front grille adds presence and a feeling of width, while the wheel design and colours create a sense of poise and capability from front to back.





CONNECTIVITY THAT DOESN'T COMPROMISE

Every piece of technology within Mazda2 has been engineered around effortless convenience. Access your world with Apple CarPlay®§ and Android™ Auto§ standard across the range. Choose your settings via MZD Connect's intuitive commander dial. While at night, the rearview mirror in G15 Evolve and G15 GT automatically adjusts and dims itself if it detects a high beam.

§ Please check the compatibility of your device (particularly your mobile phone) with the specific Mazda vehicle you intend to purchase as not all devices operate correctly. Visit www. mazda.com.au/Bluetooth or consult your Mazda Dealer for further information.




PERFORMANCE THAT TAKES CHARGE

With the spirited Skyactiv-G 1.5L engine, Mazda2 delivers an exciting drive every time. You'll love the fuel economy as well as the strong torque and fast engine response that really helps you take charge. All while reducing harmful substances in exhaust emissions.

SAFETY WITH SMARTS

Mazda2 is equipped with the latest enhancements to our safety technologies to ensure even greater peace of mind. Lane keep Assist (LAS) alerts the driver if they are deviating from their lane and provides gentle steering assistance to help them get on track. Smart City Brake Support (SCBS) and Blind Spot Monitoring (BSM) are standard across the range, and Traffic Sign Recognition (TSR) is standard on G15 Evolve and above, meaning you can enjoy a drive that's full of confidence.















Brown/black cloth (G15 Pure)



Black cloth with red trim (G15 Pure SP)



Navy blue/black cloth (G15 Evolve)



Blue grey leather# with grey
Grand Luxe®^ synthetic suede
(G15 GT)

SURROUND YOURSELF WITH QUALITY

To maintain the feeling of considered design throughout the cabin, luxurious materials from the seats adorn the door trims and centre dashboard. Beautiful to touch and to admire, these trims create a stylish, fresh ambience that speaks to Mazda2's modern styling.

[#] Leather interior includes some Maztex material on selected high-impact surfaces.

[^] Grand Luxe® is a registered trademark of Seiren Co., Ltd.











Snowflake White Pearl Mica


Sonic Silver Metallic

Platinum Quartz Metallic


Soul Red Crystal Metallic[^]

INTRODUCING NEW PLATINUM QUARTZ METALLIC


Inspired by the rich mineral tones found in quartz and its ability to catch the light, Platinum Quartz Metallic will catch the eye of passers-by. Stylish and distinct, light dances across it to accent the stunning lines of bodywork from all angles.



Machine Grey Metallic^



Jet Black Mica



Polymetal Grey Metallic[^]



Deep Crystal Blue Mica†





MAZDA2 G15 PURE - HATCH & SEDAN

- >> 15-inch alloy wheels
- » Headlamps (LED)
- Power mirrors (body coloured, electric folding)
- » Seat trim: Brown / black cloth
- » Front seats with: height adjustment (driver) and seat back pocket (passenger)
- » Rear seats with: 60/40 split fold backrest
- » Air-conditioning
- » Cruise control
- » Leather-wrapped: gear shift knob, handbrake handle and steering wheel
- » Power windows
- » Tilt and telescopic adjustable steering wheel
- > Trip computer

- >> Vanity mirrors (front)
- » Wipers (front) 2-speed with variable intermittent function
- >> 7-inch full colour touch screen display (MZD Connect)
- » Apple Carplay® and Android® Auto§
- Audio system with: AM/FM tuner, DAB+ digital radio and 6 speakers
- Bluetooth® hands-free phone and audio capability§
- Multi-function commander control
- Steering wheel-mounted audio controls
- » USB-audio input port (iPod compatible)§
- » Advanced keyless push-button engine start

- » Airbags SRS: front (driver and passenger), side (front) and curtain (front and rear)
- » Anti-lock Braking System (ABS)[†]
- » Blind Spot Monitoring (BSM)[†]
- » Dynamic Stability Control (DSC)†
- » Emergency Stop Signal (ESS)
- G-Vectoring Control Plus (GVC-Plus)
- Hill Launch Assist (HLA)
- Lane Departure Warning (LDW)[†]
- Lane keep Assist System (LAS)[†]
- » Parking sensors (rear)[†]
- » Rear Cross Traffic Alert (RCTA)[†]
- Reverse camera[†]
- Smart City Brake Support-Forward (SCBS-F) with pedestrian detection[†]
- Smart City Brake Support-Reverse (SCBS-R)[†]

POWERTRAIN

- 1.5 litre in-line 4 cylinder16 valve DOHC S-VT petrol(Skyactiv-G) with i-stop
- Compression ratio: 13.0:1
- » Drivetrain: FWD

- Maximum power:82kW @ 6,000rpm
- Maximum torque: 144Nm @ 4,000rpm

- Fuel consumption (combined):
 5.4 l/100km* (man) or
 5.3 l/100km* (auto)
- Transmission: 6-speed manual (Skyactiv-MT, hatch only) or 6-speed auto (Skyactiv-Drive)

§ Please check the compatibility of your Bluetooth® device (particularly your mobile phone) with the specific Mazda vehicle you intend to purchase as not all devices operate correctly. Visit www.mazda.com.au/Bluetooth or consult your Mazda Dealer for further information. † i-Activsense, other safety technologies and driver-assistance features do not replace the driver's judgement, and should not be used in place of skilled and safe driving practices. It is the driver's sole responsibility to monitor vehicle surroundings and conditions and comply with all applicable laws at all times. *Combined fuel consumption figures are based on ADR 81/02 test results. They are useful in comparing the fuel consumption of different vehicles. They may not be the fuel consumption achieved in practice. This will depend on traffic, road conditions and how the vehicle is driven.





MAZDA2 G15 PURE SP HATCH - FEATURES ADDITIONAL TO G15 PURE:

- Black 16-inch alloy wheels
- Solution Services
 Solution Services<
- » Gloss black grille
- Seat trim: Black cloth with red trim

POWERTRAIN

- 1.5 litre in-line 4 cylinder16 valve DOHC S-VT petrol(Skyactiv-G) with i-stop
- Compression ratio: 13.0:1
- Drivetrain: FWD

- Maximum power:82kW @ 6,000rpm
- Maximum torque: 144Nm @ 4,000rpm

- Fuel consumption (combined):5.3 I/100km* (auto)
- » Transmission: 6-speed auto (Skyactiv-Drive)



ROLL IN STYLE

The unique black 16-inch alloy wheels give your Mazda2 SP a sporty and unmistakeable street presence.



SEE IN THE DARK

Extra touches like the black exterior mirrors means your Mazda2 SP is as individual as you are.



TRIM AND TERRIFIC

The black cloth seats with red trim make a bold statement in a cabin that's already full of elegant design.





MAZDA2 G15 EVOLVE HATCH - FEATURES ADDITIONAL TO G15 PURE:

- >> 16-inch alloy wheels
- » Daytime running lamps (LED)
- Headlamps auto on/off function
- » Power mirrors (body coloured, auto folding)
- Shark fin antenna
- » Exhaust extension (chrome)
- » Seat trim: Navy blue/black cloth
- Active Driving Display
- Air-conditioning (climate control)

- Satellite navigation
- » Traffic Sign Recognition (TSR)[†]
- Wipers (front) 2-speed with rain-sensing function

POWERTRAIN

- 1.5 litre in-line 4 cylinder16 valve DOHC S-VT petrol(Skyactiv-G) with i-stop
- Compression ratio: 13.0:1
- » Drivetrain: FWD

- Maximum power: 82kW @ 6,000rpm
- Maximum torque: 144Nm @ 4,000rpm

- Fuel consumption (combined): 5.3 l/100km* (auto)
- » Transmission: 6-speed auto (Skyactiv-Drive)



ON DISPLAY

The full-colour Active Driving Display presents only the most relevant information in the simplest fashion for you to see.



DIM THE LIGHTS

The auto-dimming rearview mirror detects the headlights of vehicles behind you, and if they're stronger than a preset level, automatically changes reflectivity to reduce glare.



BOLD ALLOY DESIGN

These stylish alloy wheels will give your Mazda2 a striking street presence.

[†] i-Activsense, other safety technologies and driver-assistance features do not replace the driver's judgement, and should not be used in place of skilled and safe driving practices. It is the driver's sole responsibility to monitor vehicle surroundings and conditions and comply with all applicable laws at all times. *Combined fuel consumption figures are based on ADR 81/02 test results. They are useful in comparing the fuel consumption of different vehicles. They may not be the fuel consumption achieved in practice. This will depend on traffic, road conditions and how the vehicle is driven.





MAZDA2 G15 GT - HATCH AND SEDAN

HATCH – ADDITIONAL TO G15 EVOLVE

- » Blue grey leather* with grey Grand Luxe* synthetic suede
- 360° View Monitor†
- » Advanced keyless entry
- Mazda Radar Cruise Control (MRCC)[†]
- Parking sensors (front)

SEDAN – ADDITIONAL TO G15 PURE

- » 16-inch alloy wheels
- » Daytime running lamps (LED)
- » Headlamps auto on/off function
- Power mirrors (body coloured, auto folding)
- Exhaust extension (chrome)
- Blue grey leather# with grey Grand Luxe®^ synthetic suede

- Active Driving Display[†]
- » Air-conditioning (climate control)
- Satellite navigation
- Wipers (front) 2-speed with rain-sensing function
- 360° View Monitor†
- » Parking sensors (front)[†]
- » Advanced keyless entry
- » Mazda Radar Cruise Control (MRCC)[†]

POWERTRAIN – SEE G15 EVOLVE




KEEP A SAFE DISTANCE

Mazda Radar Cruise Control (MRCC) automatically maintains a safe distance from the car ahead.



SEE IT ALL

Four separate cameras give you a complete 360° view, helping you detect objects nearby, minimise blind spots and avoid potential danger.



GO KEYLESS

Smart keyless entry means as long as you're carrying the key, you enter just by pressing a button on either front door.

Leather interior includes some Maztex material on selected high-impact surfaces. ^ Grand Luxe® is a registered trademark of Seiren Co., Ltd. † i-Activsense, other safety technologies and driver-assistance features do not replace the driver's judgement, and should not be used in place of skilled and safe driving practices. It is the driver's sole responsibility to monitor vehicle surroundings and comply with all applicable laws at all times. *Combined fuel consumption of different vehicles. They may not be the fuel consumption achieved in practice. This will depend on traffic, road conditions and how the vehicle is driven.

Powertrain		1.5L I4 Petrol		
Bore and stroke (mm)		74.5 x 85.8		
Compression ratio		13.0:1		
Drivetrain		FWD		
Emissions standard		Euro stage V		
Engine capacity (cc)		1,496		
Engine type		1.5 litre in-line 4 cylinder 16 valve DOHC S-VT petrol (Skyactiv-G) with i-stop		
Fuel consumption (I/100km)*:	Combined (manual / auto)	5.4 / 5.3		
	Extra urban (manual / auto)	4.7 / 4.6		
	Urban (manual / auto)	6.7 / 6.5		
CO_2 emissions $(g/km)^*$:	Combined (manual / auto)	125 / 123		
Fuel system		Electronic direct injection		
Fuel tank capacity (litres)		44		
Gear ratio - Manual/Auto:	1st	3.583 / 3.529		
	2nd	1.904 / 2.025		
	3rd	1.290 / 1.348		
	4th	1.028 / 1.000		
	5th	0.837 / 0.742		
	6th	0.680 / 0.594		
	Reverse	3.416 / 2.994		
	Final drive	4.105 / 4.319		
Maximum power (kW @ rpm)		82 @ 6,000		
Maximum torque (Nm @ rpm)		144 @ 4,000		
Recommended fuel		Unleaded (91RON or higher) or E10		
Throttle control		Electronic (drive-by-wire)		
Transmission:	Manual	6-speed Skyactiv-MT		
	Auto	6-speed Skyactiv-Drive		

^{*} Combined fuel consumption figures are based on ADR 81/02 test results. They are useful in comparing the fuel consumption of different vehicles. They may not be the fuel consumption achieved in practice. This will depend on traffic, road conditions and how the vehicle is driven.

Model Availability		G15 Pure	G15 Pure SP	G15 Evolve	G15 GT
Hatch	1.5L I4 Petrol / 6-speed Manual		_	_	_
	1.5L I4 Petrol / 6-speed Auto				
Sedan	1.5L I4 Petrol / 6-speed Auto		_	_	

Weights and Capacities

Hatch		G15 Pure	G15 Pure SP	G15 Evolve	G15 GT
Cargo room volume VDA (litres)				- 250	
Kerb weight (kg):	Manual	1,046	_	_	—
	Auto			1,070	
Towing capacity [¶] (kg):	Braked			- 900	
rowing capacity (Ng)	Unbraked			- 500	
Tow-ball download maximum (k	ag)			50	

Sedan		G15 Pure	G15 GT
Cargo room volume VDA (litres)			440
Kerb weight (kg):	Auto		,090
Towing capacity (kg):	Braked		N/A
	Unbraked		N/A
Tow-ball download maximum (kg)			N/A

 $[\]bullet =$ Standard, - =Not available.

[¶] When fitted with a Mazda Genuine Towing kit. Subject to State and Territory regulations.

Dimensions

Hatch		G15 Pure SP G		G15 Evolve	G15 GT	
Ground clearance laden (mm)						
Ground clearance unladen (mm)				152		
Overall length (mm)	Excluding mirrors			- 4,065		
	Mirrors folded			- 1,695		
	Mirrors open			- 1,772		
Overall width (mm)				- 1,983		
Overall height (excluding antenna)	(mm)			- 1,495		
Track (mm):	Front			- 1,495		
	Rear			- 1,485		
Wheelbase (mm)				- 2,570		

Sedan		G15 Pure	G15 GT
Ground clearance laden (mm)			140
Ground clearance unladen (mm)			150
Overall length (mm)			4,340
Overall width (mm)	Excluding mirrors		1,695
	Mirrors folded		1,772
	Mirrors open		1,983
Overall height (mm)			1,470
Track (mm):	Front		1,495
	Rear		1,485
Wheelbase (mm)			2,570

Chassis and Powertrain Technologies	G15 Pure	G15 Pure SP	G15 Evolve	G15 GT
Automatic transmission drive selection				
Automatic transmission kickdown switch				
Electric power assist steering				
Hill Launch Assist (HLA)				
i-stop				
Skyactiv-Body				
Skyactiv-Chassis				
Skyactiv-Vehicle Dynamics-G-Vectoring Control Plus (GVC-Plus)				

Chassis		G15 Pure G15 Pure SP G15 Evolve G15 GT		G15 GT				
Brake diameter (mm):	Front							
	Rear		200					
Brake type:	Front	Ventilated disc						
	Rear	Drum						
Steering type		Electric power assist steering						
Suspension:	Front		MacPherson strut					
	Rear	Torsion beam						
Turning circle kerb to kerb (m)		9.4	9.8	9.8	9.8			
Tyre size		185/65 R15	185/60 R16	185/60 R16	185/60 R16			
Tyre index		88T	86H	86H	86H			
Wheel size		15 x 5.5 J	16 x 5.5 J	16 x 5.5 J	16 x 5.5 J			
Wheel type		Alloy						
Tyre size (spare)		T125/70 D15						
Wheel size (spare)								
Wheel type (spare)			Tempo	rary (steel)				

 $[\]bullet$ = Standard.

Exterior		G15 Pure	G15 Pure SP	G15 Evolve	G15 GT
Daytime running lamps	LED	_	—		
Door handles	Body coloured				
Exhaust extension	Chrome	_			
Green-tinted windscreen, side and re	ear windows				
Headlamps	LED				
	With auto on/off function	_	_		
Exterior mirrors	Body coloured		_		
	Gloss black	_		_	_
	With power adjustment				
	With power folding function				
	With auto folding function	_	_		
Power windows					
Shark fin antenna		_	_	•*	•*
Window demister (rear)					
Wipers (front) 2-speed with rain-sen	sing function	_	_		
Wipers (front) 2-speed with variable	intermittent function			_	_
Wiper (rear) with intermittent function	on	•*	•*	•*	•*

 $[\]bullet$ = Standard, \bullet * = Standard (Hatch only), - = Not available.

Interior		G15 Pure	G15 Pure SP	G15 Evolve	G15 GT
Active Driving Display		_	_		
Air-conditioning	Manual			_	_
	Single zone climate control	_	_		
Ambient temperature display					
Critical function warning lights/chimes					
Cruise control					
Cupholders					
Door bottle holders (front)					
Glove box					
Instrument panel light dimmer					
Interior illumination:	Cargo room lamp				
	Entry system with delayed fade				
	Map reading spot lamps				
Interior release for fuel filler door					
Leather-wrapped:	Gear shift knob				
	Handbrake handle				
	Steering wheel				
Mazda Radar Cruise Control (MRCC)†		_	_	_	
One touch (up and down) power window	Driver				
Rear view mirror with auto dimming function		_	_		
Tachometer and electronic odometer/ tripmeter					
Tilt and telescopic adjustable steering wheel					
Trip computer					
Vanity mirrors	Driver and front passenger				

 $[\]bullet =$ Standard, - =Not available.

[†] i-Activsense, other safety technologies and driver-assistance features do not replace the driver's judgement, and should not be used in place of skilled and safe driving practices. It is the driver's sole responsibility to monitor vehicle surroundings and conditions and comply with all applicable laws at all times.

Infotainment	G15 Pure	G15 Pure SP	G15 Evolve	G15 GT
7-inch full colour touch screen display (MZD Connect)				
AM/FM tuner				
Apple Carplay® and Android® Auto§				
Bluetooth® hands-free phone and audio capability§				
DAB+ digital radio				
Multi-function commander control				
Radio Data System (RDS) program information				
Satellite navigation	_	_		
Speakers (6)				
Steering wheel-mounted audio controls				
USB-audio input port (iPod compatible)				

Seats		G15 Pure	G15 Pure SP	G15 Evolve	G15 GT
Seat trim:	Brown / black cloth		_	_	_
	Black cloth with red trim	_		_	—
	Navy blue / black cloth	_	_		_
	Blue grey leather# with grey Grand Luxe®^ synthetic suede	_	_		
Front seats with:	Adjustable head restraints				
	Height adjustment (driver)				
	Rake and slide adjustment				
	Seat back pocket (passenger)				
Rear seats with:	60/40 split fold backrest				
	Adjustable head restraints				

 $[\]bullet =$ Standard, - =Not available.

[§] Please check the compatibility of your device (particularly your mobile phone) with the specific Mazda vehicle you intend to purchase as not all devices operate correctly. Visit www. mazda.com.au/Bluetooth or consult your Mazda Dealer for further information.

[#]Leather interior includes some Maztex material on selected high-impact surfaces.

[^]Grand Luxe® is a registered trademark of Seiren Co., Ltd.

Safety and Security		G15 Pure	G15 Pure SP	G15 Evolve	G15 GT
360° View Monitor		_	_	_	
Advanced keyless entry		_	_	_	
Advanced keyless push-button engine start					
Airbags SRS:	Front (driver and passenger)				
	Side (front)				
	Curtain (front and rear)				
Anti-lock Braking System (ABS)					
Blind Spot Monitoring (BSM) [†]					
Childproof rear door locks					
Dynamic Stability Control (DSC)					
Electronic Brake-force Distribution (EBD)					
Emergency Brake Assist (EBA)					
Emergency Stop Signal (ESS)					
Engine immobiliser					
High mount stop lamp					
Hill Launch Assist (HLA)					
ISOFIX child restraint anchor points and top tethers					
Lane Departure Warning (LDW)†					
Lane keep Assist System (LAS)†					
Left-hand-side convex (wide angle) exterior mirror					
Parking sensors [†]	Front	_	_	_	
	Rear				
Rear Cross Traffic Alert (RCTA) [†]					

 $[\]bullet =$ Standard, - =Not available.

[†] i-Activsense, other safety technologies and driver-assistance features do not replace the driver's judgement, and should not be used in place of skilled and safe driving practices. It is the driver's sole responsibility to monitor vehicle surroundings and conditions and comply with all applicable laws at all times.

Safety and Security	G15 Pure	G15 Pure SP	G15 Evolve	G15 GT
Remote central locking (2 transmitters)				
Reverse camera [†]				
Seat-belt warning (front and rear)				
Seat-belts 3-point lap-sash (all seats)				
Seat-belts (front) with pretensioners, load-limiters and height adjustable shoulder anchorages				
Side impact door beams				
Smart City Brake Support-Forward (SCBS-F) with pedestrian detection [†]				
Smart City Brake Support-Reverse (SCBS-R) [†]				
Traction Control System (TCS)				
Traffic Sign Recognition (TSR) [†]	_			
Triple H safety construction with front and rear crumple zones				
Whiplash-minimising front seats				

 $[\]bullet =$ Standard, - =Not available.

[†] i-Activsense, other safety technologies and driver-assistance features do not replace the driver's judgement, and should not be used in place of skilled and safe driving practices. It is the driver's sole responsibility to monitor vehicle surroundings and conditions and comply with all applicable laws at all times.









REST ASSURED — YOUR WARRANTY

The quality built into Mazda2 is backed up by a 5 year, unlimited kilometre factory warranty and 6 year panel protection warranty.*

HELP IS AT HAND — MAZDA ROADSIDE ASSISTANCE

Mazda Premium Roadside Assistance is now included with the purchase of all new Mazda vehicles. Whether it's a flat battery, locked-in keys, accident support and flat or damaged tyres, we've got you covered, day or night, city or country. With Mazda Premium Roadside Assistance, help is always there when you need it. (Terms and conditions apply.)


MAZDA FINANCE — FINANCE, YOUR WAY

Mazda Finance offers flexible finance options to suit you or your business. You can choose from a Mazda Finance Fixed Rate Car Loan or Mazda Assured*, a loan option that enables you to enjoy a new Mazda more often. Each finance option comes with the reassurance of a Mazda Tailored Rate – an interest rate tailored to your individual circumstances.

MAINTAIN THAT ZOOM-ZOOM

Your Mazda2 deserves the best in care. Servicing with Mazda Service Select gives your car the advantage of factory trained Service Technicians and advanced computer diagnostic systems. As well as maintaining your Mazda in A1 condition, you'll also be protecting your vehicle's outstanding resale value.

*Terms, conditions, fees and charges apply. Mazda Assured Guaranteed Future Value products are available to approved customers of Mazda Finance, a division of Australian Alliance Automotive Finance Pty Limited ABN 63 002 407 703, Australian Credit Licence 513747. At participating dealerships only. *New 5 year unlimited kilometre warranty available on all brand new vehicles purchased from 1 August 2018. For full terms and conditions please visit https://www.mazda.com.au/owners/warranty/



For further information, visit mazda.com.au or Freecall 1800 034 411

All care is taken to ensure the accuracy of this brochure and availability of vehicles and features at the time of publication, however, to the extent permitted by law, Mazda Australia Pty Ltd will not be liable for any loss suffered or incurred by a purchaser or prospective purchaser if the content is inaccurate or not up to date, or if it withdraws any vehicles or features referred to in the brochure from the market. Specifications, features and model availability may vary from state to state and may change without notice. Please refer to mazda.com.au or consult your Mazda Dealer prior to placing an order to ascertain current information on model availability, specifications, options, features and prices. Mazda Australia Pty Ltd ABN 78 004 690 804. 211A Wellington Road, Mulgrave, Victoria 3170. iPod is a trademark of Apple Inc., registered in the US and other countries. Published November 2021. MAZ14809



MAZDA2 ACCESSORIES





STEP UP TO PERSONALISED STYLE WITH MAZDA2

Welcome to the benchmark of small car style and sophistication. It's time to step up to Mazda2. Add Mazda Genuine Accessories, and the experience becomes even more special.





FLOOR MATS

Protect your carpet with these high-quality, tailor-made branded floor mats. Fastening system enhances safety.



ARMREST CONSOLE

Add extra comfort and convenience with this centre armrest. Integrated inner console provides extra storage and keeps your belongings out of sight.



CARGO TRAY (HATCH)

A tailor-fitted non-slip tray that shields the cargo floor from dirt, scratches and liquids. Also available for Sedan.



CARGO ORGANISER BOX

Prevent items from sliding around in the cargo area. Features moveable internal dividers, detachable lids and a securable base.



BOOT LIP PROTECTOR

Protect your rear bumper and boot lip from scratches and scuffs during loading and unloading.



FRONT MUD GUARDS

Keep your Mazda's bodywork free of mud and grime.



REAR MUD GUARDS

Stop mud and road grime from collecting on the rear end of your car.



SAFETY PACK

Attract attention in an emergency situation and warn of hazards with this safety kit featuring lights, reflective vest and triangular road sign.



AUDIO RETRACTABLE LIGHTNING CABLE

Charge your iPhone and access your music simultaneously through Apple CarPlay.®



USB TO TYPE C CABLE

Connect to Android® Auto to access your favourite music and more, while also charging your device.



ALSO AVAILABLE

Alloy brake pedal (AT)

Cargo tray (Sedan)

Mazda retractable audio cable

Rear seat entertainment holder for iPad®

Tow ball (Hatch only)

Tow ball cover (Hatch only)

Tow bar (Hatch only)

For further information, visit mazda.com.au or Freecall 1800 034 411

See the full range of Mazda Genuine Accessories at mazda.com.au

All care is taken to ensure the accuracy of this brochure and availability of items at the time of publication, however, to the extent permitted by law, Mazda Australia Pty Ltd will not be liable for any loss suffered or incurred by a purchaser or prospective purchaser if the content is inaccurate or not up to date, or if it withdraws any products in the brochure from the market. Sports and other equipment shown are for illustrative purposes only and do not come standard with the vehicle, or as Mazda Genuine Accessories. Specifications, features and availability may vary from State to State and may change without notice. Please refer to mazda.com.au or consult your Mazda Dealer prior to placing an order to ascertain current information on availability, specifications, features and prices. Mazda Australia Pty Ltd ABN 78 004 690 804, 211A Wellington Road, Mulgrave, Victoria 3170. All Mazda Genuine Accessories fitted at the point of sale of a new Mazda passenger vehicle are covered under the Mazda 5 year/unlimited kilometre warranty. Mazda Genuine Accessories fitted after the sale of a new Mazda vehicle are covered by the Mazda 2 year or 40,000 kilometre warranty (whichever should occur first). New 5 year unlimited kilometre warranty available on all brand new vehicles purchased from 1 August 2018. For full terms and conditions please visit https://www.mazda.com.au/owners/warranty/. Consult your Mazda Dealer for further information. Published November 2021. MAZ14810