Triton GLX 2WD Single Cab / Cab Chassis (Diesel) 2020 MY (Auto)



MECHANICAL

Wheels and Tyres

- · Wheel type: Steel
- · Tyre size: 205R16C 8 PR 110/108R
- Spare wheel type: Full size
- · Wheel size (inches): 16 x 6.0J

Engine

- Size (L): 2.4L
 Fuel tank capacity (L): 75
 Fuel consumption (ADR 81/02 L/100km): 8.3
 Type: 2.4L 4N15 MIVEC DID Intercooled turbo diesel
 CO2 emissions (g/km): 219
 Bore x Stroke (mm): 86.0 x 105.1

- · Displacement (cc): 2442
- Fuel type: Diesel
- · Maximum power (kW@rpm): 133kW @ 3500rpm
- Maximum torque (Nm@rpm): 430Nm @ 2500rpm
- · Compression ratio: 15.5:1

Transmission

- Type: AutomaticNumber of speeds: 6
- · Gear ratio 1st: 3.600
- · 2nd: 2.090
- · 3rd: 1.488
- · 4th: 1,000
- · 5th: 0.687
- · 6th: 0.580 · Reverse: 3.732
- · Final drive ratio: 4.272

Chassis

- · Front brakes: Ventilated disc
- Rear brakes: 11.6" LT drum
 Front suspension: Double wishbone with coil spring & stabiliser bar
- · Rear suspension: Leaf spring Heavy duty

AUDIO AND MULTIMEDIA

- · USB input: 1
- Speakers: 2Screen size (inches): 6.1
- · CD player
- · Display audio with touchscreen
- · Bluetooth connectivity with voice control & audio streaming

SAFETY, SECURITY AND DRIVER ASSISTANCE

Driver Assistance

- · Cruise control
- · Speed sensitive intermittent windscreen wipers

Seat Belts

· Front seat belt pretensioners

Child Safety

- · Power window lock driver control passenger windows
- · Child restraint top tether: 1

Airbags

- · Driver & front passenger SRS airbags
- Driver & front passenger side SRS airbags
 Curtain SRS airbags
- · Driver knee airbag

Security

- · Auto door lock
- · Encrypted engine immobiliser

Active Safety

- · Brake Override System (BOS)
- Trailer Stability Assist (TSA)
 Adjustable speed limiter
- Emergency Stop Signal function (ESS)
 Anti-lock Braking System (ABS)
- Electronic Brakeforce Distribution (EBD)
 Active Stability Control (ASC)
 Active Traction Control (ATC)

- · Hill Start Assist (HSA) · Emergency Brake Assist system (EBA)

COMFORT AND CONVENIENCE

Air Conditioning

- · Manual temperature control
- · Dust and pollen filter
- · Tilt & telescopic steering column
- Multifunction steering wheel controls
 Side and rear window demisters
- · Keyless entry with central door locking
- Auto up/down driver control driver side window
 Accessory socket (12V): 2

INTERIOR

Seating

- · Driver's seat manual adjustment
- Front passenger's seat manual adjustment
- · Fabric seat trim

Storage

- Centre console with storage box and lid
 Door pockets front
- Cup holders: 2
- · Bottle holders: 2

Styling

· Vinyl floor covering

FXTFRIOR

· Door handles finish: Material black

Rear Body

· Cab chassis

Lights

- · Brake lights: Incandescent
- Daytime Running Lamps (DRL): Halogen
 Headlights high beam: Halogen
- · Headlights low beam: Halogen

Door Mirrors

- · Finish: Material black
- · Electric adjustment



- 1 These figures are obtained from controlled laboratory tests conducted by Mitsubishi Motors to Australian Design Rule ADR81/02 and are provided to assist you in comparing the fuel consumption with other vehicles. The actual fuel consumption you achieve will depend on may factors, including your driving habits, the prevailing conditions and your vehicle's
- 2 Subject to state regulations and towbar design. For further information, please refer to the vehicle owner's manual





Triton GLX 2WD Single Cab / Cab Chassis (Diesel) 2020 MY (Auto)



DIMENSIONS AND WEIGHTS

Exterior Dimensions

- · Departure angle (degrees): Dependent on tray fitted
- Turning circle, kerb to kerb (m): 11.8
 Overall height (mm): 1775
- Overall length (mm): Dependent on tray fitted
 Overall width (mm): 1815
 Wheelbase (mm): 3000

- · Ground clearance (mm) minimum, unladen: 200
- Approach angle (degrees): 30.0
 Ramp breakover angle (degrees): 25.0

Weights and Capacities

- · Gross Vehicle Mass (GVM) [kg]: 2720
- Kerb mass (kg): 1575
 Gross Combination Mass (GCM) [kg]: 5130
- Maximum payload (kg): 1145

- Towing capacity unbraked (kg): 750
 Towing capacity braked (kg): 2500
 Towing capacity maximum towball load (kg): 250
 Maximum front axle load (kg): 1260
- Maximum rear axle load (kg): 1840

Interior Dimensions

- · Front head room (mm): 1030
- Front leg room (mm): 1067
 Front shoulder room (mm): 1430

Cargo

- · Cargo room width (mm): Dependent on tray fitted
- Cargo room length (mm) all seats up: Dependent on tray fitted
 Cargo body floor height from ground (mm): Dependent on tray fitted
 Cargo room height (mm): Dependent on tray fitted

Triton available in GLX, GLX ADAS, GLX 4WD DID, GLX+, GLS 4WD, Toby Price Edition 4WD and GLS Premium 4WD

- 1 These figures are obtained from controlled laboratory tests conducted by Mitsubishi Motors to Australian Design Rule ADR81/02 and are provided to assist you in comparing the fuel consumption with other vehicles. The actual fuel consumption you achieve will depend on may factors, including your driving habits, the prevailing conditions and your vehicle's
- 2 Subject to state regulations and towbar design. For further information, please refer to the vehicle owner's manual



Triton GLX 2WD Single Cab / Cab Chassis (Diesel) 2020 MY (Manual)



MECHANICAL

Wheels and Tyres

- · Wheel type: Steel
- · Tyre size: 205R16C 8PR 110/108R
- Spare wheel type: Full size
- · Wheel size (inches): 16 x 6.0J

Engine

- Size (L): 2.4L
 Fuel tank capacity (L): 75
 Fuel consumption (ADR 81/02 L/100km): 7.8
 Type: 2.4L 4N15 MIVEC DID Intercooled turbo diesel
 CO2 emissions (g/km): 204
 Bore x Stroke (mm): 86.0 x 105.1

- · Displacement (cc): 2442
- Fuel type: Diesel
- · Maximum power (kW@rpm): 133kW @ 3500rpm
- Maximum torque (Nm@rpm): 430Nm @ 2500rpm
- · Compression ratio: 15.5:1

Transmission

- · Type: Manual
- · Number of speeds: 6
- · Gear ratio 1st: 4.280
- · 2nd: 2.298
- · 3rd: 1,437
- · 4th: 1,000 · 5th: 0.776
- · 6th: 0.651
- · Reverse: 3.959
- · Final drive ratio: 3.692

Chassis

- · Front brakes: Ventilated disc
- Rear brakes: 11.6" LT drum
 Front suspension: Double wishbone with coil spring & stabiliser bar
- · Rear suspension: Leaf spring Heavy duty

AUDIO AND MULTIMEDIA

- · USB input: 1
- Speakers: 2Screen size (inches): 6.1
- · CD player
- · Display audio with touchscreen
- · Bluetooth connectivity with voice control & audio streaming

SAFETY, SECURITY AND DRIVER ASSISTANCE

Driver Assistance

- · Cruise control
- · Speed sensitive intermittent windscreen wipers

Seat Belts

· Front seat belt pretensioners

Child Safety

- · Power window lock driver control passenger windows
- · Child restraint top tether: 1

Airbags

- · Driver & front passenger SRS airbags
- Driver & front passenger side SRS airbags
 Curtain SRS airbags
- · Driver knee airbag

Security

- · Auto door lock
- · Encrypted engine immobiliser

Active Safety

- · Brake Override System (BOS)
- Trailer Stability Assist (TSA)
 Adjustable speed limiter
- Emergency Stop Signal function (ESS)
 Anti-lock Braking System (ABS)
- Electronic Brakeforce Distribution (EBD)
 Active Stability Control (ASC)
 Active Traction Control (ATC)

- · Hill Start Assist (HSA) · Emergency Brake Assist system (EBA)

COMFORT AND CONVENIENCE

Air Conditioning

- · Manual temperature control
- · Dust and pollen filter
- · Tilt & telescopic steering column
- Multifunction steering wheel controls
 Side and rear window demisters
- · Keyless entry with central door locking
- Auto up/down driver control driver side window
 Accessory socket (12V): 2

INTERIOR

Seating

- · Driver's seat manual adjustment
- Front passenger's seat manual adjustment
- · Fabric seat trim

Storage

- Centre console with storage box and lid
 Door pockets front
- Cup holders: 2
- · Bottle holders: 2

Styling

· Vinyl floor covering

FXTFRIOR

· Door handles finish: Material black

Rear Body

· Cab chassis

Lights

- · Brake lights: Incandescent
- Daytime Running Lamps (DRL)
 Headlights high beam: Halogen
- · Headlights low beam: Halogen

Door Mirrors

- · Finish: Material black
- · Electric adjustment



- 1 These figures are obtained from controlled laboratory tests conducted by Mitsubishi Motors to Australian Design Rule ADR81/02 and are provided to assist you in comparing the fuel consumption with other vehicles. The actual fuel consumption you achieve will depend on may factors, including your driving habits, the prevailing conditions and your vehicle's
- 2 Subject to state regulations and towbar design. For further information, please refer to the vehicle owner's manual





Triton GLX 2WD Single Cab / Cab Chassis (Diesel) 2020 MY (Manual)



DIMENSIONS AND WEIGHTS

Exterior Dimensions

- · Departure angle (degrees): Dependent on tray fitted
- Turning circle, kerb to kerb (m): 11.8
 Overall height (mm): 1775
- Overall length (mm): Dependent on tray fitted
 Overall width (mm): 1815
 Wheelbase (mm): 3000

- · Ground clearance (mm) minimum, unladen: 200
- Approach angle (degrees): 30.0
 Ramp breakover angle (degrees): 25.0

Weights and Capacities

- · Gross Vehicle Mass (GVM) [kg]: 2720
- Kerb mass (kg): 1570
 Gross Combination Mass (GCM) [kg]: 5130
- Maximum payload (kg): 1150

- Towing capacity unbraked (kg): 750
 Towing capacity braked (kg): 2500
 Towing capacity maximum towball load (kg): 250
 Maximum front axle load (kg): 1260
- Maximum rear axle load (kg): 1840

Interior Dimensions

- · Front head room (mm): 1030
- Front leg room (mm): 1067
 Front shoulder room (mm): 1430

Cargo

- · Cargo room width (mm): Dependent on tray fitted
- Cargo room length (mm) all seats up: Dependent on tray fitted
 Cargo body floor height from ground (mm): Dependent on tray fitted
 Cargo room height (mm): Dependent on tray fitted

Triton available in GLX, GLX ADAS, GLX 4WD DID, GLX+, GLS 4WD, Toby Price Edition 4WD and GLS Premium 4WD

- 1 These figures are obtained from controlled laboratory tests conducted by Mitsubishi Motors to Australian Design Rule ADR81/02 and are provided to assist you in comparing the fuel consumption with other vehicles. The actual fuel consumption you achieve will depend on may factors, including your driving habits, the prevailing conditions and your vehicle's
- 2 Subject to state regulations and towbar design. For further information, please refer to the vehicle owner's manual



Triton GLX 2WD Single Cab / Cab Chassis (Petrol) 2020 MY (Manual)



MECHANICAL

Wheels and Tyres

- · Wheel type: Steel
- · Tyre size: 205R16C 8PR 110/108R
- Spare wheel type: Full size
- · Wheel size (inches): 16 x 6.0J

Engine

- Size (L): 2.4L
 Fuel tank capacity (L): 75
 Fuel consumption (ADR 81/02 L/100km): 11.4
 Type: 2.4L 4G64 MPI Petrol
 CO2 emissions (g/km): 265
 Bore x Stroke (mm): 86.5 x 100.0

- · Displacement (cc): 2351
- Fuel type: Regular unleaded 90 RON
 Maximum power (kW@rpm): 94kW @ 5250rpm
- Maximum torque (Nm@rpm): 194Nm @ 4000rpm
- · Compression ratio: 9.0:1

Transmission

- · Type: Manual
- · Number of speeds: 5
- Gear ratio 1st: 3.967
- · 2nd: 2.136 - 3rd: 1.360
- · 4th: 1.000
- · 5th: 0.856
- Reverse: 3.578
 Final drive ratio: 4.875

Chassis

- · Front brakes: Ventilated disc
- · Rear brakes: 11.6" LT drum
- · Front suspension: Double wishbone with coil spring & stabiliser bar
- · Rear suspension: Leaf spring Heavy duty

AUDIO AND MULTIMEDIA

- · USB input: 1
- · Speakers: 2
- · Screen size (inches): 6.1
- · CD player
- · Display audio with touchscreen
- · Bluetooth connectivity with voice control & audio streaming
- · AM/FM radio

SAFETY, SECURITY AND DRIVER ASSISTANCE

Driver Assistance

- · Cruise control
- · Speed sensitive intermittent windscreen wipers

Seat Belts

· Front seat belt pretensioners

Child Safety

- · Power window lock driver control passenger windows
- · Child restraint top tether: 1

Airbags

- · Driver & front passenger SRS airbags
- Driver & front passenger side SRS airbags
- · Curtain SRS airbags
- · Driver knee airbag

Security

- · Auto door lock
- · Encrypted engine immobiliser

Active Safety

- Brake Override System (BOS)
 Trailer Stability Assist (TSA)
 Adjustable speed limiter

- Emergency Stop Signal function (ESS)
 Anti-lock Braking System (ABS)
 Electronic Brakeforce Distribution (EBD)
- · Active Stability Control (ASC)
- Active Traction Control (ATC)
 Hill Start Assist (HSA)
- · Emergency Brake Assist system (EBA)

COMFORT AND CONVENIENCE

Air Conditioning

- · Manual temperature control
- · Dust and pollen filter
- · Tilt & telescopic steering column
- · Multifunction steering wheel controls
- · Side and rear window demisters
- Keyless entry with central door locking
 Auto up/down driver control driver side window
- · Accessory socket (12V): 2

INTERIOR

Seating

- · Driver's seat manual adjustment
- · Front passenger's seat manual adjustment
- · Fabric seat trim

Storage

- Centre console with storage box and lid
- Door pockets frontCup holders: 2
- · Bottle holders: 2

Styling

· Vinyl floor covering

EXTERIOR

· Door handles finish: Material black

Rear Body

· Cab chassis

Lights

- · Brake lights: Incandescent
- · Daytime Running Lamps (DRL): Halogen
- · Headlights high beam: Halogen
- · Headlights low beam: Halogen

Door Mirrors

- · Finish: Material black
- · Electric adjustment

DIMENSIONS AND WEIGHTS

Exterior Dimensions

- · Departure angle (degrees): Dependent on tray fitted
- Turning circle, kerb to kerb (m): 11.8
 Overall height (mm): 1775
 Overall length (mm): Dependent on tray fitted
- Overall width (mm): 1815
- Wheelbase (mm): 3000
 Ground clearance (mm) minimum, unladen: 200
- Approach angle (degrees): 30.0 · Ramp breakover angle (degrees): 25.0

- 1 These figures are obtained from controlled laboratory tests conducted by Mitsubishi Motors to Australian Design Rule ADR81/02 and are provided to assist you in comparing the fuel consumption with other vehicles. The actual fuel consumption you achieve will depend on may factors, including your driving habits, the prevailing conditions and your vehicle's
- 2 Subject to state regulations and towbar design. For further information, please refer to the vehicle owner's manual





Triton GLX 2WD Single Cab / Cab Chassis (Petrol) 2020 MY (Manual)



Weights and Capacities

- · Gross Vehicle Mass (GVM) [kg]: 2720 · Kerb mass (kg): 1440 · Gross Combination Mass (GCM) [kg]: 4435

- Gross Combination Mass (GCM) [kg]: 4433
 Maximum payload (kg): 1280
 Towing capacity unbraked (kg): 750
 Towing capacity braked (kg): 1800
 Towing capacity maximum towball load (kg): 180
 Maximum front axle load (kg): 1260
 Maximum rear axle load (kg): 1840

Interior Dimensions

- · Front head room (mm): 1030
- Front leg room (mm): 1067Front shoulder room (mm): 1430

Cargo

- · Cargo room width (mm): Dependent on tray fitted
- · Cargo room length (mm) all seats up: Dependent on tray fitted
- Cargo body floor height from ground (mm): Dependent on tray fitted
 Cargo room height (mm): Dependent on tray fitted

Triton available in GLX, GLX ADAS, GLX 4WD DID, GLX+, GLS 4WD, Toby Price Edition 4WD and GLS Premium 4WD

- 1 These figures are obtained from controlled laboratory tests conducted by Mitsubishi Motors to Australian Design Rule ADR81/02 and are provided to assist you in comparing the fuel consumption with other vehicles. The actual fuel consumption you achieve will depend on may factors, including your driving habits, the prevailing conditions and your vehicle's
- 2 Subject to state regulations and towbar design. For further information, please refer to the vehicle owner's manual



Triton GLX ADAS 2WD Double Cab / Pick Up (Diesel) 2020 MY (Auto)



MECHANICAL

Wheels and Tyres

- · Wheel type: Steel
- · Tyre size: 245/70R16 111S RF
- Spare wheel type: Full size
- · Wheel size (inches): 16 x 7.0J

Engine

- Size (L): 2.4L
 Fuel tank capacity (L): 75
 Fuel consumption (ADR 81/02 L/100km): 8.4
 Type: 2.4L 4N15 MIVEC DID Intercooled turbo diesel
 CO2 emissions (g/km): 220
 Bore x Stroke (mm): 86.0 x 105.1

- · Displacement (cc): 2442
- Fuel type: Diesel
- · Maximum power (kW@rpm): 133kW @ 3500rpm
- Maximum torque (Nm@rpm): 430Nm @ 2500rpm
- · Compression ratio: 15.5:1

Transmission

- Type: AutomaticNumber of speeds: 6
- · Gear ratio 1st: 3.600
- · 2nd: 2.090
- · 3rd: 1.488
- · 4th: 1,000 · 5th: 0.687
- · 6th: 0.580 · Reverse: 3.732
- · Final drive ratio: 4.272

Chassis

- · Front brakes: Ventilated disc
- Rear brakes: 11.6" LT drum
 Front suspension: Double wishbone with coil spring & stabiliser bar
- · Rear suspension: Leaf spring Heavy duty

AUDIO AND MULTIMEDIA

- · USB input: 1
- Speakers: 4Screen size (inches): 6.1
- · CD player
- · Display audio with touchscreen
- · Bluetooth connectivity with voice control & audio streaming

SAFETY, SECURITY AND DRIVER ASSISTANCE

Driver Assistance

- · Electrochromatic rear view mirror
- · Cruise control
- · Speed sensitive intermittent windscreen wipers
- · Automatic rain sensing wipers
- · Automatic dusk sensing headlights

Parking Assistance

- · Rear parking sensors
- · Rear view camera

Seat Belts

· Front seat belt pretensioners

Child Safety

- · ISO-Fix child seat anchorage: 2
- · Child proof rear door locks
- Power window lock driver control passenger windows
- · Child restraint top tether: 2

Airbags

- Driver & front passenger SRS airbagsDriver & front passenger side SRS airbags
- · Curtain SRS airbags
- · Driver knee airbag

Security

- · Auto door lock
- · Encrypted engine immobiliser

Active Safety

- · Brake Override System (BOS)
- Trailer Stability Assist (TSA)
 Adjustable speed limiter
- Emergency Stop Signal function (ESS)
- Lane Departure Warning (LDW)
 Forward Collision Mitigation system (FCM) with pedestrian detection
- Anti-lock Braking System (ABS)
- · Electronic Brakeforce Distribution (EBD)
- · Active Stability Control (ASC)
- · Active Traction Control (ATC)
- · Hill Start Assist (HSA)
- · Emergency Brake Assist system (EBA)

COMFORT AND CONVENIENCE

Air Conditioning

- · Manual temperature control
- · Dust and pollen filter
- Tilt & telescopic steering columnMultifunction steering wheel controls
- · Side and rear window demisters
- · Keyless entry with central door locking
- · Auto up/down driver control driver side window · Accessory socket (12V): 2
- **INTERIOR**

Seating

- · Driver's seat manual adjustment
- · Front passenger's seat manual adjustment
- · Fabric seat trim
- · 2nd row centre armrest with cupholders

Storage

- Centre console with storage box and lid
 Door pockets front
- Cup holders: 4
- · Bottle holders: 4
- Sunglasses storage
- · Seat back pocket driver and passenger

Styling

· Vinyl floor covering

EXTERIOR

· Door handles finish: Material black

Rear Body

- · Rear step bumper: Silver
- Tray tie-down points: 6Rear window guard

Lights

- · Brake lights: LED
- Daytime Running Lamps (DRL): Halogen
 Headlights high beam: Halogen
 Fog lights (front): Halogen

- · Headlights low beam: Halogen

- 1 These figures are obtained from controlled laboratory tests conducted by Mitsubishi Motors to Australian Design Rule ADR81/02 and are provided to assist you in comparing the fuel consumption with other vehicles. The actual fuel consumption you achieve will depend on may factors, including your driving habits, the prevailing conditions and your vehicle's
- 2 Subject to state regulations and towbar design. For further information, please refer to the vehicle owner's manual





Triton GLX ADAS 2WD Double Cab / Pick Up (Diesel) 2020 MY (Auto)



Door Mirrors

- · Finish: Material black
- · Electric adjustment

DIMENSIONS AND WEIGHTS

Exterior Dimensions

- · Departure angle (degrees): 22.0
- Turning circle, kerb to kerb (m): 11.8
 Overall height (mm): 1780
 Overall length (mm): 5305

- · Overall width (mm): 1815
- Wheelbase (mm): 3000
 Ground clearance (mm) minimum, unladen: 205
- Approach angle (degrees): 30.0
- Ramp breakover angle (degrees): 25.0

Weights and Capacities

- · Gross Vehicle Mass (GVM) [kg]: 2810 · Kerb mass (kg): 1850
- Gross Combination Mass (GCM) [kg]: 5705

- Maximum payload (kg): 960
 Towing capacity unbraked (kg): 750
 Towing capacity braked (kg): 3000
 Towing capacity maximum towball load (kg): 300
- Maximum front axle load (kg): 1260
 Maximum rear axle load (kg): 1840

Interior Dimensions

- · 2nd row head room (mm): 970
- · 2nd row shoulder room (mm): 1390

- Front head room (mm): 1020
 Front leg room (mm): 1067
 Front shoulder room (mm): 1430
- · 2nd row leg room (mm): 860

Cargo

- · Cargo room width (mm): 1470 · Width between wheel arches (mm): 1085
- · Cargo room length (mm) all seats up: 1520
- Cargo body floor height from ground (mm): 850
 Cargo room height (mm): 475

Triton available in GLX, GLX ADAS, GLX 4WD DID, GLX+, GLS 4WD, Toby Price Edition 4WD and GLS Premium 4WD

^{1 -} These figures are obtained from controlled laboratory tests conducted by Mitsubishi Motors to Australian Design Rule ADR81/02 and are provided to assist you in comparing the fuel consumption with other vehicles. The actual fuel consumption you achieve will depend on may factors, including your driving habits, the prevailing conditions and your vehicle's





Triton GLX 4WD Double Cab / Cab Chassis (Diesel) 2020 MY (Manual)



MECHANICAL

Wheels and Tyres

- · Wheel type: Steel
- · Tyre size: 245/70R16 111S RF
- · Tyre type: All Terrain
- Spare wheel type: Full sizeWheel size (inches): 16 x 7.0J

Engine

- · Size (L): 2.4L

- Fuel tank capacity (L): 75
 Fuel consumption (ADR 81/02 L/100km): 7.9
 Type: 2.4L 4N15 MIVEC DID Intercooled turbo diesel
- CO2 emissions (g/km): 208
- Bore x Stroke (mm): 86.0 x 105.1
- · Displacement (cc): 2442
- Fuel type: Diesel
- Maximum power (kW@rpm): 133kW @ 3500rpm

 Maximum torque (Nm@rpm): 430Nm @ 2500rpm

 Compression ratio: 15.5:1

Transmission

- · Type: Manual
- · Easy select 4WD
- Number of speeds: 6Gear ratio 1st: 4.280
- · 2nd: 2.298
- · 3rd: 1,437
- 4th: 1,000 5th: 0.776
- · 6th: 0.651
- · Reverse: 3.959
- · Final drive ratio: 3.692
- · 4WD transfer box High / Low ratio: 1.000 / 2.566

Chassis

- · Front brakes: Ventilated disc
- Rear brakes: 11.6" LT drum
 Front suspension: Double wishbone with coil spring & stabiliser bar
 Rear suspension: Leaf spring Heavy duty
- · Underbody guard (heavy duty)

AUDIO AND MULTIMEDIA

- · USB input: 1
- Speakers: 4
- · Screen size (inches): 6.1
- · CD player
- · Display audio with touchscreen
- · Bluetooth connectivity with voice control & audio streaming

SAFETY, SECURITY AND DRIVER ASSISTANCE

Driver Assistance

- · Cruise control
- · Speed sensitive intermittent windscreen wipers

Seat Belts

· Front seat belt pretensioners

Child Safety

- · ISO-Fix child seat anchorage: 2
- Child proof rear door locks
- Power window lock driver control passenger windows
- · Child restraint top tether: 2

Airbags

- Driver & front passenger SRS airbagsDriver & front passenger side SRS airbags
- · Curtain SRS airbags
- · Driver knee airbag

Security

- · Auto door lock
- · Encrypted engine immobiliser

Active Safety

- Brake Override System (BOS)
 Trailer Stability Assist (TSA)
 Adjustable speed limiter

- · Emergency Stop Signal function (ESS)
- Anti-lock Braking System (ABS)
 Electronic Brakeforce Distribution (EBD)
- Active Stability Control (ASC)
 Active Traction Control (ATC)
- · Hill Start Assist (HSA)
- · Emergency Brake Assist system (EBA)

COMFORT AND CONVENIENCE

Air Conditioning

- · Manual temperature control
- · Dust and pollen filter
- Tilt & telescopic steering column
 Multifunction steering wheel controls
- Side and rear window demisters
- · Keyless entry with central door locking
- Auto up/down driver control driver side window
 Accessory socket (12V): 2

INTERIOR

Seating

- · Driver's seat manual adjustment
- Front passenger's seat manual adjustment
- · Fabric seat trim
- · 2nd row centre armrest with cupholders

Storage

- · Centre console with storage box and lid
- · Door pockets front
- Cup holders: 4Bottle holders: 4
- Sunglasses storage
- · Seat back pocket driver and passenger

Styling

· Vinyl floor covering

EXTERIOR

· Door handles finish: Material black

Rear Body

· Cab chassis

Lights

- · Brake lights: Incandescent
- Daytime Running Lamps (DRL): Halogen
 Headlights high beam: Halogen
- · Headlights low beam: Halogen

Door Mirrors

- · Finish: Material black
- · Electric adjustment

- 1 These figures are obtained from controlled laboratory tests conducted by Mitsubishi Motors to Australian Design Rule ADR81/02 and are provided to assist you in comparing the fuel consumption with other vehicles. The actual fuel consumption you achieve will depend on may factors, including your driving habits, the prevailing conditions and your vehicle's
- 2 Subject to state regulations and towbar design. For further information, please refer to the vehicle owner's manual





Triton GLX 4WD Double Cab / Cab Chassis (Diesel) 2020 MY (Manual)



DIMENSIONS AND WEIGHTS

Exterior Dimensions

- · Departure angle (degrees): Dependent on tray fitted
- Turning circle, kerb to kerb (m): 11.8
 Overall height (mm): 1780
- Overall length (mm): Dependent on tray fitted
 Overall width (mm): 1815
 Wheelbase (mm): 3000

- · Ground clearance (mm) minimum, unladen: 205
- Approach angle (degrees): 30.0
 Ramp breakover angle (degrees): 25.0

Weights and Capacities

- · Gross Vehicle Mass (GVM) [kg]: 2900
- Kerb mass (kg): 1805
 Gross Combination Mass (GCM) [kg]: 5885
 Maximum payload (kg): 1095

- Towing capacity unbraked (kg): 750
 Towing capacity braked (kg): 3100
 Towing capacity maximum towball load (kg): 310
 Maximum front axle load (kg): 1260
- Maximum rear axle load (kg): 1840

Interior Dimensions

- · 2nd row head room (mm): 970 · 2nd row shoulder room (mm): 1390
- · Front head room (mm): 1020
- · Front leg room (mm): 1067
- · Front shoulder room (mm): 1430
- · 2nd row leg room (mm): 860

Cargo

- · Cargo room width (mm): Dependent on tray fitted
- Cargo room length (mm) all seats up: Dependent on tray fitted
 Cargo body floor height from ground (mm): Dependent on tray fitted
- · Cargo room height (mm): Dependent on tray fitted

Triton available in GLX, GLX ADAS, GLX 4WD DID, GLX+, GLS 4WD, Toby Price Edition 4WD and GLS Premium 4WD

- 1 These figures are obtained from controlled laboratory tests conducted by Mitsubishi Motors to Australian Design Rule ADR81/02 and are provided to assist you in comparing the fuel consumption with other vehicles. The actual fuel consumption you achieve will depend on may factors, including your driving habits, the prevailing conditions and your vehicle's
- 2 Subject to state regulations and towbar design. For further information, please refer to the vehicle owner's manual



Triton GLX 4WD Double Cab / Pick Up (Diesel) 2020 MY (Auto)



MECHANICAL

Wheels and Tyres

- · Wheel type: Steel
- · Tyre size: 245/70R16 111S RF
- · Tyre type: All Terrain
- Spare wheel type: Full sizeWheel size (inches): 16 x 7.0J

Engine

- · Size (L): 2.4L

- Fuel tank capacity (L): 75
 Fuel consumption (ADR 81/02 L/100km): 8.6
 Type: 2.4L 4N15 MIVEC DID Intercooled turbo diesel
- CO2 emissions (g/km): 225
- Bore x Stroke (mm): 86.0 x 105.1
- · Displacement (cc): 2442
- Fuel type: Diesel
- Maximum power (kW@rpm): 133kW @ 3500rpm

 Maximum torque (Nm@rpm): 430Nm @ 2500rpm

 Compression ratio: 15.5:1

Transmission

- · Type: Automatic
- · Manual shift mode
- · Easy select 4WD
- · Number of speeds: 6 · Gear ratio 1st: 3.600
- · 2nd: 2.090
- · 3rd: 1.488 · 4th: 1.000
- · 5th: 0.687
- · 6th: 0.580
- · Reverse: 3.732
- · Final drive ratio: 4.272
- · 4WD transfer box High / Low ratio: 1.000 / 2.566

Chassis

- · Front brakes: Ventilated disc
- · Rear brakes: 11.6" LT drum
- Front suspension: Double wishbone with coil spring & stabiliser bar
- Rear suspension: Leaf spring
- · Underbody guard (heavy duty)

AUDIO AND MULTIMEDIA

- · USB input: 1
- Speakers: 4
- Screen size (inches): 6.1
- · CD player
- · Display audio with touchscreen
- · Bluetooth connectivity with voice control & audio streaming

SAFETY, SECURITY AND DRIVER ASSISTANCE

Driver Assistance

- Cruise control
- · Speed sensitive intermittent windscreen wipers

Parking Assistance

- · Rear parking sensors
- · Rear view camera

Seat Belts

· Front seat belt pretensioners

Child Safety

- · ISO-Fix child seat anchorage: 2 · Child proof rear door locks
- · Power window lock driver control passenger windows
- · Child restraint top tether: 2

Airbags

- · Driver & front passenger SRS airbags
- Driver & front passenger side SRS airbags
- Curtain SRS airbags
- · Driver knee airbag

Security

- · Auto door lock
- · Encrypted engine immobiliser

Active Safety

- · Brake Override System (BOS)
- Trailer Stability Assist (TSA)Adjustable speed limiter
- Emergency Stop Signal function (ESS)
 Anti-lock Braking System (ABS)
- · Electronic Brakeforce Distribution (EBD)
- Active Stability Control (ASC) · Active Traction Control (ATC)

- Hill Start Assist (HSA)Emergency Brake Assist system (EBA)

COMFORT AND CONVENIENCE

Air Conditioning

- Manual temperature controlDust and pollen filter

- Tilt & telescopic steering column
 Multifunction steering wheel controls
 Side and rear window demisters
- Keyless entry with central door locking · Auto up/down driver control - driver side window
- · Accessory socket (12V): 2

INTERIOR

Seating

- · Driver's seat manual adjustment
- Front passenger's seat manual adjustment
- Fabric seat trim
- · 2nd row centre armrest with cupholders

Storage

- · Centre console with storage box and lid
- Door pockets front
- · Cup holders: 4 · Bottle holders: 4
- Sunglasses storage
- · Seat back pocket driver and passenger

Styling

· Vinyl floor covering

FXTFRIOR

· Door handles finish: Material black

Rear Body

- · Rear step bumper: Silver
- Tray tie-down points: 6
- · Rear window guard

- 1 These figures are obtained from controlled laboratory tests conducted by Mitsubishi Motors to Australian Design Rule ADR81/02 and are provided to assist you in comparing the fuel consumption with other vehicles. The actual fuel consumption you achieve will depend on may factors, including your driving habits, the prevailing conditions and your vehicle's
- 2 Subject to state regulations and towbar design. For further information, please refer to the vehicle owner's manual





Triton GLX 4WD Double Cab / Pick Up (Diesel) 2020 MY (Auto)



Lights

- Brake lights: LED
 Daytime Running Lamps (DRL): Halogen
 Headlights high beam: Halogen
- · Headlights low beam: Halogen

Door Mirrors

- · Finish: Material black
- · Electric adjustment

DIMENSIONS AND WEIGHTS

Exterior Dimensions

- · Departure angle (degrees): 22.0
- Turning circle, kerb to kerb (m): 11.8
 Overall height (mm): 1780
 Overall length (mm): 5305

- · Overall width (mm): 1815
- Wheelbase (mm): 3000
 Ground clearance (mm) minimum, unladen: 205
- Approach angle (degrees): 30.0
- Ramp breakover angle (degrees): 25.0

Weights and Capacities

- · Gross Vehicle Mass (GVM) [kg]: 2900 · Kerb mass (kg): 1955
- · Gross Combination Mass (GCM) [kg]: 5885

- Maximum payload (kg): 945
 Towing capacity unbraked (kg): 750
 Towing capacity braked (kg): 3100
 Towing capacity maximum towball load (kg): 310
- Maximum front axle load (kg): 1260
 Maximum rear axle load (kg): 1840

Interior Dimensions

- · 2nd row head room (mm): 970
- 2nd row shoulder room (mm): 1390
- Front head room (mm): 1020Front leg room (mm): 1067Front shoulder room (mm): 1430
- · 2nd row leg room (mm): 860

Cargo

- Cargo room width (mm): 1470
 Width between wheel arches (mm): 1085
 Cargo room length (mm) all seats up: 1520
- Cargo body floor height from ground (mm): 850 Cargo room height (mm): 475

Triton available in GLX, GLX ADAS, GLX 4WD DID, GLX+, GLS 4WD, Toby Price Edition 4WD and GLS Premium 4WD

- 1 These figures are obtained from controlled laboratory tests conducted by Mitsubishi Motors to Australian Design Rule ADR81/02 and are provided to assist you in comparing the fuel consumption with other vehicles. The actual fuel consumption you achieve will depend on may factors, including your driving habits, the prevailing conditions and your vehicle's
- 2 Subject to state regulations and towbar design. For further information, please refer to the vehicle owner's manual



Triton GLX 4WD Double Cab / Pick Up (Diesel) 2020 MY (Manual)



MECHANICAL

Wheels and Tyres

- · Wheel type: Steel
- · Tyre size: 245/70R16 111S RF
- · Tyre type: All Terrain
- Spare wheel type: Full sizeWheel size (inches): 16 x 7.0J

Engine

- · Size (L): 2.4L

- Fuel tank capacity (L): 75
 Fuel consumption (ADR 81/02 L/100km): 7.9
 Type: 2.4L 4N15 MIVEC DID Intercooled turbo diesel
- CO2 emissions (g/km): 208
- Bore x Stroke (mm): 86.0 x 105.1
- · Displacement (cc): 2442
- Fuel type: Diesel
- Maximum power (kW@rpm): 133kW @ 3500rpm

 Maximum torque (Nm@rpm): 430Nm @ 2500rpm

 Compression ratio: 15.5:1

Transmission

- · Type: Manual
- · Easy select 4WD
- Number of speeds: 6Gear ratio 1st: 4.280
- · 2nd: 2.298
- · 3rd: 1.437
- · 4th: 1.000 · 5th: 0.776
- · 6th: 0.651
- · Reverse: 3.959
- · Final drive ratio: 3.692
- · 4WD transfer box High / Low ratio: 1.000 / 2.566

Chassis

- · Front brakes: Ventilated disc
- Rear brakes: 11.6" LT drum
 Front suspension: Double wishbone with coil spring & stabiliser bar
- · Rear suspension: Leaf spring
- · Underbody guard (heavy duty)

AUDIO AND MULTIMEDIA

- · USB input: 1
- Speakers: 4
- · Screen size (inches): 6.1
- · CD player
- · Display audio with touchscreen
- · Bluetooth connectivity with voice control & audio streaming

SAFETY, SECURITY AND DRIVER ASSISTANCE

Driver Assistance

- Cruise control
- · Speed sensitive intermittent windscreen wipers

Parking Assistance

- · Rear parking sensors
- · Rear view camera

Seat Belts

· Front seat belt pretensioners

Child Safety

- · ISO-Fix child seat anchorage: 2
- · Child proof rear door locks
- Power window lock driver control passenger windows
- · Child restraint top tether: 2

Airbags

- Driver & front passenger SRS airbagsDriver & front passenger side SRS airbags
- · Curtain SRS airbags
- · Driver knee airbag

Security

- · Auto door lock
- · Encrypted engine immobiliser

Active Safety

- Brake Override System (BOS)
 Trailer Stability Assist (TSA)
 Adjustable speed limiter

- · Emergency Stop Signal function (ESS)
- Anti-lock Braking System (ABS)
 Electronic Brakeforce Distribution (EBD)
- Active Stability Control (ASC)
 Active Traction Control (ATC)
- · Hill Start Assist (HSA)
- · Emergency Brake Assist system (EBA)

COMFORT AND CONVENIENCE

Air Conditioning

- · Manual temperature control
- · Dust and pollen filter
- Tilt & telescopic steering column
 Multifunction steering wheel controls
- Side and rear window demisters
- · Keyless entry with central door locking
- Auto up/down driver control driver side window
 Accessory socket (12V): 2

INTERIOR

Seating

- · Driver's seat manual adjustment
- Front passenger's seat manual adjustment
- Fabric seat trim
- · 2nd row centre armrest with cupholders

Storage

- · Centre console with storage box and lid
- · Door pockets front
- Cup holders: 4Bottle holders: 4
- Sunglasses storage · Seat back pocket - driver and passenger

Styling

· Vinyl floor covering

EXTERIOR

· Door handles finish: Material black

Rear Body

- · Rear step bumper: Silver
- · Tray tie-down points: 6
- · Rear window guard

Lights

- · Brake lights: LED
- Daytime Running Lamps (DRL): Halogen
 Headlights high beam: Halogen
- · Headlights low beam: Halogen

- 1 These figures are obtained from controlled laboratory tests conducted by Mitsubishi Motors to Australian Design Rule ADR81/02 and are provided to assist you in comparing the fuel consumption with other vehicles. The actual fuel consumption you achieve will depend on may factors, including your driving habits, the prevailing conditions and your vehicle's
- 2 Subject to state regulations and towbar design. For further information, please refer to the vehicle owner's manual





Triton GLX 4WD Double Cab / Pick Up (Diesel) 2020 MY (Manual)



Door Mirrors

- · Finish: Material black
- · Electric adjustment

DIMENSIONS AND WEIGHTS

Exterior Dimensions

- · Departure angle (degrees): 22.0
- Turning circle, kerb to kerb (m): 11.8
 Overall height (mm): 1780
 Overall length (mm): 5305

- · Overall width (mm): 1815
- Wheelbase (mm): 3000
 Ground clearance (mm) minimum, unladen: 205
- Approach angle (degrees): 30.0
- Ramp breakover angle (degrees): 25.0

Weights and Capacities

- · Gross Vehicle Mass (GVM) [kg]: 2900 · Kerb mass (kg): 1950
- Gross Combination Mass (GCM) [kg]: 5885

- Maximum payload (kg): 950
 Towing capacity unbraked (kg): 750
 Towing capacity braked (kg): 3100
 Towing capacity maximum towball load (kg): 310
- Maximum front axle load (kg): 1260
 Maximum rear axle load (kg): 1840

Interior Dimensions

- · 2nd row head room (mm): 970
- · 2nd row shoulder room (mm): 1390

- Front head room (mm): 1020
 Front leg room (mm): 1067
 Front shoulder room (mm): 1430
- · 2nd row leg room (mm): 860

Cargo

- · Cargo room width (mm): 1470 · Width between wheel arches (mm): 1085
- · Cargo room length (mm) all seats up: 1520
- Cargo body floor height from ground (mm): 850
 Cargo room height (mm): 475

Triton available in GLX, GLX ADAS, GLX 4WD DID, GLX+, GLS 4WD, Toby Price Edition 4WD and GLS Premium 4WD

- 1 These figures are obtained from controlled laboratory tests conducted by Mitsubishi Motors to Australian Design Rule ADR81/02 and are provided to assist you in comparing the fuel consumption with other vehicles. The actual fuel consumption you achieve will depend on may factors, including your driving habits, the prevailing conditions and your vehicle's
- 2 Subject to state regulations and towbar design. For further information, please refer to the vehicle owner's manual



Triton GLX 4WD Club Cab / Cab Chassis (Diesel) 2020 MY (Manual)



MECHANICAL

Wheels and Tyres

- · Wheel type: Steel
- · Tyre size: 245/70R16 111S RF
- · Tyre type: All Terrain
- Spare wheel type: Full sizeWheel size (inches): 16 x 7.0J

Engine

- · Size (L): 2.4L

- Fuel tank capacity (L): 75
 Fuel consumption (ADR 81/02 L/100km): 7.9
 Type: 2.4L 4N15 MIVEC DID Intercooled turbo diesel
- CO2 emissions (g/km): 208
- Bore x Stroke (mm): 86.0 x 105.1
- · Displacement (cc): 2442
- Fuel type: Diesel
- Maximum power (kW@rpm): 133kW @ 3500rpm

 Maximum torque (Nm@rpm): 430Nm @ 2500rpm

 Compression ratio: 15.5:1

Transmission

- · Type: Manual
- · Easy select 4WD
- Number of speeds: 6Gear ratio 1st: 4.280
- · 2nd: 2.298
- · 3rd: 1.437
- · 4th: 1.000 · 5th: 0.776
- 6th: 0.651
- · Reverse: 3.959
- · Final drive ratio: 3.692
- · 4WD transfer box High / Low ratio: 1.000 / 2.566

Chassis

- · Front brakes: Ventilated disc
- Rear brakes: 11.6" LT drum
 Front suspension: Double wishbone with coil spring & stabiliser bar
 Rear suspension: Leaf spring Heavy duty
- · Underbody guard (heavy duty)

AUDIO AND MULTIMEDIA

- · USB input: 1
- Speakers: 2
- · Screen size (inches): 6.1
- · CD player
- · Display audio with touchscreen
- · Bluetooth connectivity with voice control & audio streaming

SAFETY, SECURITY AND DRIVER ASSISTANCE

Driver Assistance

- · Cruise control
- · Speed sensitive intermittent windscreen wipers

Seat Belts

· Front seat belt pretensioners

Child Safety

· Power window lock driver control - passenger windows

Airbags

- · Driver & front passenger SRS airbags
- Driver & front passenger side SRS airbags
- · Curtain SRS airbags
- · Driver knee airbag

Security

- · Auto door lock
- · Encrypted engine immobiliser

Active Safety

- · Brake Override System (BOS)
- Trailer Stability Assist (TSA)
 Adjustable speed limiter
- Emergency Stop Signal function (ESS)
 Anti-lock Braking System (ABS)
- Electronic Brakeforce Distribution (EBD)
 Active Stability Control (ASC)
 Active Traction Control (ATC)

- · Hill Start Assist (HSA) · Emergency Brake Assist system (EBA)

COMFORT AND CONVENIENCE

Air Conditioning

- · Manual temperature control
- · Dust and pollen filter
- · Tilt & telescopic steering column
- Multifunction steering wheel controls
 Side and rear window demisters
- · Keyless entry with central door locking
- Auto up/down driver control driver side window
 Accessory socket (12V): 2

INTERIOR

Seating

- · Driver's seat manual adjustment
- Front passenger's seat manual adjustment
- · Fabric seat trim

Storage

- Centre console with storage box and lid
 Door pockets front
- Cup holders: 2
- Bottle holders: 4
 Sunglasses storage
- Seat back pocket driver and passenger
- · Rear floor storage box

Styling

· Vinyl floor covering

EXTERIOR

· Door handles finish: Material black

Rear Body · Cab chassis

Liahts

- · Brake lights: Incandescent
- · Daytime Running Lamps (DRL)
- Headlights high beam: Halogen
 Headlights low beam: Halogen

Door Mirrors

- · Finish: Material black
- · Electric adjustment

- 1 These figures are obtained from controlled laboratory tests conducted by Mitsubishi Motors to Australian Design Rule ADR81/02 and are provided to assist you in comparing the fuel consumption with other vehicles. The actual fuel consumption you achieve will depend on may factors, including your driving habits, the prevailing conditions and your vehicle's
- 2 Subject to state regulations and towbar design. For further information, please refer to the vehicle owner's manual





Triton GLX 4WD Club Cab / Cab Chassis (Diesel) 2020 MY (Manual)



DIMENSIONS AND WEIGHTS

Exterior Dimensions

- · Departure angle (degrees): Dependent on tray fitted
- Turning circle, kerb to kerb (m): 11.8
 Overall height (mm): 1780
- Overall length (mm): Dependent on tray fitted
 Overall width (mm): 1815
 Wheelbase (mm): 3000

- · Ground clearance (mm) minimum, unladen: 205
- Approach angle (degrees): 30.0
 Ramp breakover angle (degrees): 25.0

Weights and Capacities

- · Gross Vehicle Mass (GVM) [kg]: 2900
- Kerb mass (kg): 1775
 Gross Combination Mass (GCM) [kg]: 5785
- Maximum payload (kg): 1125

- Towing capacity unbraked (kg): 750
 Towing capacity braked (kg): 3000
 Towing capacity maximum towball load (kg): 300
 Maximum front axle load (kg): 1260
- Maximum rear axle load (kg): 1840

Interior Dimensions

- · 2nd row head room (mm): 924 · 2nd row shoulder room (mm): 1368
- · Front head room (mm): 1020
- · Front leg room (mm): 1067
- Front shoulder room (mm): 1430 2nd row leg room (mm): 725

Cargo

- · Cargo room width (mm): Dependent on tray fitted
- Cargo room length (mm) all seats up: Dependent on tray fitted
 Cargo body floor height from ground (mm): Dependent on tray fitted
- · Cargo room height (mm): Dependent on tray fitted

Triton available in GLX, GLX ADAS, GLX 4WD DID, GLX+, GLS 4WD, Toby Price Edition 4WD and GLS Premium 4WD

- 1 These figures are obtained from controlled laboratory tests conducted by Mitsubishi Motors to Australian Design Rule ADR81/02 and are provided to assist you in comparing the fuel consumption with other vehicles. The actual fuel consumption you achieve will depend on may factors, including your driving habits, the prevailing conditions and your vehicle's
- 2 Subject to state regulations and towbar design. For further information, please refer to the vehicle owner's manual





Triton GLX 4WD DID 4WD Single Cab / Cab Chassis (Diesel) 2020 MY (Auto)



MECHANICAL

Wheels and Tyres

- · Wheel type: Steel
- · Tyre size: 245/65R17 111S
- Spare wheel type: Full size
- · Wheel size (inches): 17 x 7.5J

Engine

- Size (L): 2.4L
 Fuel tank capacity (L): 75
 Fuel consumption (ADR 81/02 L/100km): 8.6
 Type: 2.4L 4N15 MIVEC DID Intercooled turbo diesel
 CO2 emissions (g/km): 225
 Bore x Stroke (mm): 86.0 x 105.1

- · Displacement (cc): 2442
- Fuel type: Diesel
- · Maximum power (kW@rpm): 133kW @ 3500rpm
- Maximum torque (Nm@rpm): 430Nm @ 2500rpm
- · Compression ratio: 15.5:1

Transmission

- · Type: Automatic · Easy select 4WD
- · Number of speeds: 6
- Gear ratio 1st: 3.600 2nd: 2.090
- 3rd: 1,488
- · 4th: 1,000
- · 5th: 0.687
- · 6th: 0.580
- · Reverse: 3.732
- Final drive ratio: 4.272
 4WD transfer box High / Low ratio: 1.000 / 2.566

Chassis

- · Front brakes: Ventilated disc
- Rear brakes: 11.6" LT drum
- · Front suspension: Double wishbone with coil spring & stabiliser bar
- Rear suspension: Leaf spring Heavy duty
- Underbody guard (heavy duty)

AUDIO AND MULTIMEDIA

- · USB input: 1
- Speakers: 2Screen size (inches): 6.1
- · CD player
- · Display audio with touchscreen
- · Bluetooth connectivity with voice control & audio streaming

SAFETY, SECURITY AND DRIVER ASSISTANCE

Driver Assistance

- · Cruise control
- · Speed sensitive intermittent windscreen wipers

Seat Belts

· Front seat belt pretensioners

Child Safety

- · Power window lock driver control passenger windows
- · Child restraint top tether: 1

Airbags

- · Driver & front passenger SRS airbags
- Driver & front passenger side SRS airbags
- · Curtain SRS airbags
- · Driver knee airbag

Security

- · Auto door lock
- · Encrypted engine immobiliser

Active Safety

- · Brake Override System (BOS)
- Trailer Stability Assist (TSA)
 Adjustable speed limiter
- Emergency Stop Signal function (ESS)
 Anti-lock Braking System (ABS)
- Electronic Brakeforce Distribution (EBD)
 Active Stability Control (ASC)
 Active Traction Control (ATC)
- · Hill Start Assist (HSA)
- · Emergency Brake Assist system (EBA)

COMFORT AND CONVENIENCE

Air Conditioning

- · Manual temperature control
- · Dust and pollen filter
- · Tilt & telescopic steering column
- Multifunction steering wheel controls
 Side and rear window demisters
- · Keyless entry with central door locking
- Auto up/down driver control driver side window
 Accessory socket (12V): 2

INTERIOR

Seating

- · Driver's seat manual adjustment
- Front passenger's seat manual adjustment
- · Fabric seat trim

Storage

- Centre console with storage box and lid
 Door pockets front
- Cup holders: 2
- · Bottle holders: 2

Styling

· Vinyl floor covering

FXTFRIOR

· Door handles finish: Material black

Rear Body

· Cab chassis

Lights

- · Brake lights: Incandescent
- Daytime Running Lamps (DRL)
 Headlights high beam: Halogen
- · Headlights low beam: Halogen

Door Mirrors

- · Finish: Material black
- · Electric adjustment

- 1 These figures are obtained from controlled laboratory tests conducted by Mitsubishi Motors to Australian Design Rule ADR81/02 and are provided to assist you in comparing the fuel consumption with other vehicles. The actual fuel consumption you achieve will depend on may factors, including your driving habits, the prevailing conditions and your vehicle's
- 2 Subject to state regulations and towbar design. For further information, please refer to the vehicle owner's manual





Triton GLX 4WD DID 4WD Single Cab / Cab Chassis (Diesel) 2020 MY (Auto)



DIMENSIONS AND WEIGHTS

Exterior Dimensions

- · Departure angle (degrees): Dependent on tray fitted
- Turning circle, kerb to kerb (m): 11.8
 Overall height (mm): 1785
- Overall length (mm): Dependent on tray fitted
 Overall width (mm): 1815
 Wheelbase (mm): 3000

- · Ground clearance (mm) minimum, unladen: 205
- Approach angle (degrees): 30.0
 Ramp breakover angle (degrees): 25.0

Weights and Capacities

- · Gross Vehicle Mass (GVM) [kg]: 2900
- Kerb mass (kg): 1680
 Gross Combination Mass (GCM) [kg]: 5785
 Maximum payload (kg): 1220

- Towing capacity unbraked (kg): 750
 Towing capacity braked (kg): 3000
 Towing capacity maximum towball load (kg): 300
 Maximum front axle load (kg): 1260
- Maximum rear axle load (kg): 1840

Interior Dimensions

- · Front head room (mm): 1030
- Front leg room (mm): 1067
 Front shoulder room (mm): 1430

Cargo

- · Cargo room width (mm): Dependent on tray fitted
- Cargo room length (mm) all seats up: Dependent on tray fitted
 Cargo body floor height from ground (mm): Dependent on tray fitted
 Cargo room height (mm): Dependent on tray fitted

Triton available in GLX, GLX ADAS, GLX 4WD DID, GLX+, GLS 4WD, Toby Price Edition 4WD and GLS Premium 4WD

- 1 These figures are obtained from controlled laboratory tests conducted by Mitsubishi Motors to Australian Design Rule ADR81/02 and are provided to assist you in comparing the fuel consumption with other vehicles. The actual fuel consumption you achieve will depend on may factors, including your driving habits, the prevailing conditions and your vehicle's
- 2 Subject to state regulations and towbar design. For further information, please refer to the vehicle owner's manual





Triton GLX 4WD DID 4WD Single Cab / Cab Chassis (Diesel) 2020 MY (Manual)



MECHANICAL

Wheels and Tyres

- · Wheel type: Steel
- · Tyre size: 245/65R17 111S
- Spare wheel type: Full size
- · Wheel size (inches): 17 x 7.5J

Engine

- Size (L): 2.4L
 Fuel tank capacity (L): 75
 Fuel consumption (ADR 81/02 L/100km): 7.9
 Type: 2.4L 4N15 MIVEC DID Intercooled turbo diesel
 CO2 emissions (g/km): 208
 Bore x Stroke (mm): 86.0 x 105.1

- · Displacement (cc): 2442
- Fuel type: Diesel
- · Maximum power (kW@rpm): 133kW @ 3500rpm
- Maximum torque (Nm@rpm): 430Nm @ 2500rpm
- · Compression ratio: 15.5:1

Transmission

- · Type: Manual · Easy select 4WD
- · Number of speeds: 6
- Gear ratio 1st: 4.2802nd: 2.298
- · 3rd: 1,437
- · 4th: 1,000
- 5th: 0.776 6th: 0.651
- · Reverse: 3.959
- Final drive ratio: 3.692
 4WD transfer box High / Low ratio: 1.000 / 2.566

Chassis

- · Front brakes: Ventilated disc
- Rear brakes: 11.6" LT drum
- · Front suspension: Double wishbone with coil spring & stabiliser bar
- Rear suspension: Leaf spring Heavy duty
- Underbody guard (heavy duty)

AUDIO AND MULTIMEDIA

- · USB input: 1
- Speakers: 2Screen size (inches): 6.1
- · CD player
- · Display audio with touchscreen
- · Bluetooth connectivity with voice control & audio streaming

SAFETY, SECURITY AND DRIVER ASSISTANCE

Driver Assistance

- · Cruise control
- · Speed sensitive intermittent windscreen wipers

Seat Belts

· Front seat belt pretensioners

Child Safety

- · Power window lock driver control passenger windows
- · Child restraint top tether: 1

Airbags

- · Driver & front passenger SRS airbags
- Driver & front passenger side SRS airbags
- · Curtain SRS airbags
- · Driver knee airbag

Security

- · Auto door lock
- · Encrypted engine immobiliser

Active Safety

- · Brake Override System (BOS)
- Trailer Stability Assist (TSA)
 Adjustable speed limiter
- Emergency Stop Signal function (ESS)
 Anti-lock Braking System (ABS)
- Electronic Brakeforce Distribution (EBD)
 Active Stability Control (ASC)
 Active Traction Control (ATC)

- · Hill Start Assist (HSA) · Emergency Brake Assist system (EBA)

COMFORT AND CONVENIENCE

Air Conditioning

- · Manual temperature control
- · Dust and pollen filter
- · Tilt & telescopic steering column
- Multifunction steering wheel controls
 Side and rear window demisters
- · Keyless entry with central door locking
- Auto up/down driver control driver side window
 Accessory socket (12V): 2

INTERIOR

Seating

- · Driver's seat manual adjustment
- Front passenger's seat manual adjustment
- · Fabric seat trim

Storage

- Centre console with storage box and lid
 Door pockets front
- Cup holders: 2
- · Bottle holders: 2

Styling

· Vinyl floor covering

FXTFRIOR

· Door handles finish: Material black

Rear Body · Cab chassis

Lights

- · Brake lights: Incandescent
- Daytime Running Lamps (DRL): Halogen
 Headlights high beam: Halogen
- · Headlights low beam: Halogen

Door Mirrors

- · Finish: Material black
- · Electric adjustment

- 1 These figures are obtained from controlled laboratory tests conducted by Mitsubishi Motors to Australian Design Rule ADR81/02 and are provided to assist you in comparing the fuel consumption with other vehicles. The actual fuel consumption you achieve will depend on may factors, including your driving habits, the prevailing conditions and your vehicle's
- 2 Subject to state regulations and towbar design. For further information, please refer to the vehicle owner's manual





Triton GLX 4WD DID 4WD Single Cab / Cab Chassis (Diesel) 2020 MY (Manual)



DIMENSIONS AND WEIGHTS

Exterior Dimensions

- · Departure angle (degrees): Dependent on tray fitted
- Turning circle, kerb to kerb (m): 11.8
 Overall height (mm): 1785
- Overall length (mm): Dependent on tray fitted
 Overall width (mm): 1815
 Wheelbase (mm): 3000

- · Ground clearance (mm) minimum, unladen: 205
- Approach angle (degrees): 30.0
 Ramp breakover angle (degrees): 25.0

Weights and Capacities

- · Gross Vehicle Mass (GVM) [kg]: 2900
- Kerb mass (kg): 1680
 Gross Combination Mass (GCM) [kg]: 5785
- Maximum payload (kg): 1220

- Towing capacity unbraked (kg): 750
 Towing capacity braked (kg): 3000
 Towing capacity maximum towball load (kg): 300
 Maximum front axle load (kg): 1260
- Maximum rear axle load (kg): 1840

Interior Dimensions

- · Front head room (mm): 1030
- Front leg room (mm): 1067
 Front shoulder room (mm): 1430

Cargo

- · Cargo room width (mm): Dependent on tray fitted
- Cargo room length (mm) all seats up: Dependent on tray fitted
 Cargo body floor height from ground (mm): Dependent on tray fitted
 Cargo room height (mm): Dependent on tray fitted

Triton available in GLX, GLX ADAS, GLX 4WD DID, GLX+, GLS 4WD, Toby Price Edition 4WD and GLS Premium 4WD

- 1 These figures are obtained from controlled laboratory tests conducted by Mitsubishi Motors to Australian Design Rule ADR81/02 and are provided to assist you in comparing the fuel consumption with other vehicles. The actual fuel consumption you achieve will depend on may factors, including your driving habits, the prevailing conditions and your vehicle's
- 2 Subject to state regulations and towbar design. For further information, please refer to the vehicle owner's manual



Triton GLX ADAS 4WD Double Cab / Pick Up (Diesel) 2020 MY (Auto)



MECHANICAL

Wheels and Tyres

- · Wheel type: Steel
- · Tyre size: 245/70R16 111S RF
- · Tyre type: All Terrain
- Spare wheel type: Full sizeWheel size (inches): 16 x 7.0J

Engine

- · Size (L): 2.4L

- Fuel tank capacity (L): 75
 Fuel consumption (ADR 81/02 L/100km): 8.6
 Type: 2.4L 4N15 MIVEC DID Intercooled turbo diesel
- CO2 emissions (g/km): 225 Bore x Stroke (mm): 86.0 x 105.1
- · Displacement (cc): 2442
- Fuel type: Diesel
- Maximum power (kW@rpm): 133kW @ 3500rpm

 Maximum torque (Nm@rpm): 430Nm @ 2500rpm

 Compression ratio: 15.5:1

Transmission

- · Type: Automatic
- · Manual shift mode
- · Easy select 4WD
- · Number of speeds: 6
- · Gear ratio 1st: 3.600 · 2nd: 2.090
- · 3rd: 1.488 · 4th: 1.000
- · 5th: 0.687
- · 6th: 0.580
- · Reverse: 3.732
- · Final drive ratio: 4.272
- · 4WD transfer box High / Low ratio: 1.000 / 2.566

Chassis

- · Front brakes: Ventilated disc
- · Rear brakes: 11.6" LT drum
- Front suspension: Double wishbone with coil spring & stabiliser bar
- Rear suspension: Leaf spring
- · Underbody guard (heavy duty)

AUDIO AND MULTIMEDIA

- · USB input: 1
- Speakers: 4
- Screen size (inches): 6.1
- · CD player
- · Display audio with touchscreen
- · Bluetooth connectivity with voice control & audio streaming
- AM/FM radio

SAFETY, SECURITY AND DRIVER ASSISTANCE

Driver Assistance

- · Electrochromatic rear view mirror
- Cruise control
- Speed sensitive intermittent windscreen wipers
- · Automatic rain sensing wipers
- · Automatic dusk sensing headlights

Parking Assistance

- · Rear parking sensors
- Rear view camera

Seat Belts

· Front seat belt pretensioners

Child Safety

- · ISO-Fix child seat anchorage: 2 · Child proof rear door locks
- · Power window lock driver control passenger windows
- · Child restraint top tether: 2

Airbags

- · Driver & front passenger SRS airbags
- Driver & front passenger side SRS airbags
- Curtain SRS airbags
- · Driver knee airbag

Security

- · Auto door lock
- · Encrypted engine immobiliser

Active Safety

- · Brake Override System (BOS)
- Trailer Stability Assist (TSA)Adjustable speed limiter

- Adjustable speed lifflited
 Emergency Stop Signal function (ESS)
 Lane Departure Warning (LDW)
 Forward Collision Mitigation system (FCM) with pedestrian detection
 Anti-lock Braking System (ABS)
- Electronic Brakeforce Distribution (EBD)
- Active Stability Control (ASC)Active Traction Control (ATC)
- · Hill Start Assist (HSA)
- · Emergency Brake Assist system (EBA)

COMFORT AND CONVENIENCE

Air Conditioning

- · Manual temperature control
- Dust and pollen filter
- · Tilt & telescopic steering column
- · Multifunction steering wheel controls
- · Side and rear window demisters
- Keyless entry with central door locking
 Auto up/down driver control driver side window
- · Accessory socket (12V): 2

INTERIOR

Seating

- · Driver's seat manual adjustment
- · Front passenger's seat manual adjustment
- · Fabric seat trim
- · 2nd row centre armrest with cupholders

Storage

- · Centre console with storage box and lid
- · Door pockets front Cup holders: 4
- · Bottle holders: 4
- Sunglasses storageSeat back pocket driver and passenger

Styling

· Vinyl floor covering

EXTERIOR

· Door handles finish: Material black

Rear Body

- · Rear step bumper: Silver
- Tray tie-down points: 6Rear window guard

- 1 These figures are obtained from controlled laboratory tests conducted by Mitsubishi Motors to Australian Design Rule ADR81/02 and are provided to assist you in comparing the fuel consumption with other vehicles. The actual fuel consumption you achieve will depend on may factors, including your driving habits, the prevailing conditions and your vehicle's
- 2 Subject to state regulations and towbar design. For further information, please refer to the vehicle owner's manual





Triton GLX ADAS 4WD Double Cab / Pick Up (Diesel) 2020 MY (Auto)



Lights

- Brake lights: LED
 Daytime Running Lamps (DRL): Halogen
 Headlights high beam: Halogen
- · Headlights low beam: Halogen

Door Mirrors

- · Finish: Material black
- · Electric adjustment

DIMENSIONS AND WEIGHTS

Exterior Dimensions

- · Departure angle (degrees): 22.0
- Turning circle, kerb to kerb (m): 11.8
 Overall height (mm): 1780
 Overall length (mm): 5305

- · Overall width (mm): 1815
- Wheelbase (mm): 3000
 Ground clearance (mm) minimum, unladen: 205
- Approach angle (degrees): 30.0
- Ramp breakover angle (degrees): 25.0

Weights and Capacities

- · Gross Vehicle Mass (GVM) [kg]: 2900 · Kerb mass (kg): 1955
- · Gross Combination Mass (GCM) [kg]: 5885

- Maximum payload (kg): 945
 Towing capacity unbraked (kg): 750
 Towing capacity braked (kg): 3100
 Towing capacity maximum towball load (kg): 310
- Maximum front axle load (kg): 1260
 Maximum rear axle load (kg): 1840

Interior Dimensions

- · 2nd row head room (mm): 970
- 2nd row shoulder room (mm): 1390
- Front head room (mm): 1020Front leg room (mm): 1067Front shoulder room (mm): 1430
- · 2nd row leg room (mm): 860

Cargo

- Cargo room width (mm): 1470
 Width between wheel arches (mm): 1085
 Cargo room length (mm) all seats up: 1520
- Cargo body floor height from ground (mm): 850 Cargo room height (mm): 475

Triton available in GLX, GLX ADAS, GLX 4WD DID, GLX+, GLS 4WD, Toby Price Edition 4WD and GLS Premium 4WD

- 1 These figures are obtained from controlled laboratory tests conducted by Mitsubishi Motors to Australian Design Rule ADR81/02 and are provided to assist you in comparing the fuel consumption with other vehicles. The actual fuel consumption you achieve will depend on may factors, including your driving habits, the prevailing conditions and your vehicle's
- 2 Subject to state regulations and towbar design. For further information, please refer to the vehicle owner's manual



Triton GLX ADAS 4WD Double Cab / Pick Up (Diesel) 2020 MY (Manual)



MECHANICAL

Wheels and Tyres

- · Wheel type: Steel
- · Tyre size: 245/70R16 111S RF
- · Tyre type: All Terrain
- Spare wheel type: Full sizeWheel size (inches): 16 x 7.0J

Engine

- · Size (L): 2.4L

- Fuel tank capacity (L): 75
 Fuel consumption (ADR 81/02 L/100km): 7.9
 Type: 2.4L 4N15 MIVEC DID Intercooled turbo diesel
- CO2 emissions (g/km): 208
- Bore x Stroke (mm): 86.0 x 105.1
- · Displacement (cc): 2442
- Fuel type: Diesel
- Maximum power (kW@rpm): 133kW @ 3500rpm

 Maximum torque (Nm@rpm): 430Nm @ 2500rpm

 Compression ratio: 15.5:1

Transmission

- · Type: Manual
- · Easy select 4WD
- Number of speeds: 6Gear ratio 1st: 4.280
- · 2nd: 2.298
- · 3rd: 1.437
- · 4th: 1.000 · 5th: 0.776
- · 6th: 0.651
- · Reverse: 3.959
- · Final drive ratio: 3.692
- · 4WD transfer box High / Low ratio: 1.000 / 2.566

Chassis

- · Front brakes: Ventilated disc
- Rear brakes: 11.6" LT drum
 Front suspension: Double wishbone with coil spring & stabiliser bar
- · Rear suspension: Leaf spring
- · Underbody guard (heavy duty)

AUDIO AND MULTIMEDIA

- · USB input: 1
- Speakers: 4
- · Screen size (inches): 6.1
- · CD player
- · Display audio with touchscreen
- · Bluetooth connectivity with voice control & audio streaming

SAFETY, SECURITY AND DRIVER ASSISTANCE

Driver Assistance

- · Electrochromatic rear view mirror
- · Cruise control
- · Speed sensitive intermittent windscreen wipers
- Automatic rain sensing wipers
 Automatic dusk sensing headlights

Parking Assistance

- Rear parking sensorsRear view camera

Seat Belts

· Front seat belt pretensioners

Child Safety

- · ISO-Fix child seat anchorage: 2 · Child proof rear door locks
- · Power window lock driver control passenger windows
- · Child restraint top tether: 2

Airbags

- · Driver & front passenger SRS airbags
- Driver & front passenger side SRS airbags
- Curtain SRS airbags
- · Driver knee airbag

Security

- · Auto door lock
- · Encrypted engine immobiliser

Active Safety

- · Brake Override System (BOS)
- Trailer Stability Assist (TSA)Adjustable speed limiter

- Adjustable speed lifflited
 Emergency Stop Signal function (ESS)
 Lane Departure Warning (LDW)
 Forward Collision Mitigation system (FCM) with pedestrian detection
 Anti-lock Braking System (ABS)
- Electronic Brakeforce Distribution (EBD)
- Active Stability Control (ASC)Active Traction Control (ATC)
- · Hill Start Assist (HSA)
- · Emergency Brake Assist system (EBA)

COMFORT AND CONVENIENCE

Air Conditioning

- · Manual temperature control
- Dust and pollen filter
- · Tilt & telescopic steering column
- · Multifunction steering wheel controls
- · Side and rear window demisters
- Keyless entry with central door locking
 Auto up/down driver control driver side window
- · Accessory socket (12V): 2

INTERIOR

Seating

- · Driver's seat manual adjustment
- · Front passenger's seat manual adjustment
- · Fabric seat trim
- · 2nd row centre armrest with cupholders

Storage

- · Centre console with storage box and lid
- · Door pockets front
- Cup holders: 4 · Bottle holders: 4
- Sunglasses storageSeat back pocket driver and passenger

Styling

· Vinyl floor covering

EXTERIOR

· Door handles finish: Material black

Rear Body

- · Rear step bumper: Silver
- Tray tie-down points: 6Rear window guard

- 1 These figures are obtained from controlled laboratory tests conducted by Mitsubishi Motors to Australian Design Rule ADR81/02 and are provided to assist you in comparing the fuel consumption with other vehicles. The actual fuel consumption you achieve will depend on may factors, including your driving habits, the prevailing conditions and your vehicle's
- 2 Subject to state regulations and towbar design. For further information, please refer to the vehicle owner's manual





Triton GLX ADAS 4WD Double Cab / Pick Up (Diesel) 2020 MY (Manual)



Lights

- Brake lights: LED
 Daytime Running Lamps (DRL): Halogen
 Headlights high beam: Halogen

- Fog lights (front): Halogen
 Headlights low beam: Halogen

Door Mirrors

· Electric adjustment

DIMENSIONS AND WEIGHTS

Exterior Dimensions

- · Departure angle (degrees): 22.0
- Turning circle, kerb to kerb (m): 11.8
 Overall height (mm): 1780
 Overall length (mm): 5305

- · Overall width (mm): 1815
- Wheelbase (mm): 3000
 Ground clearance (mm) minimum, unladen: 205
- Approach angle (degrees): 30.0
- Ramp breakover angle (degrees): 25.0

Weights and Capacities

- · Gross Vehicle Mass (GVM) [kg]: 2900 · Kerb mass (kg): 1950
- · Gross Combination Mass (GCM) [kg]: 5885

- Maximum payload (kg): 950
 Towing capacity unbraked (kg): 750
 Towing capacity braked (kg): 3100
 Towing capacity maximum towball load (kg): 310
- Maximum front axle load (kg): 1260
 Maximum rear axle load (kg): 1840

Interior Dimensions

- · 2nd row head room (mm): 970
- · 2nd row shoulder room (mm): 1390

- Front head room (mm): 1020Front leg room (mm): 1067Front shoulder room (mm): 1430
- · 2nd row leg room (mm): 860

Cargo

- Cargo room width (mm): 1470
 Width between wheel arches (mm): 1085
 Cargo room length (mm) all seats up: 1520
- Cargo body floor height from ground (mm): 850 Cargo room height (mm): 475

Triton available in GLX, GLX ADAS, GLX 4WD DID, GLX+, GLS 4WD, Toby Price Edition 4WD and GLS Premium 4WD

- 1 These figures are obtained from controlled laboratory tests conducted by Mitsubishi Motors to Australian Design Rule ADR81/02 and are provided to assist you in comparing the fuel consumption with other vehicles. The actual fuel consumption you achieve will depend on may factors, including your driving habits, the prevailing conditions and your vehicle's
- 2 Subject to state regulations and towbar design. For further information, please refer to the vehicle owner's manual



Triton GLX ADAS 4WD Double Cab / Cab Chassis (Diesel) 2020 MY (Auto)



MECHANICAL

Wheels and Tyres

- · Wheel type: Steel
- · Tyre size: 245/70R16 111S RF
- · Tyre type: All Terrain
- Spare wheel type: Full sizeWheel size (inches): 16 x 7.0J

Engine

- · Size (L): 2.4L

- Fuel tank capacity (L): 75
 Fuel consumption (ADR 81/02 L/100km): 8.6
 Type: 2.4L 4N15 MIVEC DID Intercooled turbo diesel
- CO2 emissions (g/km): 225
- Bore x Stroke (mm): 86.0 x 105.1
- · Displacement (cc): 2442
- Fuel type: Diesel
- Maximum power (kW@rpm): 133kW @ 3500rpm

 Maximum torque (Nm@rpm): 430Nm @ 2500rpm

 Compression ratio: 15.5:1

Transmission

- · Type: Automatic
- · Manual shift mode
- · Easy select 4WD · Number of speeds: 6
- · Gear ratio 1st: 3.600 · 2nd: 2.090
- · 3rd: 1.488 · 4th: 1,000
- · 5th: 0.687
- · 6th: 0.580
- · Reverse: 3.732
- · Final drive ratio: 4.272
- · 4WD transfer box High / Low ratio: 1.000 / 2.566

Chassis

- · Front brakes: Ventilated disc
- · Rear brakes: 11 6" LT drum
- Front suspension: Double wishbone with coil spring & stabiliser bar
- Rear suspension: Leaf spring Heavy duty
- Underbody guard (heavy duty)

AUDIO AND MULTIMEDIA

- · USB input: 1
- Speakers: 4
- Screen size (inches): 6.1
- · CD player
- · Display audio with touchscreen
- · Bluetooth connectivity with voice control & audio streaming
- AM/FM radio

SAFETY, SECURITY AND DRIVER ASSISTANCE

Driver Assistance

- · Electrochromatic rear view mirror
- Cruise control
- Speed sensitive intermittent windscreen wipers
- · Automatic rain sensing wipers
- · Automatic dusk sensing headlights

Seat Relts

· Front seat belt pretensioners

Child Safety

- · ISO-Fix child seat anchorage: 2
- Child proof rear door locks
- Power window lock driver control passenger windows
- · Child restraint top tether: 2

Airbags

- Driver & front passenger SRS airbagsDriver & front passenger side SRS airbags
- · Curtain SRS airbags
- · Driver knee airbag

Security

- · Auto door lock
- · Encrypted engine immobiliser

Active Safety

- · Brake Override System (BOS)
- Trailer Stability Assist (TSA)
 Adjustable speed limiter
- Emergency Stop Signal function (ESS)
- Lane Departure Warning (LDW)
 Forward Collision Mitigation system (FCM) with pedestrian detection
- Anti-lock Braking System (ABS)
- · Electronic Brakeforce Distribution (EBD)
- · Active Stability Control (ASC)
- · Active Traction Control (ATC)
- · Hill Start Assist (HSA)
- · Emergency Brake Assist system (EBA)

COMFORT AND CONVENIENCE

Air Conditioning

- · Manual temperature control
- · Dust and pollen filter
- Tilt & telescopic steering columnMultifunction steering wheel controls
- · Side and rear window demisters
- · Keyless entry with central door locking · Auto up/down driver control - driver side window
- · Accessory socket (12V): 2
- **INTERIOR**

Seating

- · Driver's seat manual adjustment
- · Front passenger's seat manual adjustment
- · Fabric seat trim
- · 2nd row centre armrest with cupholders

Storage

- Centre console with storage box and lid
 Door pockets front
- Cup holders: 4
- · Bottle holders: 4 Sunglasses storage
- · Seat back pocket driver and passenger

Styling

· Vinyl floor covering

EXTERIOR

· Door handles finish: Material black

Rear Body

· Cab chassis

- · Brake lights: Incandescent
- Daytime Running Lamps (DRL): Halogen
 Headlights high beam: Halogen
- Fog lights (front): HalogenHeadlights low beam: Halogen

- 1 These figures are obtained from controlled laboratory tests conducted by Mitsubishi Motors to Australian Design Rule ADR81/02 and are provided to assist you in comparing the fuel consumption with other vehicles. The actual fuel consumption you achieve will depend on may factors, including your driving habits, the prevailing conditions and your vehicle's
- 2 Subject to state regulations and towbar design. For further information, please refer to the vehicle owner's manual





Triton GLX ADAS 4WD Double Cab / Cab Chassis (Diesel) 2020 MY (Auto)



Door Mirrors

- · Finish: Material black
- · Electric adjustment

DIMENSIONS AND WEIGHTS

Exterior Dimensions

- · Departure angle (degrees): Dependent on tray fitted

- Turning circle, kerb to kerb (m): 11.8
 Overall height (mm): 1780
 Overall length (mm): Dependent on tray fitted
- · Overall width (mm): 1815
- Wheelbase (mm): 3000
 Ground clearance (mm) minimum, unladen: 205
- Approach angle (degrees): 30.0
- Ramp breakover angle (degrees): 24.5

Weights and Capacities

- · Gross Vehicle Mass (GVM) [kg]: 2900 · Kerb mass (kg): 1815
- Gross Combination Mass (GCM) [kg]: 5885

- Maximum payload (kg): 1085
 Towing capacity unbraked (kg): 750
 Towing capacity braked (kg): 3100
 Towing capacity maximum towball load (kg): 310
- Maximum front axle load (kg): 1260
 Maximum rear axle load (kg): 1840

Interior Dimensions

- · 2nd row head room (mm): 970
- · 2nd row shoulder room (mm): 1390

- Front head room (mm): 1020
 Front leg room (mm): 1067
 Front shoulder room (mm): 1430
- · 2nd row leg room (mm): 860

Cargo

- Cargo room width (mm): Dependent on tray fitted
 Cargo room length (mm) all seats up: Dependent on tray fitted
 Cargo body floor height from ground (mm): Dependent on tray fitted
- · Cargo room height (mm): Dependent on tray fitted

Triton available in GLX, GLX ADAS, GLX 4WD DID, GLX+, GLS 4WD, Toby Price Edition 4WD and GLS Premium 4WD

- 1 These figures are obtained from controlled laboratory tests conducted by Mitsubishi Motors to Australian Design Rule ADR81/02 and are provided to assist you in comparing the fuel consumption with other vehicles. The actual fuel consumption you achieve will depend on may factors, including your driving habits, the prevailing conditions and your vehicle's
- 2 Subject to state regulations and towbar design. For further information, please refer to the vehicle owner's manual



Triton GLX ADAS 4WD Club Cab / Cab Chassis (Diesel) 2020 MY (Auto)



MECHANICAL

Wheels and Tyres

- · Wheel type: Steel
- · Tyre size: 245/70R16 111S RF
- · Tyre type: All Terrain
- Spare wheel type: Full sizeWheel size (inches): 16 x 7.0J

Engine

- · Size (L): 2.4L

- Fuel tank capacity (L): 75
 Fuel consumption (ADR 81/02 L/100km): 8.6
 Type: 2.4L 4N15 MIVEC DID Intercooled turbo diesel
- CO2 emissions (g/km): 225 Bore x Stroke (mm): 86.0 x 105.1
- · Displacement (cc): 2442
- Fuel type: Diesel
- Maximum power (kW@rpm): 133kW @ 3500rpm

 Maximum torque (Nm@rpm): 430Nm @ 2500rpm

 Compression ratio: 15.5:1

Transmission

- · Type: Automatic
- · Manual shift mode
- · Easy select 4WD · Number of speeds: 6
- · Gear ratio 1st: 3.600
- · 2nd: 2.090
- · 3rd: 1,488 · 4th: 1,000
- · 5th: 0.687
- · 6th: 0.580
- · Reverse: 3.732
- · Final drive ratio: 4.272
- · 4WD transfer box High / Low ratio: 1.000 / 2.566

Chassis

- · Front brakes: Ventilated disc
- · Rear brakes: 11 6" LT drum
- Front suspension: Double wishbone with coil spring & stabiliser bar
- Rear suspension: Leaf spring Heavy duty
- Underbody guard (heavy duty)

AUDIO AND MULTIMEDIA

- · USB input: 1
- Speakers: 4
- Screen size (inches): 6.1
- · CD player
- · Display audio with touchscreen
- · Bluetooth connectivity with voice control & audio streaming
- AM/FM radio

SAFETY, SECURITY AND DRIVER ASSISTANCE

Driver Assistance

- · Electrochromatic rear view mirror
- Cruise control
- Speed sensitive intermittent windscreen wipers
- · Automatic rain sensing wipers
- · Automatic dusk sensing headlights

Seat Relts

· Front seat belt pretensioners

Child Safety

· Power window lock driver control - passenger windows

Airbags

- Driver & front passenger SRS airbagsDriver & front passenger side SRS airbags
- · Curtain SRS airbags
- · Driver knee airbag

Security

- · Auto door lock
- · Encrypted engine immobiliser

Active Safety

- · Brake Override System (BOS)
- Trailer Stability Assist (TSA)
 Adjustable speed limiter
- Emergency Stop Signal function (ESS)

- Lane Departure Warning (LDW)
 Forward Collision Mitigation system (FCM) with pedestrian detection
- Anti-lock Braking System (ABS)
- · Electronic Brakeforce Distribution (EBD)
- · Active Stability Control (ASC)
- · Active Traction Control (ATC)
- · Hill Start Assist (HSA)
- · Emergency Brake Assist system (EBA)

COMFORT AND CONVENIENCE

Air Conditioning

- · Manual temperature control
- · Dust and pollen filter
- Tilt & telescopic steering columnMultifunction steering wheel controls
- · Side and rear window demisters
- · Keyless entry with central door locking
- · Auto up/down driver control driver side window
- · Accessory socket (12V): 2

INTERIOR

Seating

- · Driver's seat manual adjustment
- · Front passenger's seat manual adjustment
- · Fabric seat trim

Storage

- · Centre console with storage box and lid
- Door pockets frontCup holders: 2
- Bottle holders: 4
- Sunglasses storage
 Seat back pocket driver and passenger
 Rear floor storage box

Styling

· Vinyl floor covering

EXTERIOR

· Door handles finish: Material black

Rear Body

· Cab chassis

- · Brake lights: Incandescent
- Daytime Running Lamps (DRL): Halogen
 Headlights high beam: Halogen

- Fog lights (front): HalogenHeadlights low beam: Halogen

- 1 These figures are obtained from controlled laboratory tests conducted by Mitsubishi Motors to Australian Design Rule ADR81/02 and are provided to assist you in comparing the fuel consumption with other vehicles. The actual fuel consumption you achieve will depend on may factors, including your driving habits, the prevailing conditions and your vehicle's
- 2 Subject to state regulations and towbar design. For further information, please refer to the vehicle owner's manual





Triton GLX ADAS 4WD Club Cab / Cab Chassis (Diesel) 2020 MY (Auto)



Door Mirrors

- · Finish: Material black
- · Electric adjustment

DIMENSIONS AND WEIGHTS

Exterior Dimensions

- · Departure angle (degrees): Dependent on tray fitted

- Turning circle, kerb to kerb (m): 11.8
 Overall height (mm): 1780
 Overall length (mm): Dependent on tray fitted
- · Overall width (mm): 1815
- Wheelbase (mm): 3000
 Ground clearance (mm) minimum, unladen: 205
- Approach angle (degrees): 30.0
- Ramp breakover angle (degrees): 25.0

Weights and Capacities

- · Gross Vehicle Mass (GVM) [kg]: 2900 · Kerb mass (kg): 1780
- Gross Combination Mass (GCM) [kg]: 5785

- Maximum payload (kg): 1120
 Towing capacity unbraked (kg): 750
 Towing capacity braked (kg): 3000
 Towing capacity maximum towball load (kg): 300
- Maximum front axle load (kg): 1260
 Maximum rear axle load (kg): 1840

Interior Dimensions

- · 2nd row head room (mm): 924
- · 2nd row shoulder room (mm): 1368

- Front head room (mm): 1020
 Front leg room (mm): 1067
 Front shoulder room (mm): 1430
- · 2nd row leg room (mm): 725

Cargo

- Cargo room width (mm): Dependent on tray fitted
 Cargo room length (mm) all seats up: Dependent on tray fitted
 Cargo body floor height from ground (mm): Dependent on tray fitted
- · Cargo room height (mm): Dependent on tray fitted

Triton available in GLX, GLX ADAS, GLX 4WD DID, GLX+, GLS 4WD, Toby Price Edition 4WD and GLS Premium 4WD

- 1 These figures are obtained from controlled laboratory tests conducted by Mitsubishi Motors to Australian Design Rule ADR81/02 and are provided to assist you in comparing the fuel consumption with other vehicles. The actual fuel consumption you achieve will depend on may factors, including your driving habits, the prevailing conditions and your vehicle's
- 2 Subject to state regulations and towbar design. For further information, please refer to the vehicle owner's manual



Triton GLX+ 4WD Double Cab / Pick Up (Diesel) 2020 MY (Auto)



MECHANICAL

Wheels and Tyres

- · Wheel type: Alloy
- · Tyre size: 245/70R16 111S RF
- · Tyre type: All Terrain
- Spare wheel type: Full size Steel
 Wheel size (inches): 16 x 7.0J

Engine

- · Size (L): 2.4L

- Fuel tank capacity (L): 75
 Fuel consumption (ADR 81/02 L/100km): 8.6
 Type: 2.4L 4N15 MIVEC DID Intercooled turbo diesel
- CO2 emissions (g/km): 225
- Bore x Stroke (mm): 86.0 x 105.1
- · Displacement (cc): 2442
- Fuel type: Diesel
- Maximum power (kW@rpm): 133kW @ 3500rpm

 Maximum torque (Nm@rpm): 430Nm @ 2500rpm

 Compression ratio: 15.5:1

Transmission

- · Type: Automatic
- · Manual shift mode
- Easy select 4WDRear differential lock
- · Number of speeds: 6
- · Gear ratio 1st: 3.600
- · 2nd: 2.090 · 3rd: 1.488
- · 4th: 1.000
- · 5th: 0.687 · 6th: 0.580
- · Reverse: 3.732
- · Final drive ratio: 4.272
- · 4WD transfer box High / Low ratio: 1.000 / 2.566

Chassis

- Front brakes: Ventilated disc
 Rear brakes: 11.6" LT drum
- · Front suspension: Double wishbone with coil spring & stabiliser bar
- Rear suspension: Leaf springUnderbody guard (heavy duty)

AUDIO AND MULTIMEDIA

- · USB input: 2
- · Smartphone link Display Audio (SDA) with touch screen
- Android AutoApple CarPlay
- Speakers: 4
- · Screen size (inches): 7.0
- · Digital Audio Broadcast (DAB) radio
- · Bluetooth connectivity with voice control & audio streaming
- · HDMI input: 1
- · AM/FM radio

SAFETY, SECURITY AND DRIVER ASSISTANCE

Driver Assistance

- · Electrochromatic rear view mirror
- Cruise control
- Speed sensitive intermittent windscreen wipers
- Automatic rain sensing wipers
 Automatic dusk sensing headlights

Parking Assistance

- · Rear parking sensors
- Rear view camera

Seat Belts

· Front seat belt pretensioners

Child Safety

- · ISO-Fix child seat anchorage: 2
- · Child proof rear door locks
- · Power window lock driver control passenger windows
- · Child restraint top tether: 2

Airbags

- · Driver & front passenger SRS airbags
- · Driver & front passenger side SRS airbags
- · Curtain SRS airbags
- · Driver knee airbag

Security

- · Auto door lock
- · Encrypted engine immobiliser

Active Safety

- Brake Override System (BOS)
 Trailer Stability Assist (TSA)
 Adjustable speed limiter

- Emergency Stop Signal function (ESS)
 Lane Departure Warning (LDW)
 Forward Collision Mitigation system (FCM) with pedestrian detection
- Anti-lock Braking System (ABS)
- Electronic Brakeforce Distribution (EBD)
 Active Stability Control (ASC)
 Active Traction Control (ATC)
- · Hill Start Assist (HSA)
- · Emergency Brake Assist system (EBA)

COMFORT AND CONVENIENCE

Air Conditioning

- · Climate control (No of zones): 1
- · Roof mounted air circulator
- · Dust and pollen filter
- Tilt & telescopic steering column
 Multifunction steering wheel controls
 Side and rear window demisters
- · Keyless entry with central door locking
- Auto up/down driver control driver side window
 Accessory socket (12V): 2

INTERIOR

Seating

- · Driver's seat manual adjustment
- Front passenger's seat manual adjustment
- · Fabric seat trim
- · 2nd row centre armrest with cupholders

Storage

- · Centre console with storage box and lid
- Door pockets front
- · Cup holders: 4 · Bottle holders: 4
- Sunglasses storage
- · Seat back pocket driver and passenger

Styling

- · Leather bound park brake
- · Vinyl floor covering

EXTERIOR

- · Door handles finish: Material black
- · Side steps: Silver

- 1 These figures are obtained from controlled laboratory tests conducted by Mitsubishi Motors to Australian Design Rule ADR81/02 and are provided to assist you in comparing the fuel consumption with other vehicles. The actual fuel consumption you achieve will depend on may factors, including your driving habits, the prevailing conditions and your vehicle's
- 2 Subject to state regulations and towbar design. For further information, please refer to the vehicle owner's manual





Triton GLX+ 4WD Double Cab / Pick Up (Diesel) 2020 MY (Auto)



Rear Body

- Rear step bumper: Silver
 Tray tie-down points: 6

Lights

- · Brake lights: LED
- Daytime Running Lamps (DRL): Halogen
 Headlights high beam: Halogen
- Fog lights (front): Halogen
- · Headlights low beam: Halogen

Door Mirrors

- · Finish: Material black
- · Electric adjustment

DIMENSIONS AND WEIGHTS

Exterior Dimensions

- · Departure angle (degrees): 22.0
- Turning circle, kerb to kerb (m): 11.8

 Overall height (mm): 1780

 Overall length (mm): 5305

 Overall width (mm): 1815

- · Wheelbase (mm): 3000
- Ground clearance (mm) minimum, unladen: 205
 Approach angle (degrees): 30.0
 Ramp breakover angle (degrees): 24.0

Weights and Capacities

- · Gross Vehicle Mass (GVM) [kg]: 2900
- Kerb mass (kg): 1955
 Gross Combination Mass (GCM) [kg]: 5885
- Maximum payload (kg): 945

- Towing capacity unbraked (kg): 750
 Towing capacity braked (kg): 3100
 Towing capacity maximum towball load (kg): 310
- Maximum front axle load (kg): 1260
 Maximum rear axle load (kg): 1840

Interior Dimensions

- · 2nd row head room (mm): 970
- · 2nd row shoulder room (mm): 1390 · Front head room (mm): 1020
- Front leg room (mm): 1067
 Front shoulder room (mm): 1430
- · 2nd row leg room (mm): 860

Cargo

- · Cargo room width (mm): 1470
- Width between wheel arches (mm): 1085
 Cargo room length (mm) all seats up: 1520
 Cargo body floor height from ground (mm): 850
- · Cargo room height (mm): 475

Triton available in GLX, GLX ADAS, GLX 4WD DID, GLX+, GLS 4WD, Toby Price Edition 4WD and GLS Premium 4WD

- 1 These figures are obtained from controlled laboratory tests conducted by Mitsubishi Motors to Australian Design Rule ADR81/02 and are provided to assist you in comparing the fuel consumption with other vehicles. The actual fuel consumption you achieve will depend on may factors, including your driving habits, the prevailing conditions and your vehicle's
- 2 Subject to state regulations and towbar design. For further information, please refer to the vehicle owner's manual



Triton GLX+ 4WD Double Cab / Pick Up (Diesel) 2020 MY (Manual)



MECHANICAL

Wheels and Tyres

- · Wheel type: Alloy
- · Tyre size: 245/70R16 111S RF
- · Tyre type: All Terrain
- Spare wheel type: Full size Steel
 Wheel size (inches): 16 x 7.0J

Engine

- · Size (L): 2.4L

- Fuel tank capacity (L): 75
 Fuel consumption (ADR 81/02 L/100km): 7.9
 Type: 2.4L 4N15 MIVEC DID Intercooled turbo diesel
- CO2 emissions (g/km): 208 Bore x Stroke (mm): 86.0 x 105.1
- · Displacement (cc): 2442
- Fuel type: Diesel
- Maximum power (kW@rpm): 133kW @ 3500rpm

 Maximum torque (Nm@rpm): 430Nm @ 2500rpm

 Compression ratio: 15.5:1

Transmission

- · Type: Manual
- · Easy select 4WD
- · Rear differential lock
- Number of speeds: 6
- · Gear ratio 1st: 4.280
- · 2nd: 2.298
- · 3rd: 1.437 · 4th: 1.000
- · 5th: 0.776
- · 6th: 0.651
- · Reverse: 3.959
- · Final drive ratio: 3.692 · 4WD transfer box - High / Low ratio: 1.000 / 2.566

Chassis

- · Front brakes: Ventilated disc
- · Rear brakes: 11.6" LT drum
- Front suspension: Double wishbone with coil spring & stabiliser bar
- Rear suspension: Leaf spring
- · Underbody guard (heavy duty)

AUDIO AND MULTIMEDIA

- · USB input: 2
- Smartphone link Display Audio (SDA) with touch screen
- Android Auto
- Apple CarPlaySpeakers: 4
- Screen size (inches): 7.0
- Digital Audio Broadcast (DAB) radio
- · Bluetooth connectivity with voice control & audio streaming
- HDMI input: 1
- · AM/FM radio

SAFETY, SECURITY AND DRIVER ASSISTANCE

Driver Assistance

- · Electrochromatic rear view mirror
- · Cruise control
- · Speed sensitive intermittent windscreen wipers
- · Automatic rain sensing wipers
- · Automatic dusk sensing headlights

Parking Assistance

- · Rear parking sensors
- · Rear view camera

Seat Belts

· Front seat belt pretensioners

Child Safety

- ISO-Fix child seat anchorage
 Child proof rear door locks
- · Power window lock driver control passenger windows
- · Child restraint top tether

Airbags

- · Driver & front passenger SRS airbags
- Driver & front passenger side SRS airbags
- Curtain SRS airbags
- · Driver knee airbag

Security

- · Auto door lock
- · Encrypted engine immobiliser

Active Safety

- · Brake Override System (BOS)
- Trailer Stability Assist (TSA)Adjustable speed limiter

- Adjustable speed lifflited
 Emergency Stop Signal function (ESS)
 Lane Departure Warning (LDW)
 Forward Collision Mitigation system (FCM) with pedestrian detection
 Anti-lock Braking System (ABS)
- · Electronic Brakeforce Distribution (EBD)
- Active Stability Control (ASC)Active Traction Control (ATC)
- · Hill Start Assist (HSA)
- · Emergency Brake Assist system (EBA)

COMFORT AND CONVENIENCE

Air Conditioning

- · Climate control (No of zones): 1
- Roof mounted air circulator
- · Dust and pollen filter
- · Tilt & telescopic steering column
- Multifunction steering wheel controls
 Side and rear window demisters
- Keyless entry with central door locking
- · Auto up/down driver control driver side window
- · Accessory socket (12V): 2

INTERIOR

Seating

- · Driver's seat manual adjustment
- Front passenger's seat manual adjustment
- Fabric seat trim
- · 2nd row centre armrest with cupholders

Storage

- · Centre console with storage box and lid
- Door pockets front
- · Cup holders: 4
- Bottle holders: 4
 Sunglasses storage
- · Seat back pocket driver and passenger

Styling

- · Leather bound park brake
- · Vinyl floor covering

EXTERIOR

- · Door handles finish: Material black
- · Side steps: Silver



- 1 These figures are obtained from controlled laboratory tests conducted by Mitsubishi Motors to Australian Design Rule ADR81/02 and are provided to assist you in comparing the fuel consumption with other vehicles. The actual fuel consumption you achieve will depend on may factors, including your driving habits, the prevailing conditions and your vehicle's
- 2 Subject to state regulations and towbar design. For further information, please refer to the vehicle owner's manual





Triton GLX+ 4WD Double Cab / Pick Up (Diesel) 2020 MY (Manual)



Rear Body

- Rear step bumper: Silver
 Tray tie-down points: 6

Lights

- · Brake lights: LED
- Daytime Running Lamps (DRL): Halogen
 Headlights high beam: Halogen
- Fog lights (front): Halogen
- · Headlights low beam: Halogen

Door Mirrors

- · Finish: Material black
- · Electric adjustment

DIMENSIONS AND WEIGHTS

Exterior Dimensions

- · Departure angle (degrees): 22.0
- Turning circle, kerb to kerb (m): 11.8

 Overall height (mm): 1780

 Overall length (mm): 5305

 Overall width (mm): 1815

- · Wheelbase (mm): 3000
- Ground clearance (mm) minimum, unladen: 205
 Approach angle (degrees): 30.0
 Ramp breakover angle (degrees): 24.0

Weights and Capacities

- · Gross Vehicle Mass (GVM) [kg]: 2900
- Kerb mass (kg): 1955
 Gross Combination Mass (GCM) [kg]: 5885
- Maximum payload (kg): 945

- Towing capacity unbraked (kg): 750
 Towing capacity braked (kg): 3100
 Towing capacity maximum towball load (kg): 310
- Maximum front axle load (kg): 1260
 Maximum rear axle load (kg): 1840

Interior Dimensions

- · 2nd row head room (mm): 970
- · 2nd row shoulder room (mm): 1390 · Front head room (mm): 1020
- Front leg room (mm): 1067
 Front shoulder room (mm): 1430
- · 2nd row leg room (mm): 860

Cargo

- · Cargo room width (mm): 1470
- Width between wheel arches (mm): 1085
 Cargo room length (mm) all seats up: 1520
 Cargo body floor height from ground (mm): 850
- · Cargo room height (mm): 475

Triton available in GLX, GLX ADAS, GLX 4WD DID, GLX+, GLS 4WD, Toby Price Edition 4WD and GLS Premium 4WD

- 1 These figures are obtained from controlled laboratory tests conducted by Mitsubishi Motors to Australian Design Rule ADR81/02 and are provided to assist you in comparing the fuel consumption with other vehicles. The actual fuel consumption you achieve will depend on may factors, including your driving habits, the prevailing conditions and your vehicle's
- 2 Subject to state regulations and towbar design. For further information, please refer to the vehicle owner's manual



Triton GLX+ 4WD Club Cab / Pick Up (Diesel) 2020 MY (Auto)



MECHANICAL

Wheels and Tyres

- · Wheel type: Alloy
- · Tyre size: 245/70R16 111S RF
- · Tyre type: All Terrain
- Spare wheel type: Full size Steel
 Wheel size (inches): 16 x 7.0J

Engine

- · Size (L): 2.4L

- Fuel tank capacity (L): 75
 Fuel consumption (ADR 81/02 L/100km): 8.6
 Type: 2.4L 4N15 MIVEC DID Intercooled turbo diesel
- CO2 emissions (g/km): 225
- Bore x Stroke (mm): 86.0 x 105.1
- · Displacement (cc): 2442
- Fuel type: Diesel
- Maximum power (kW@rpm): 133kW @ 3500rpm

 Maximum torque (Nm@rpm): 430Nm @ 2500rpm

 Compression ratio: 15.5:1

Transmission

- · Type: Automatic
- · Manual shift mode
- Easy select 4WDRear differential lock
- · Number of speeds: 6
- · Gear ratio 1st: 3.600
- · 2nd: 2.090 · 3rd: 1.488
- · 4th: 1.000
- · 5th: 0.687
- · 6th: 0.580
- · Reverse: 3.732
- · Final drive ratio: 4.272
- · 4WD transfer box High / Low ratio: 1.000 / 2.566

Chassis

- Front brakes: Ventilated disc
 Rear brakes: 11.6" LT drum
- · Front suspension: Double wishbone with coil spring & stabiliser bar
- Rear suspension: Leaf springUnderbody guard (heavy duty)

AUDIO AND MULTIMEDIA

- · USB input: 2
- · Smartphone link Display Audio (SDA) with touch screen
- Android AutoApple CarPlay
- · Speakers: 4
- · Screen size (inches): 7.0
- · Digital Audio Broadcast (DAB) radio
- · Bluetooth connectivity with voice control & audio streaming
- · HDMI input: 1
- · AM/FM radio

SAFETY, SECURITY AND DRIVER ASSISTANCE

Driver Assistance

- · Electrochromatic rear view mirror
- Cruise control
- Speed sensitive intermittent windscreen wipers
- Automatic rain sensing wipers
 Automatic dusk sensing headlights

Parking Assistance

- · Rear parking sensors
- Rear view camera

Seat Belts

· Front seat belt pretensioners

Child Safety

· Power window lock driver control - passenger windows

Airbags

- · Driver & front passenger SRS airbags
- Driver & front passenger side SRS airbags
 Curtain SRS airbags
- · Driver knee airbag

Security

- · Auto door lock
- · Encrypted engine immobiliser

Active Safety

- Brake Override System (BOS)
 Trailer Stability Assist (TSA)
- Adjustable speed limiter

- Emergency Stop Signal function (ESS)
 Lane Departure Warning (LDW)
 Forward Collision Mitigation system (FCM) with pedestrian detection
- Anti-lock Braking System (ABS)
- Electronic Brakeforce Distribution (EBD)
 Active Stability Control (ASC)
- Active Traction Control (ATC) · Hill Start Assist (HSA)
- · Emergency Brake Assist system (EBA)

COMFORT AND CONVENIENCE

Air Conditioning

- · Climate control (No of zones): 1
- · Dust and pollen filter
- · Tilt & telescopic steering column
- Multifunction steering wheel controls
 Side and rear window demisters
- Keyless entry with central door locking
- · Auto up/down driver control driver side window
- · Accessory socket (12V): 2

INTERIOR

Seating

- · Driver's seat manual adjustment
- Front passenger's seat manual adjustment
- Fabric seat trim

Storage

- · Centre console with storage box and lid · Door pockets front
- Cup holders: 2
- · Bottle holders: 4
- Sunglasses storageSeat back pocket driver and passenger
- · Rear floor storage box

Styling

- · Leather bound park brake
- · Vinyl floor covering

EXTERIOR

- · Door handles finish: Material black
- · Side steps: Silver

- 1 These figures are obtained from controlled laboratory tests conducted by Mitsubishi Motors to Australian Design Rule ADR81/02 and are provided to assist you in comparing the fuel consumption with other vehicles. The actual fuel consumption you achieve will depend on may factors, including your driving habits, the prevailing conditions and your vehicle's
- 2 Subject to state regulations and towbar design. For further information, please refer to the vehicle owner's manual





Triton GLX+ 4WD Club Cab / Pick Up (Diesel) 2020 MY (Auto)



Rear Body

- Rear step bumper: Silver
 Tray tie-down points: 6

Lights

- · Brake lights: LED
- Daytime Running Lamps (DRL): Halogen
 Headlights high beam: Halogen
- Fog lights (front): Halogen
- · Headlights low beam: Halogen

Door Mirrors

- · Finish: Material black
- · Electric adjustment

DIMENSIONS AND WEIGHTS

Exterior Dimensions

- · Departure angle (degrees): 22.0
- Turning circle, kerb to kerb (m): 11.8

 Overall height (mm): 1780

 Overall length (mm): 5270

 Overall width (mm): 1815

- · Wheelbase (mm): 3000
- Ground clearance (mm) minimum, unladen: 205
 Approach angle (degrees): 30.0
 Ramp breakover angle (degrees): 24.0

Weights and Capacities

- · Gross Vehicle Mass (GVM) [kg]: 2900
- Kerb mass (kg): 1930
 Gross Combination Mass (GCM) [kg]: 5785
- Maximum payload (kg): 970
- Towing capacity unbraked (kg): 750
 Towing capacity braked (kg): 3000
 Towing capacity maximum towball load (kg): 300

- Maximum front axle load (kg): 1260
 Maximum rear axle load (kg): 1840

Interior Dimensions

- · 2nd row head room (mm): 924
- · 2nd row shoulder room (mm): 1368
- · Front head room (mm): 1020
- Front leg room (mm): 1067
 Front shoulder room (mm): 1430
- · 2nd row leg room (mm): 725

Cargo

- · Cargo room width (mm): 1470
- Width between wheel arches (mm): 1085
 Cargo room length (mm) all seats up: 1850
 Cargo body floor height from ground (mm): 850
- · Cargo room height (mm): 475

Triton available in GLX, GLX ADAS, GLX 4WD DID, GLX+, GLS 4WD, Toby Price Edition 4WD and GLS Premium 4WD

- 1 These figures are obtained from controlled laboratory tests conducted by Mitsubishi Motors to Australian Design Rule ADR81/02 and are provided to assist you in comparing the fuel consumption with other vehicles. The actual fuel consumption you achieve will depend on may factors, including your driving habits, the prevailing conditions and your vehicle's
- 2 Subject to state regulations and towbar design. For further information, please refer to the vehicle owner's manual



Triton GLS 4WD 4WD Double Cab / Pick Up (Diesel) 2020 MY (Auto)



MECHANICAL

Wheels and Tyres

- · Wheel type: Alloy
- · Tyre size: 265/60R18 110H
- Spare wheel type: Full size Alloy
- · Wheel size (inches): 18 x 7.5J

Engine

- Size (L): 2.4L
 Fuel tank capacity (L): 75
 Fuel consumption (ADR 81/02 L/100km): 8.6
 Type: 2.4L 4N15 MIVEC DID Intercooled turbo diesel
 CO2 emissions (g/km): 225
 Bore x Stroke (mm): 86.0 x 105.1

- · Displacement (cc): 2442
- Fuel type: Diesel
- · Maximum power (kW@rpm): 133kW @ 3500rpm
- Maximum torque (Nm@rpm): 430Nm @ 2500rpm
- · Compression ratio: 15.5:1

Transmission

- Type: AutomaticManual shift mode
- Paddle shift
- · Rear differential lock
- · Number of speeds: 6 · Super select II 4WD
- · Gear ratio 1st: 3.600
- · 2nd: 2.090 · 3rd: 1.488
- · 4th: 1.000
- 5th: 0.687 6th: 0.580 Reverse: 3.732
- · Final drive ratio: 4.272
- 4WD transfer box High / Low ratio: 1.000 / 2.566
 Selectable off-road modes

Chassis

- · Front brakes: Ventilated disc
- · Rear brakes: 11.6" LT drum
- Front suspension: Double wishbone with coil spring & stabiliser bar
 Rear suspension: Leaf spring
- · Underbody guard (heavy duty)

AUDIO AND MULTIMEDIA

- · USB input: 2 · Smartphone link Display Audio (SDA) with touch screen
- Android Auto
- · Apple CarPlay
- · Speakers: 6
- Screen size (inches): 7.0
 Digital Audio Broadcast (DAB) radio
- Bluetooth connectivity with voice control & audio streaming
- HDMI input: 1AM/FM radio

SAFETY, SECURITY AND DRIVER ASSISTANCE

Driver Assistance

- · Electrochromatic rear view mirror
- Cruise control
- · Speed sensitive intermittent windscreen wipers
- · Automatic rain sensing wipers
- · Automatic dusk sensing headlights

Parking Assistance

- · Front parking sensors
- · Rear parking sensors
- · Rear view camera

Seat Belts

· Front seat belt pretensioners

Child Safety

- · ISO-Fix child seat anchorage: 2
- · Child proof rear door locks
- Power window lock driver control passenger windows
 Child restraint top tether: 2

Airbags

- · Driver & front passenger SRS airbags
- · Driver & front passenger side SRS airbags
- · Curtain SRS airbags
- · Driver knee airbag

Security

- · Auto door lock
- · Encrypted engine immobiliser

Active Safety

- Brake Override System (BOS)
 Automatic High Beam (AHB)
- Trailer Stability Assist (TSA)
- Adjustable speed limiter

- Emergency Stop Signal function (ESS)
 Blind Spot Warning (BSW)
 Ultrasonic misacceleration Mitigation System (UMS)
- Lane Change Assist (LCA)
 Rear Cross Traffic Alert (RCTA)
 Lane Departure Warning (LDW)
- Forward Collision Mitigation system (FCM) with pedestrian detection

- Hill Descent Control (HDC)
 Anti-lock Braking System (ABS)
 Electronic Brakeforce Distribution (EBD)
- Active Stability Control (ASC)
 Active Traction Control (ATC)
- Hill Start Assist (HSA)
- · Emergency Brake Assist system (EBA)

COMFORT AND CONVENIENCE

Air Conditioning

- · Climate control (No of zones): 2
- Roof mounted air circulator
 Dust and pollen filter
- · Tilt & telescopic steering column
- · One touch start system
- Second row seat USB power supply: 2
 Multifunction steering wheel controls
 Side and rear window demisters
- Keyless entry with central door locking
- Smart key
 Auto up/down driver control driver side window
- · Accessory socket (12V): 2

- 1 These figures are obtained from controlled laboratory tests conducted by Mitsubishi Motors to Australian Design Rule ADR81/02 and are provided to assist you in comparing the fuel consumption with other vehicles. The actual fuel consumption you achieve will depend on may factors, including your driving habits, the prevailing conditions and your vehicle's
- 2 Subject to state regulations and towbar design. For further information, please refer to the vehicle owner's manual





Triton GLS 4WD 4WD Double Cab / Pick Up (Diesel) 2020 MY (Auto)



INTERIOR

Seating

- · Premium fabric seat trim
- · Driver's seat manual adjustment
- · Front passenger's seat manual adjustment
- · 2nd row centre armrest with cupholders

Storage

- · Centre console with storage box and lid
- Door pockets front
- · Cup holders: 4
- Bottle holders: 4
- · Sunglasses storage
- Seat back pocket driver and passenger

Styling

- · Leather bound steering wheel
- Leather bound gearshift
 Leather bound park brake
- · Carpet floor covering

EXTERIOR

- · Door handles finish: Chrome
- · Side steps: Silver
- · Privacy glass

Rear Body

- · Rear step bumper: Silver
- · Tray tie-down points: 6

Lights

- Brake lights: LED
 Daytime Running Lamps (DRL): LED
 Headlight levelling function: Manual
- · Headlights high beam: LED
- Fog lights (front): Halogen
 Headlights low beam: LED

Door Mirrors

- · Integrated turn indicator
- · Electric adjustment
- Heating functionElectric fold control

DIMENSIONS AND WEIGHTS

Exterior Dimensions

- · Departure angle (degrees): 23.0
- · Overall height (mm): 1795
- · Overall length (mm): 5305 · Overall width (mm): 1815
- · Wheelbase (mm): 3000
- Ground clearance (mm) minimum, unladen: 220
 Approach angle (degrees): 31.0
 Ramp breakover angle (degrees): 25.0

Weights and Capacities

- · Gross Vehicle Mass (GVM) [kg]: 2900
- Kerb mass (kg): 1990
 Gross Combination Mass (GCM) [kg]: 5885
- · Maximum payload (kg): 910

- Towing capacity unbraked (kg): 750
 Towing capacity braked (kg): 3100
 Towing capacity maximum towball load (kg): 310
 Maximum front axle load (kg): 1360
- · Maximum rear axle load (kg): 1840

Interior Dimensions

- · 2nd row head room (mm): 970
- 2nd row shoulder room (mm): 1390
- · Front head room (mm): 1020
- Front leg room (mm): 1067
 Front shoulder room (mm): 1430
- · 2nd row leg room (mm): 860

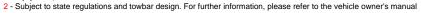
- · Cargo room width (mm): 1470

- Width between wheel arches (mm): 1085
 Cargo room length (mm) all seats up: 1520
 Cargo body floor height from ground (mm): 865
- · Cargo room height (mm): 475

Triton available in GLX, GLX ADAS, GLX 4WD DID, GLX+, GLS 4WD, Toby Price Edition 4WD and GLS Premium 4WD



^{1 -} These figures are obtained from controlled laboratory tests conducted by Mitsubishi Motors to Australian Design Rule ADR81/02 and are provided to assist you in comparing the fuel consumption with other vehicles. The actual fuel consumption you achieve will depend on may factors, including your driving habits, the prevailing conditions and your vehicle's







Triton GLS 4WD 4WD Double Cab / Pick Up (Diesel) 2020 MY (Manual)



MECHANICAL

Wheels and Tyres

- · Wheel type: Alloy
- · Tyre size: 265/60R18 110H
- Spare wheel type: Full size Alloy
- · Wheel size (inches): 18 x 7.5J

Engine

- Size (L): 2.4L
 Fuel tank capacity (L): 75
 Fuel consumption (ADR 81/02 L/100km): 7.9
 Type: 2.4L 4N15 MIVEC DID Intercooled turbo diesel
 CO2 emissions (g/km): 208
 Bore x Stroke (mm): 86.0 x 105.1

- · Displacement (cc): 2442
- Fuel type: Diesel
- · Maximum power (kW@rpm): 133kW @ 3500rpm
- Maximum torque (Nm@rpm): 430Nm @ 2500rpm
- · Compression ratio: 15.5:1

Transmission

- · Type: Manual · Rear differential lock
- · Number of speeds: 6
- Super select II 4WDGear ratio 1st: 4.280
- · 2nd: 2.298
- · 3rd: 1.437
- · 4th: 1.000 · 5th: 0.776
- · 6th: 0.651
- · Reverse: 3.959
- · Final drive ratio: 3.692
- 4WD transfer box High / Low ratio: 1.000 / 2.566
- · Selectable off-road modes

Chassis

- · Front brakes: Ventilated disc
- · Rear brakes: 11 6" LT drum
- Front suspension: Double wishbone with coil spring & stabiliser bar
- Rear suspension: Leaf spring
- · Underbody guard (heavy duty)

AUDIO AND MULTIMEDIA

- · USB input: 2
- Smartphone link Display Audio (SDA) with touch screen
- Android Auto
- Apple CarPlaySpeakers: 6
- Screen size (inches): 7.0
- Digital Audio Broadcast (DAB) radio
- · Bluetooth connectivity with voice control & audio streaming
- · HDMI input: 1
- · AM/FM radio

SAFETY, SECURITY AND DRIVER ASSISTANCE

Driver Assistance

- · Electrochromatic rear view mirror
- Cruise control
- · Speed sensitive intermittent windscreen wipers
- · Automatic rain sensing wipers
- · Automatic dusk sensing headlights

Parking Assistance

- · Front parking sensors
- · Rear parking sensors
- · Rear view camera

Seat Belts

· Front seat belt pretensioners

Child Safety

- · ISO-Fix child seat anchorage: 2
- · Child proof rear door locks
- Power window lock driver control passenger windows
 Child restraint top tether: 2

Airbags

- · Driver & front passenger SRS airbags
- · Driver & front passenger side SRS airbags
- · Curtain SRS airbags
- · Driver knee airbag

Security

- · Auto door lock
- · Encrypted engine immobiliser

Active Safety

- Brake Override System (BOS)
 Automatic High Beam (AHB)
- Trailer Stability Assist (TSA)
- Adjustable spéed limitè

- Adjustable speed limiter
 Emergency Stop Signal function (ESS)
 Blind Spot Warning (BSW)
 Lane Change Assist (LCA)
 Rear Cross Traffic Alert (RCTA)
 Lane Departure Warning (LDW)
 Forward Collision Mitigation system (FCM) with pedestrian detection
- · Hill Descent Control (HDC)
- Anti-lock Braking System (ABS)
 Electronic Brakeforce Distribution (EBD)
- · Active Stability Control (ASC
- · Active Traction Control (ATC) · Hill Start Assist (HSA)
- · Emergency Brake Assist system (EBA)

COMFORT AND CONVENIENCE

Air Conditioning

- · Climate control (No of zones): 2
- · Roof mounted air circulator
- · Dust and pollen filter
- · Tilt & telescopic steering column
- · One touch start system
- · Second row seat USB power supply: 2
- Multifunction steering wheel controls
 Side and rear window demisters
- Keyless entry with central door locking Smart key
 Auto up/down driver control - driver side window
- · Accessory socket (12V): 2

- 1 These figures are obtained from controlled laboratory tests conducted by Mitsubishi Motors to Australian Design Rule ADR81/02 and are provided to assist you in comparing the fuel consumption with other vehicles. The actual fuel consumption you achieve will depend on may factors, including your driving habits, the prevailing conditions and your vehicle's
- 2 Subject to state regulations and towbar design. For further information, please refer to the vehicle owner's manual





Triton GLS 4WD 4WD Double Cab / Pick Up (Diesel) 2020 MY (Manual)



INTERIOR

Seating

- · Premium fabric seat trim
- · Driver's seat manual adjustment
- · Front passenger's seat manual adjustment
- · 2nd row centre armrest with cupholders

Storage

- · Centre console with storage box and lid
- Door pockets front
- · Cup holders: 4
- Bottle holders: 4
- · Sunglasses storage
- Seat back pocket driver and passenger

Styling

- · Leather bound steering wheel
- Leather bound gearshift
 Leather bound park brake
- · Carpet floor covering

EXTERIOR

- · Door handles finish: Chrome
- · Side steps: Silver
- · Privacy glass

Rear Body

- · Rear step bumper: Silver
- · Tray tie-down points: 6

Lights

- Brake lights: LED
 Daytime Running Lamps (DRL): LED
 Headlight levelling function: Manual
- · Headlights high beam: LED
- Fog lights (front): Halogen
 Headlights low beam: LED

Door Mirrors

- · Integrated turn indicator
- · Electric adjustment
- Heating functionElectric fold control

DIMENSIONS AND WEIGHTS

Exterior Dimensions

- · Departure angle (degrees): 23.0
- · Overall height (mm): 1795
- · Overall length (mm): 5305 · Overall width (mm): 1815
- · Wheelbase (mm): 3000
- Ground clearance (mm) minimum, unladen: 220
 Approach angle (degrees): 31.0
 Ramp breakover angle (degrees): 25.0

Weights and Capacities

- · Gross Vehicle Mass (GVM) [kg]: 2900
- · Kerb mass (kg): 1985 · Gross Combination Mass (GCM) [kg]: 5885
- · Maximum payload (kg): 915

- Towing capacity unbraked (kg): 750
 Towing capacity braked (kg): 3100
 Towing capacity maximum towball load (kg): 310
 Maximum front axle load (kg): 1360
- · Maximum rear axle load (kg): 1840

Interior Dimensions


- · 2nd row head room (mm): 970
- 2nd row shoulder room (mm): 1390
- · Front head room (mm): 1020
- Front leg room (mm): 1067
 Front shoulder room (mm): 1430
- · 2nd row leg room (mm): 860

- · Cargo room width (mm): 1470

- Width between wheel arches (mm): 1085
 Cargo room length (mm) all seats up: 1520
 Cargo body floor height from ground (mm): 865
- · Cargo room height (mm): 475

Triton available in GLX, GLX ADAS, GLX 4WD DID, GLX+, GLS 4WD, Toby Price Edition 4WD and GLS Premium 4WD

^{1 -} These figures are obtained from controlled laboratory tests conducted by Mitsubishi Motors to Australian Design Rule ADR81/02 and are provided to assist you in comparing the fuel consumption with other vehicles. The actual fuel consumption you achieve will depend on may factors, including your driving habits, the prevailing conditions and your vehicle's





Triton Toby Price Edition 4WD 4WD Double Cab / Pick Up (Diesel) 2020 MY (Auto)



MECHANICAL

Wheels and Tyres

- · Wheel type: Alloy
- · Tyre size: 265/60R18 110H
- Spare wheel type: Full size Alloy
- · Wheel size (inches): 18 x 7.5J

Engine

- Size (L): 2.4L
 Fuel tank capacity (L): 75
 Fuel consumption (ADR 81/02 L/100km): 8.6
 Type: 2.4L 4N15 MIVEC DID Intercooled turbo diesel
 CO2 emissions (g/km): 225
 Bore x Stroke (mm): 86.0 x 105.1

- · Displacement (cc): 2442
- Fuel type: Diesel
- · Maximum power (kW@rpm): 133kW @ 3500rpm
- Maximum torque (Nm@rpm): 430Nm @ 2500rpm
- · Compression ratio: 15.5:1

Transmission

- Type: AutomaticManual shift mode
- Paddle shift
- · Rear differential lock
- · Number of speeds: 6
- · Super select II 4WD · Gear ratio 1st: 3.600
- · 2nd: 2.090 · 3rd: 1.488
- · 4th: 1.000
- 5th: 0.687 6th: 0.580 Reverse: 3.732
- · Final drive ratio: 4.272
- 4WD transfer box High / Low ratio: 1.000 / 2.566
 Selectable off-road modes

Chassis

- · Front brakes: Ventilated disc
- · Rear brakes: 11.6" LT drum
- Front suspension: Double wishbone with coil spring & stabiliser bar
 Rear suspension: Leaf spring
- · Underbody guard (heavy duty)

AUDIO AND MULTIMEDIA

- · USB input: 2
- · Smartphone link Display Audio (SDA) with touch screen
- Android Auto
- · Apple CarPlay
- · Speakers: 6
- Screen size (inches): 7.0
 Digital Audio Broadcast (DAB) radio
- Bluetooth connectivity with voice control & audio streaming
- HDMI input: 1AM/FM radio

SAFETY, SECURITY AND DRIVER ASSISTANCE

Driver Assistance

- · Electrochromatic rear view mirror
- Cruise control
- · Speed sensitive intermittent windscreen wipers
- · Automatic rain sensing wipers
- · Automatic dusk sensing headlights

Parking Assistance

- · Front parking sensors
- · Rear parking sensors
- · Rear view camera

Seat Belts

· Front seat belt pretensioners

Child Safety

- · ISO-Fix child seat anchorage: 2
- · Child proof rear door locks
- Power window lock driver control passenger windows
 Child restraint top tether: 2

Airbags

- · Driver & front passenger SRS airbags
- · Driver & front passenger side SRS airbags
- · Curtain SRS airbags
- · Driver knee airbag

Security

- · Auto door lock
- · Encrypted engine immobiliser

Active Safety

- Brake Override System (BOS)
 Automatic High Beam (AHB)
- Trailer Stability Assist (TSA)
- Adjustable speed limiter

- Emergency Stop Signal function (ESS)
 Blind Spot Warning (BSW)
 Ultrasonic misacceleration Mitigation System (UMS)

- Lane Change Assist (LCA)
 Rear Cross Traffic Alert (RCTA)
 Lane Departure Warning (LDW)
- Forward Collision Mitigation system (FCM) with pedestrian detection

- Hill Descent Control (HDC)
 Anti-lock Braking System (ABS)
 Electronic Brakeforce Distribution (EBD)
- Active Stability Control (ASC)
 Active Traction Control (ATC)
- Hill Start Assist (HSA)
- · Emergency Brake Assist system (EBA)

COMFORT AND CONVENIENCE

Air Conditioning

- · Climate control (No of zones): 2
- Roof mounted air circulator
 Dust and pollen filter
- · Tilt & telescopic steering column
- · One touch start system
- Second row seat USB power supply: 2
 Multifunction steering wheel controls
 Side and rear window demisters
- Keyless entry with central door locking
- Smart key
 Auto up/down driver control driver side window · Accessory socket (12V): 2

- 1 These figures are obtained from controlled laboratory tests conducted by Mitsubishi Motors to Australian Design Rule ADR81/02 and are provided to assist you in comparing the fuel consumption with other vehicles. The actual fuel consumption you achieve will depend on may factors, including your driving habits, the prevailing conditions and your vehicle's
- 2 Subject to state regulations and towbar design. For further information, please refer to the vehicle owner's manual





Triton Toby Price Edition 4WD 4WD Double Cab / Pick Up (Diesel) 2020 MY (Auto)



INTERIOR

Seating

- · Premium fabric seat trim
- · Driver's seat manual adjustment
- · Front passenger's seat manual adjustment
- · 2nd row centre armrest with cupholders

Storage

- · Centre console with storage box and lid
- Door pockets front
- · Cup holders: 4
- Bottle holders: 4
- · Sunglasses storage
- Seat back pocket driver and passenger

Styling

- · Leather bound steering wheel
- Leather bound gearshiftLeather bound park brake
- Carpet mats
- Carpet floor covering

EXTERIOR

- · Door handles finish: Chrome
- Side steps: Silver
- Privacy glass

Rear Body

- Rear step bumper: Silver
- Tray tie-down points: 6

Lights

- Brake lights: LED
 Daytime Running Lamps (DRL): LED
- · Headlight levelling function
- Headlights high beam: LED
 Fog lights (front): Halogen
- · Headlights low beam: LED

Door Mirrors

- · Integrated turn indicator
- · Finish: Chrome
- · Electric adjustment
- Heating function
- · Electric fold control

DIMENSIONS AND WEIGHTS

Exterior Dimensions

- Departure angle (degrees): 23.0
 Turning circle, kerb to kerb (m): 11.9
- Overall height (mm): 1795
- Overall length (mm): 5409
 Overall width (mm): 1815
 Wheelbase (mm): 3000
- · Ground clearance (mm) minimum, unladen: 220
- Approach angle (degrees): 31.0
 Ramp breakover angle (degrees): 25.0

Weights and Capacities

- · Gross Vehicle Mass (GVM) [kg]: 2900
- Kerb mass (kg): 2055
 Gross Combination Mass (GCM) [kg]: 5885
 Maximum payload (kg): 845
 Towing capacity unbraked (kg): 750

- Towing capacity braked (kg): 3100
 Towing capacity maximum towball load (kg): 310
 Maximum front axle load (kg): 1360
- · Maximum rear axle load (kg): 1840

Interior Dimensions

- · 2nd row head room (mm): 970
- 2nd row shoulder room (mm): 1390
- · Front head room (mm): 1020
- Front leg room (mm): 1067
 Front shoulder room (mm): 1430
- · 2nd row leg room (mm): 860

- · Cargo room width (mm): 1470

- Width between wheel arches (mm): 1085
 Cargo room length (mm) all seats up: 1520
 Cargo body floor height from ground (mm): 865
- · Cargo room height (mm): 475

ADDITIONAL FEATURES AND EQUIPMENT


None

- Nudge bar: BlackBonnet protector: Tinted
- · Light bar: LED
- Tonneau cover: Soft
 Sports bar: Tubular black

Triton available in GLX, GLX ADAS, GLX 4WD DID, GLX+, GLS 4WD, Toby Price Edition 4WD and GLS Premium 4WD



^{1 -} These figures are obtained from controlled laboratory tests conducted by Mitsubishi Motors to Australian Design Rule ADR81/02 and are provided to assist you in comparing the fuel consumption with other vehicles. The actual fuel consumption you achieve will depend on may factors, including your driving habits, the prevailing conditions and your vehicle's







Triton Toby Price Edition 4WD 4WD Double Cab / Pick Up (Diesel) 2020 MY (Manual)



MECHANICAL

Wheels and Tyres

- · Wheel type: Alloy
- · Tyre size: 265/60R18 110H
- Spare wheel type: Full size Alloy
- · Wheel size (inches): 18 x 7.5J

Engine

- Size (L): 2.4L
 Fuel tank capacity (L): 75
 Fuel consumption (ADR 81/02 L/100km): 7.9
 Type: 2.4L 4N15 MIVEC DID Intercooled turbo diesel
 CO2 emissions (g/km): 208
 Bore x Stroke (mm): 86.0 x 105.1

- · Displacement (cc): 2442
- Fuel type: Diesel
- · Maximum power (kW@rpm): 133kW @ 3500rpm
- Maximum torque (Nm@rpm): 430Nm @ 2500rpm
- · Compression ratio: 15.5:1

Transmission

- · Type: Manual · Rear differential lock
- · Number of speeds: 6
- · Super select II 4WD · Gear ratio 1st: 4.280
- · 2nd: 2.298
- · 3rd: 1.437
- · 4th: 1.000 · 5th: 0.776
- · 6th: 0.651
- · Reverse: 3.959
- · Final drive ratio: 3.692
- 4WD transfer box High / Low ratio: 1.000 / 2.566
- · Selectable off-road modes

Chassis

- · Front brakes: Ventilated disc
- · Rear brakes: 11 6" LT drum
- Front suspension: Double wishbone with coil spring & stabiliser bar
- Rear suspension: Leaf spring
- · Underbody guard (heavy duty)

AUDIO AND MULTIMEDIA

- · USB input: 2
- Smartphone link Display Audio (SDA) with touch screen
- Android Auto
- Apple CarPlaySpeakers: 6
- Screen size (inches): 7.0
- Digital Audio Broadcast (DAB) radio
- · Bluetooth connectivity with voice control & audio streaming
- · HDMI input: 1
- · AM/FM radio

SAFETY, SECURITY AND DRIVER ASSISTANCE

Driver Assistance

- · Electrochromatic rear view mirror
- Cruise control
- · Speed sensitive intermittent windscreen wipers
- · Automatic rain sensing wipers
- · Automatic dusk sensing headlights

Parking Assistance

- · Front parking sensors
- · Rear parking sensors
- · Rear view camera

Seat Belts

· Front seat belt pretensioners

Child Safety

- · ISO-Fix child seat anchorage: 2
- · Child proof rear door locks
- Power window lock driver control passenger windows
 Child restraint top tether: 2

Airbags

- · Driver & front passenger SRS airbags
- · Driver & front passenger side SRS airbags
- · Curtain SRS airbags
- · Driver knee airbag

Security

- · Auto door lock
- · Encrypted engine immobiliser

Active Safety

- Brake Override System (BOS)
 Automatic High Beam (AHB)
- Trailer Stability Assist (TSA)
- Adjustable spéed limitè

- Adjustable speed limiter
 Emergency Stop Signal function (ESS)
 Blind Spot Warning (BSW)
 Lane Change Assist (LCA)
 Rear Cross Traffic Alert (RCTA)
 Lane Departure Warning (LDW)
 Forward Collision Mitigation system (FCM) with pedestrian detection
- · Hill Descent Control (HDC)
- Anti-lock Braking System (ABS)
 Electronic Brakeforce Distribution (EBD)
- · Active Stability Control (ASC
- · Active Traction Control (ATC) · Hill Start Assist (HSA)
- · Emergency Brake Assist system (EBA)

COMFORT AND CONVENIENCE

Air Conditioning

- · Climate control (No of zones): 2
- · Roof mounted air circulator
- · Dust and pollen filter
- · Tilt & telescopic steering column
- · One touch start system
- · Second row seat USB power supply: 2
- Multifunction steering wheel controls
 Side and rear window demisters
- Keyless entry with central door locking
- Smart key
 Auto up/down driver control driver side window
- · Accessory socket (12V): 2

- 1 These figures are obtained from controlled laboratory tests conducted by Mitsubishi Motors to Australian Design Rule ADR81/02 and are provided to assist you in comparing the fuel consumption with other vehicles. The actual fuel consumption you achieve will depend on may factors, including your driving habits, the prevailing conditions and your vehicle's
- 2 Subject to state regulations and towbar design. For further information, please refer to the vehicle owner's manual





Triton Toby Price Edition 4WD 4WD Double Cab / Pick Up (Diesel) 2020 MY (Manual)



INTERIOR

Seating

- · Premium fabric seat trim
- · Driver's seat manual adjustment
- · Front passenger's seat manual adjustment
- · 2nd row centre armrest with cupholders

Storage

- · Centre console with storage box and lid
- Door pockets front
- · Cup holders: 4
- Bottle holders: 4
- Sunglasses storage
 Seat back pocket driver and passenger

Styling

- · Leather bound steering wheel
- Leather bound gearshiftLeather bound park brake
- Carpet mats
- Carpet floor covering

EXTERIOR

- · Door handles finish: Chrome
- Side steps: Silver
- Privacy glass

Rear Body

- Rear step bumper: Silver
- Tray tie-down points: 6

Lights

- Brake lights: LED
 Daytime Running Lamps (DRL): LED
- · Headlight levelling function: Manual
- Headlights high beam: LED
 Fog lights (front): Halogen
- · Headlights low beam: LED

Door Mirrors

- · Integrated turn indicator
- · Finish: Chrome
- · Electric adjustment
- Heating function
- · Electric fold control

DIMENSIONS AND WEIGHTS

Exterior Dimensions

- Departure angle (degrees): 23.0
 Turning circle, kerb to kerb (m): 11.8
- Overall height (mm): 1795
- Overall length (mm): 5409
 Overall width (mm): 1815
 Wheelbase (mm): 3000

- · Ground clearance (mm) minimum, unladen: 220
- Approach angle (degrees): 31.0
 Ramp breakover angle (degrees): 25.0

Weights and Capacities

- · Gross Vehicle Mass (GVM) [kg]: 2900
- Kerb mass (kg): 2050
 Gross Combination Mass (GCM) [kg]: 5885
 Maximum payload (kg): 850
 Towing capacity unbraked (kg): 750

- Towing capacity braked (kg): 3100
 Towing capacity maximum towball load (kg): 310
 Maximum front axle load (kg): 1360
- · Maximum rear axle load (kg): 1840

Interior Dimensions

- · 2nd row head room (mm): 970
- 2nd row shoulder room (mm): 1390
- · Front head room (mm): 1020
- Front leg room (mm): 1067
 Front shoulder room (mm): 1430
- · 2nd row leg room (mm): 860

- · Cargo room width (mm): 1470

- Width between wheel arches (mm): 1085
 Cargo room length (mm) all seats up: 1520
 Cargo body floor height from ground (mm): 865
- · Cargo room height (mm): 475

ADDITIONAL FEATURES AND EQUIPMENT

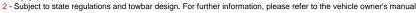
None

- Nudge bar: BlackBonnet protector: Tinted
- · Light bar: LED
- Tonneau cover: Soft
 Sports bar: Black

Triton available in GLX, GLX ADAS, GLX 4WD DID, GLX+, GLS 4WD, Toby Price Edition 4WD and GLS Premium 4WD



^{1 -} These figures are obtained from controlled laboratory tests conducted by Mitsubishi Motors to Australian Design Rule ADR81/02 and are provided to assist you in comparing the fuel consumption with other vehicles. The actual fuel consumption you achieve will depend on may factors, including your driving habits, the prevailing conditions and your vehicle's





Triton GLS Premium 4WD 4WD Double Cab / Pick Up (Diesel) 2020 MY (Auto)



MECHANICAL

Wheels and Tyres

- · Wheel type: Alloy
- · Tyre size: 265/60R18 110H
- Spare wheel type: Full size Alloy
- · Wheel size (inches): 18 x 7.5J

Engine

- Size (L): 2.4L
 Fuel tank capacity (L): 75
 Fuel consumption (ADR 81/02 L/100km): 8.6
 Type: 2.4L 4N15 MIVEC DID Intercooled turbo diesel
 CO2 emissions (g/km): 225
 Bore x Stroke (mm): 86.0 x 105.1

- · Displacement (cc): 2442
- Fuel type: Diesel
- · Maximum power (kW@rpm): 133kW @ 3500rpm
- Maximum torque (Nm@rpm): 430Nm @ 2500rpm
- · Compression ratio: 15.5:1

Transmission

- Type: AutomaticManual shift mode
- Paddle shift
- · Rear differential lock
- · Number of speeds: 6
- · Super select II 4WD · Gear ratio 1st: 3.600
- · 2nd: 2.090 · 3rd: 1.488
- · 4th: 1.000
- 5th: 0.687 6th: 0.580 Reverse: 3.732
- · Final drive ratio: 4.272
- 4WD transfer box High / Low ratio: 1.000 / 2.566
 Selectable off-road modes

Chassis

- · Front brakes: Ventilated disc
- · Rear brakes: 11.6" LT drum
- Front suspension: Double wishbone with coil spring & stabiliser bar
 Rear suspension: Leaf spring
- · Underbody guard (heavy duty)

AUDIO AND MULTIMEDIA

- · Smartphone link Display Audio (SDA) with touch screen
- · USB input: 2 Android Auto
- · Apple CarPlay
- · Speakers: 6
- Screen size (inches): 7.0
 Digital Audio Broadcast (DAB) radio
- Bluetooth connectivity with voice control & audio streaming
- HDMI input: 1AM/FM radio

SAFETY, SECURITY AND DRIVER ASSISTANCE

Driver Assistance

- · Electrochromatic rear view mirror
- Cruise control
- · Speed sensitive intermittent windscreen wipers
- · Automatic rain sensing wipers
- · Automatic dusk sensing headlights

Parking Assistance

- · Multi Around Monitor (MAM)
- · Front parking sensors
- Rear parking sensors
- · Rear view camera

Seat Belts

· Front seat belt pretensioners

Child Safety

- · ISO-Fix child seat anchorage: 2
- Child proof rear door locks
 Power window lock driver control passenger windows
- · Child restraint top tether: 2

Airbags

- · Driver & front passenger SRS airbags
- Driver & front passenger side SRS airbags
 Curtain SRS airbags
- · Driver knee airbag

Security

- · Auto door lock
- · Encrypted engine immobiliser

Active Safety

- · Brake Override System (BOS)
- Automatic High Beam (AHB)
 Trailer Stability Assist (TSA)

- Haller Stability Assist (1SA)
 Adjustable speed limiter
 Emergency Stop Signal function (ESS)
 Blind Spot Warning (BSW)
 Ultrasonic misacceleration Mitigation System (UMS)
 Lane Change Assist (LCA)
 Rear Cross Traffic Alert (RCTA)

- Lane Departure Warning (LDW)
- Forward Collision Mitigation system (FCM) with pedestrian detection
 Hill Descent Control (HDC)
- Anti-lock Braking System (ABS)
- · Electronic Brakeforce Distribution (EBD)
- Active Stability Control (ASC)
 Active Traction Control (ATC)
- · Hill Start Assist (HSA)
- · Emergency Brake Assist system (EBA)

COMFORT AND CONVENIENCE

Air Conditioning

- · Climate control (No of zones): 2
- Roof mounted air circulator
- · Dust and pollen filter
- · Tilt & telescopic steering column
- One touch start system
 Second row seat USB power supply: 2
- Multifunction steering wheel controls
- Side and rear window demisters
- Keyless entry with central door locking
- · Smart key
- Auto up/down driver control driver side window
- · Accessory socket (12V): 2

- 1 These figures are obtained from controlled laboratory tests conducted by Mitsubishi Motors to Australian Design Rule ADR81/02 and are provided to assist you in comparing the fuel consumption with other vehicles. The actual fuel consumption you achieve will depend on may factors, including your driving habits, the prevailing conditions and your vehicle's
- 2 Subject to state regulations and towbar design. For further information, please refer to the vehicle owner's manual





Triton GLS Premium 4WD 4WD Double Cab / Pick Up (Diesel) 2020 MY (Auto)



INTERIOR

Seating

- · Front passenger's seat manual adjustment
- Leather appointed seats
- · Driver's seat power adjustment
- · Heated front seats
- · 2nd row centre armrest with cupholders

Storage

- · Centre console with storage box and lid
- · Door pockets front
- Cup holders: 4
- · Bottle holders: 4
- Sunglasses storage
- · Seat back pocket driver and passenger

Styling

- Leather bound steering wheelLeather bound gearshift
- Leather bound park brake
- Carpet floor covering

EXTERIOR

- Door handles finish: ChromeSide steps: Silver
- Privacy glass

Rear Body

- Rear step bumper: Silver
- Tray tie-down points: 6

Lights

- Brake lights: LED
 Daytime Running Lamps (DRL): LED
- · Headlight levelling function: Manual
- Headlights high beam: LED
 Fog lights (front): Halogen
- · Headlights low beam: LED

Door Mirrors

- · Integrated turn indicator
- · Finish: Chrome
- · Electric adjustment
- Heating function
- · Electric fold control

DIMENSIONS AND WEIGHTS

Exterior Dimensions

- Departure angle (degrees): 23.0
 Turning circle, kerb to kerb (m): 11.8
- Overall height (mm): 1795
- Overall length (mm): 5409
 Overall width (mm): 1815
 Wheelbase (mm): 3000

- · Ground clearance (mm) minimum, unladen: 220
- Approach angle (degrees): 27.5Ramp breakover angle (degrees): 25.0

Weights and Capacities

- · Gross Vehicle Mass (GVM) [kg]: 2900
- Kerb mass (kg): 2045
 Gross Combination Mass (GCM) [kg]: 5885
 Maximum payload (kg): 855
 Towing capacity unbraked (kg): 750

- Towing capacity braked (kg): 3100
 Towing capacity maximum towball load (kg): 310
 Maximum front axle load (kg): 1360
- · Maximum rear axle load (kg): 1840

Interior Dimensions

- · 2nd row head room (mm): 970
- 2nd row shoulder room (mm): 1390
- · Front head room (mm): 1020
- Front leg room (mm): 1067
 Front shoulder room (mm): 1430
- · 2nd row leg room (mm): 860

- · Cargo room width (mm): 1470

- Width between wheel arches (mm): 1085
 Cargo room length (mm) all seats up: 1520
 Cargo body floor height from ground (mm): 865
- · Cargo room height (mm): 475

ADDITIONAL FEATURES AND EQUIPMENT

None

- Nudge bar: BlackTub liner
- · Sports bar: Tubular black

Triton available in GLX, GLX ADAS, GLX 4WD DID, GLX+, GLS 4WD, Toby Price Edition 4WD and GLS Premium 4WD

^{1 -} These figures are obtained from controlled laboratory tests conducted by Mitsubishi Motors to Australian Design Rule ADR81/02 and are provided to assist you in comparing the fuel consumption with other vehicles. The actual fuel consumption you achieve will depend on may factors, including your driving habits, the prevailing conditions and your vehicle's

