Gyrotedders

### GF 102 / 1002 / 1012 SERIES



www.kuhn.com



be strong, be KUHN



GF	5202	5902	6502	7802	7902	7802 T GII	7902 T GII	8712	10812	8712 T	10812 T	GF 13012	GF 17012
GF	422	502	582	642									

### THE MOST COMPLETE AND ADAPTIVE TEDDER RANGE ON THE MARKET

High-quality forage demands a coordinated and optimized harvest operation, taking into account crop, relief, climate, areas to harvest and storage method. Because every extra nutrient given to animals in their basic ration helps reduce the required concentrates.

#### **SPEED UP THE DRYING PROCESS**

Tedding is a key link in the harvesting chain because it accelerates drying. The aim is simple: preserve the energy value of the forage and limit weather related risks. The small KUHN rotors are the key to success here!

### RELIABLE MACHINES ARE OF UTMOST IMPORTANCE

KUHN Gyrotredders are not only designed to treat the crop properly but to be reliable as well. The best example for this is the tried and tested DIGIDRIVE rotor drive coupling.

### LOOKING FOR VERSATILE AND ADAPTIVE IMPLEMENTS

To optimize your basic ration, the forage harvest implements have to adapt to versatile situations.

KUHN Gyrotedders are as adaptive as you need them.

#### Gyrotedders in brief:

Models	Working width (m/ft)	Number of rotors	Tine arms per rotor	Power requirement (kW/hp)
GF 5202	5.20 / 17′1″	4	7	17 / 23
GF 5902	5.90 / 19′4″	6	5	20 / 27
GF 6502	6.50 / 21′3″	6	6	22 / 30
GF 7802	7.80 / 25′7″	6	7	30 / 40
GF 7902	7.80 / 25′7″	8	5	30 / 40
GF 7802 T GII	7.80 / 25′7″	6	7	30 / 40
GF 7902 T GII	7.80 / 25′7″	8	5	30 / 40
GF 8712	8.70 / 28′5″	8	6	36 / 50
GF 10812	10.80 / 35′5″	10	6	40 / 55
GF 8712 T	8.70 / 28′5′	8	6	36 / 50
GF 10812 T	10.80 / 35′5″	10	6	40 / 55
GF 13012	13.00 / 42′7″	12	6	59 / 80
GF 17012	17.20 / 56′4″	16	6	73 / 100
GF 422	4.20 / 13′9″	4	6	15 / 20
GF 502	5.00 / 16′5″	4	6	15 / 20
GF 582	5.75 / 18′8″	6	5	20 / 27
GF 642	6.40 / 21′	6	6	22 / 30

GF 422 GF 502 GF 582 GF 642

### **DRY WITH THE SPEED OF LIGHT**



#### SMALL ROTORS ARE THE KEY TO SUCCESS!

Experts are convinced and those who use them swear on them.For those who's goal is to harvest a first class crop there are so many advantages:work with a wide angle of attack while turning all of the crop

- uniform, fast drying
- fully effective crop inversion
- unrivalled uniform distribution
- exceptional ground adaptation minimum distanceto centre of gravity on mounted tedders for reduced lift requirements
- reduced horsepower requirements

Forage fully turned over and well aerated thanks to the large pitch angle for improved drying

#### THEORY BACKS THE PRACTICE

The table below shows clearly the effect of various pitch angle settings on tedding efficiency. A large angle reduces the drying time considerably.

PITCH ANGLE Difference in height between rotor front and rear	Flat angle 24 cm / 9"	Aggressive angle 40 cm / 15"
Distribution precision - good - average - poor	14% 46% 39%	29% 39% 32%
Dry matter content Basic product after 4 hours	20,7% 26,0%	20,7% 28,6%
Average drying speed Increase in the D.M./hour level	1,33%	1,98%
Theoretical drying time to obtain 30 % D.M.	7 hours	4.7 hours

#### SIMPLY GREAT FORAGE! Find out more on forage.kuhn.com

### DIGIDRIVE: LEGENDS IN THE MAKING

#### THE ORIGINAL FINGER COUPLING

When a Kuhn engineer came up with this drive coupling we knew that this would change the rotary tedder as it was then known. Indeed, this patented design made it possible to reliably drive a large number of rotors, yet fold them with unrivalled compactness, all with virtually no maintenance or repairs.

Since the inception of the DIGIDRIVE finger coupling, nearly 20 years have passed and more than 150,000 tedders are now at work across the world tedding hay with unmatched reliability.




### MINIMIZED MAINTENANCE

With DIGIDRIVE-driven rotors and rotor housings lubed for life, the greasing points are limited to a relatively few pivot points allowing you to spend more time in the field and less at the shop.

#### FURTHERMORE, THE ROTOR HOUSINGS ARE MADE TO LAST:

- 1. Support by large diameter, double-row angular ball bearings,
- 2. Thoroughly sealed rotor housing prevents lubricant leakage or introduction of contaminants,
- 3. Robust mounting of housings to the perifery of broad rectangular frame maximizes strength and rigidity.



### AN EXCEPTIONAL LEVEL OF STANDARD EQUIPMENT

#### ASYMMETRICAL TINES THAT WORK THE CROP COMPLETELY

When it comes to the tines that actually engage the crop, Kuhn leaves nothing to chance: top quality raw material has been wound to four coils with long tine fingers, exacting quality control standards, and a defined attachment system to the arms result in an unmatched design life of at least 180,000 cycles. This provides several hundred hours of work before the need for replacements is necessary. Asymmetrical tine finger length means both fingers engage the crop equally for more consistent pickup. Tine guards prevent accumulation of debris around the coils.



A Working width rotor 1 - B Working width rotor 2 - C Overlapping area - D Working height (DIN norm) - E Sensitive area



# GE 50

#### **100% TEDDED FORAGE IN THE FIELD**

For neat, clean tedding along fences and neighbouring fields, machines (except GF 13012 / 17012) are equipped with an oblique control system. Oblique mode is particularly useful on slopes, to control flow trajectory and create optimum spread. Mounted Gyrotedders of the 1002 series are equipped, as standard, with centralised mechanical oblique setting (hydraulic as an option). Trailed Gyrotedders of the 1002 series are equipped, as standard, with hydraulic oblique setting, simply controlled from the cab. The whole range of mounted and trailed Gyrotedder 1012 has oblique mode as an option with in-cab hydraulic control. A double acting cylinder with pilot-operated valves ensures safe functioning and no risk of untimely misadjustment.



#### FAST TINE ANGLE ADJUSTMENT

Long or short forage, wet or dry, different cutting heights: pitch angle is set without tools. Never forget: a pronounced pitch angle leads to quicker drying and higher nutritional value in the forage!



#### **GROUND CONTOURING**

The rotors ride on large-diameter wheels. Well-proportioned tyres that run close to the tines provide excellent tine height control and great ground adaptation. Fewer impurities are incorporated resulting in improved forage quality.

#### To make your Gyrotedder even more efficient



### CROP DEFLECTORS PREVENT WRAPPING ON WHEEL COLUMNS

Operating in young sugar-rich crops or long late-season crops can be a challenge. Forage can get wrapped around the wheel columns resulting in downtime spent clearing the mess. That's why KUHN Gyrotedders starting from the GF 5902 model are fitted with crop deflectors as standard!



#### ALL TERRAIN ADAPTABILITY

Fitted underneath the hitch frame or the drawbar and consequently positioned close to the tines, this additional wheel enables

- improving the raking quality on undulating grounds.
- When changing tractor, the tine height adjustment in relation to the ground remains the same.
- The additional wheel can also be used as spare wheel.



#### FOR OPERATIONS THAT REQUIRE NIGHT WINDROWS

The Duplex reduction gearbox is used to reduce the rotor rotation speed by 45 %. Night windrows can thus be produced quickly and easily. On the GF 13012 and 17012 tedders, the PTO speed is reduced from 1,000 to 540 min<sup>-1</sup> to obtain the same night windrowing function.



#### KUHN PARTS Designed and manufactured to rival time



KUHN foundries and forge as well as a high-level manufacturing process allow the production of spare parts to defy time. You can truly rely on our know-how and our genuine parts. Farmers benefit from our client support and logistics services via any KUHN PARTS warehouse, which provide quick and reliable repair solutions in cooperation with your nearest authorized KUHN dealer.



### **COMPACT BUT EFFICIENT**

The GF 5202 is a simple, economical 4-rotor machine. It has a working width of 5.20 m and a hydraulic folding system. It is perfect for farmers with a limited annual area to ted. Its large diameter rotors fitted with seven tine arms make this tedder particularly useful for tedding long, dense crops.



#### **OBLIQUE FOR THE EDGES**

The GF 5202 size makes it particularly appropriate for tedding small fields. Under these conditions, tedding along fences or other neighbouring crops may represent a considerable proportion of the work. With its central oblique positioning, the machine fulfils this requirement perfectly.

#### COMFORT AND SAFETY DURING TRANSPORT

The tractor's hydraulic valve is used to fold the external rotors up and move onto the road with a width below 3.00 m / 10'. With standard equipment including signalling and lighting panels, the GF 5202 tedder is ready for transport in complete safety.

### **THE COMPACT 6-ROTOR TOOL**

Here the quality of work and compactness are the priority: the six small-diameter rotors provide gentle forage tedding while avoiding incorporating soil in the forage. Because of improved and uniform distribution, the drying rate is maximized while minimizing wet clumps. Tractors using less fuel are perfectly adapted even on very uneven grounds.





### TRANSPORT WIDTH LESS THAN 2.55 M / 8'4" (GF 5902)

Barely wider than the tractor, driving comfort is incomparable and access to the narrowest fields is no problem. The height remains reasonably low.



#### A TRIED AND TESTED HEADSTOCK

Resulting from long experience, this head-stock is particularly suitable for this size of machine

- strong construction,
- effective recentering on slopes,
- reduced overhang.



#### **NO FORAGE LOSS**

100% of forage tedded on your plot with centralised mechanical or hydraulic oblique position setting.

### LARGE DIAMETER ROTORS FOR LONG **AND DENSE CROPS**

Equipped with six rotors with seven tine arms each, the GF 7802 tedder is the ideal tool for spreading three large swaths produced by a 3.00 m / 10' mower conditioner. The rotors are designed to handle long and dense crops.



#### **ROCK SOLID STABILITY**

The exclusive and patented stabilising system that equips these Gyrotedders is the combination of powerful springs and hydraulic suspension.

Unrivalled suspension and driving comfort are particularly appreciable for high-speed tractors. The rotors remain stable and well aligned behind the tractor even when putting on the brakes suddenly on turns.





#### **CLEVER FOLDING**

Although wide when working, GF 7802's six rotors fold into a space which is compact enough to facilitate road travel and access to narrow fields.



GF 7802 at work in oblique position along a border.



### SMALL ROTORS ARE TOP QUALITY TEDDERS

With a working width of 7.80 m and eight small-diameter rotors, these Gyrotedders have the ideal features for high quality output. Small-diameter rotors ensure excellent tedding. They are also the key to fast drying, excellent ground hugging and less impurities in the forage.

- Hydraulic suspension keeps the machine stable when turning in the field. With two large shock absorbers, the tedder smoothly and automatically returns to the centre when it is lifted.
- Integrated springs enhance the flexibility of the machine and keep it in the best working position at all times.
- Integrated rubber mounts absorb the shocks on bumpy paths while the suspension system controls machine movements.
- GF 7902: central parts made of cast iron!





#### **COMPACTNESS ENSURED**

In spite of the considerable working width, the small-diameter rotors limit overhang so that it can be used with lower power tractors. The height is exceptionally low.



Signalling and lighting panels are standard. Yokes for higher lift linkage are available as option for tractors with little linkage lift height.



### **A DESIGN WHICH MAKES THE DIFFERENCE**

These semi-mounted systems are designed for use with low to medium-power tractors so that you can reduce your running costs. They are comfortable to drive, easy to use and have a long service life. The T GII semi-mounted models have 7.80 m working widths and offer a choice between 2 rotor designs:

- Large rotor, adapted to long, dense forage, with the GF 7802 T G II.
- Small rotor, if you require optimum forage turning, with the GF 7902 T GII.





#### WHEELS IN FRONT OF THE ROTORS

Where the transport wheels are lifted during work, you need solutions which will reduce weight on the central rotor wheels. By locating the transport undercarriage in front of the rotors, only part of the weight is borne by these central wheels, the rest being absorbed by the drawbar and the tractor.

- There are undeniable advantages:
- less stress on the central rotors,
- fewer ruts in wet conditions,
- improved ground following.

On bumpy terrain, a kit with two complementary wheels fitted on a swinging shaft can be mounted in front of the rotors for improved ground following.



### HYDRAULIC SYSTEM FOR OBLIQUE SETTING PROVIDED AS STANDARD

On these professional machines, field edges or tedding on slopes is managed as efficiently as possible in incomparable comfort: activate a control valve and the machine is ready to work in oblique mode to left or right.



#### COMPACT AND UNIVERSAL COUPLING

GF 7802 T G II and GF 7902 T G II semi-mounted models are among the most compact tedders on the market which makes them very easy to handle. They are easy to attach to all tractors with a cat.2 3-point attachment system.

Practical: on bumpy terrain you can raise the front of the rotors slightly for easier passage.



#### A CLEVER FOLDING SYSTEM

Lowering the transport wheels is combined with the rotors tilting forwards. Thus in transport position, the height dimension is reduced, load distribution on the tractor is optimal and road behaviour at high speed is perfect. GF 8712 10812 8712 T 10812 T

## **PLOT POINTS DESERVE YOUR**

Narrow plots and points will no longer be a concern for users of the new GF 8712 and 10812 mounted Gyrotedders and GF 8712 T and 10812 T trailed Gyrotedders thanks to the HLC (Headland Lift Control) rotor lift system. Simply activate the valve to lift the rotors a minimum of 50 cm from the ground, in less than 5 seconds.



#### 50 CM IN 5 SECONDES

Trailed or mounted machine, benefit from the speed of the HLC system that raises the rotors at headlands.

Your central rotors will reach a height of 50 cm and the outer ones will rise even higher. Gain confidence and work output with an easymanoeuvre tool:

- Reverse in points.
- Headland turns made simple.
- Cross your fragmented plots without folding the machine. Ditches are no longer a problem!
- High ground clearance of rotors prevents any forage build up when passing over large windrows.

## **ATTENTION TOO**

The HLC system provides:

- easy adjustments for fast, precise manoeuvres on uneven land.
- high quality forage, tedded once only at headlands to keep impurities to a minimum.



#### HIGH QUALITY FORAGE, EVEN IN THE POINTS

Tedding sharp-cornered plots can seem difficult when increasing the working width of your tedder. The HLC system, improves tedder reactivity considerably when reversing and manoeuvring. This ensures the quality of your forage over the entire plot even in the tightest fields. The impressive height of the HLC rotor lift system means you can:

- Easily pass over large amounts of forage without any of it building up around the wheels. The forage is turned once only including in headland areas.
- Reverse on uneven ground without picking up impurities (soil, stones) due to components touching the ground.

#### SMALL ROTORS. EXCELLENT DISTRIBUTION.

The GF 10802 T GII tedder has convinced the DLG testers among other points with its complete crop inversion and high distribution quality in grass silage and hay. Find below a brief summary of the DLG Fokus Test results.

Test criterion	Test result	Evaluation*	Comments
Power consumption in grass silage**	low/standard	+ (8 km/h) / o (12 km/h)	
Power consumption in hay**	very low	++	best possible evaluation in test
Crop pick-up	complete and tidy	N/E	regardless of the speed of travel
Transverse distribution in grass silage	very uniform	N/E	
Transverse distribution in hay	uniform	N/E	
Contamination in grass silage***	low	+	best possible evaluation in test
Contamination in hay***	low	+	best possible evaluation in test

Source: DLG Test Report 6245 F, 11/14.

\* Based on the DLG testing framework for Gyrorakes \*\* Possible evaluations: - / o / + / ++ (o = standard, N/E = not evaluated) \*\*\* Possible evaluations: - / o / + (o = standard, N/E = not evaluated)

### HIGH WORK OUTPUT. COMPACT.

The new large width GF 8712 and 10812 Gyrotedders are productive and compact. Our 8.70 and 10.80 metre machines won't take up all the space in your storage sheds, they will however, give you high work output and easy handling. You'll be able to work an average of 10 ha/hour with the GF 10812, the widest mounted machine in our range.



### DON'T BE AFRAID TO COUPLE THE MACHINE TO A SMALL TRACTOR

On the road, comfort is absolute.

Width and height do not exceed classic road dimensions. (3 metres wide, 3.25 and 3.65 metres high for the GF 8712 and GF 10812 respectively). Plot access is easy with the shorter length and substantial under-rotor clearance. The patented linkage system between the headstock and the beam ensures:

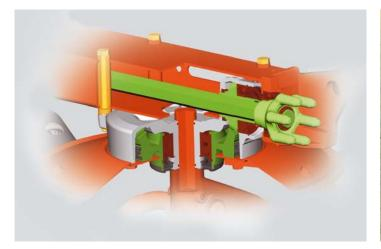
- Ideal road suspension,
- Perfect stability on turns and at work,
- Just the right load transfer between the machine and the tractor.





#### **QUALITY : TEDDING LIKE A 4-ROTOR**

The 1.5 metre small diameter rotors turn the forage completely. Individual rotor joints, identical spacing and asymmetrical tines ensure that all the forage is tedded, even when it is long or dense and on uneven ground. Adjust pitch angle in just 2 minutes (no tools required) to adapt to the quantity of forage.



#### **10 MINUTES PER DAY**

Maintenance consists in greasing the PTO shaft, no more. The DIGIDRIVE finger coupling and the rotors need no maintenance and a double seal prevents any lubricant leakage or dirt in the rotors.



#### 100% OF FORAGE TEDDED ON YOUR PLOT

Hydraulic oblique position setting comes as an option. It allows you to project forage up slopes.

GF 8712 T 10812 T

### HIGH OUTPUT WITH NO COMPROMISE ON TEDDING QUALITY

Don't miss out on our trailed Gyrotedders GF 8712 T and 10812 T. They combine outstanding manoeuvrability (with the HLC (Headland Lift Control) system) and unrivalled tedding quality.



#### **33% SHORTER DRYING TIME**

Tests have proven (see page 4) that small rotors accelerate drying time by around 33%. During testing, theoretical drying time for 30% of D.M. was 7 hours with large rotors and only 4.7 hours for small rotors. Pitch angle is more aggressive and forage is not only moved but turned. This results in faster drying and great quality forage. Pitch angle is adjusted easily, no tools required.



#### SIMPLY GREAT QUALITY FORAGE

Preventing impurities ensures the quality of forage. Each rotor has individual pivot and equal spacing for great ground contouring. Asymmetrical tines always operate parallel to the ground and turn the forage without scraping.



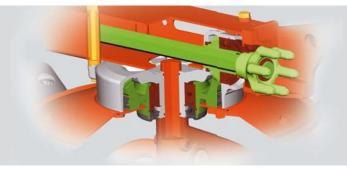
### DON'T BE AFRAID TO COUPLE THE MACHINE TO A SMALL TRACTOR.

On the road, comfort is absolute. It has one of the most compact transport positions on the market (3 metres wide, 3.15 and 3.30 metres high for the GF 8712 T and GF 10812 T respectively) which makes it very easy to handle. The 3-point linkage system and cleverly placed transport wheels provide just the right load transfer between the machine and the tractor for rotor lift during windrow crossing or folding/unfolding. Wide transport wheels (300 mm), located close to the machine's pivot axis enable easier manoeuvring. They make the machine reactive on bends and easier to drive.

### EASY ADJUSTMENT OF WORKING HEIGHT

To save time and ensure top quality output, height adjustment is made easy. Simply adjust the height of the tractor's link arms.





#### **10 MINUTES PER DAY**

Maintenance consists in greasing the PTO shaft, no more. The DIGIDRIVE finger coupling and the rotors need no maintenance and a double seal prevents any lubricant leakage or dirt in the rotors.



#### TED ALL THE FORAGE ON YOUR PLOT

Hydraulic oblique position setting comes as an option. It allows you to project forage up slopes.



#### GF 13012 17012

### TED UP TO 15 HECTARES (37 AC) PER HOUR FOR... ...HIGH OUTPUTS AND LESS DRYING TIME!

Both GF 13012 and GF 17012 are performing models, fitted with 12 and 16 rotors respectively, combining an exceptional tedding output with minimized drying time. This enables an even drying of the whole field and makes the best of weather windows when the crop is at the optimal stage: the ideal insurance to harvest quality forage!





#### HOW TO CROSS A WINDROWED FIELD WITHOUT MAKING A MESS

The design of KUHN's large-width Gyrotedders enables to lift all rotors together for headland turns. You will as well appreciate the considerable ground clearance under the rotors in order to avoid a second turn-over of already tedded forrage.



#### STRAIGHT AND NEAT EDGES

These extra-wide Gyrotedders also function well in small fields and have the ability to perform irreproachable work along field borders. A hydraulically controlled curtain deflector limits the discharge on the right side and is available as optional equipment.





#### AN INTELLIGENT DESIGN

The two outer sections are held in place by straps. They are used to reduce stress on the main frame and rotor structures. Thanks to the fastening to the rotor ends, the two sections remain perfectly stable, without any oscillation. The straps also double as safety guards, replacing the traditional metal guards that are heavy and often distorted or fragile after a few seasons. When folding for transport, the two straps automatically wind up like a safety belt.



### QUICK AND COMFORTABLE IN HEADLAND POSITION

The HLC headland control system makes it as easy as that: You simply have to activate the hydraulic valve to clear the rotors from the ground, allowing them in just a few seconds to pass over a ditch separating two fields or to make a headland turn. The high rotor ground clearance prevents forage from building up during manoeuvres over voluminous windrows.

## **ALL TERRAIN ADAPTAB**



#### INNOVATIVE GROUND CONTOURING

The 16 rotors of the GF 17012 model follow terrain changes as well as two 8-rotor or four 4-rotor tedders:

- The exclusive GSC (Ground Save Control) system allows the rotor gear train to swing independently of the carrying frame.
- The chassis weight is held by the large transport wheels during work. The small-diameter rotors adapt
- The small-diameter rotors adapt individually to the ground contours and carrying frame, thus ensuring efficient and fast forage turn over.
- The wheels, located as close as possible to the tines, limit the displacement of impurities into the windrows and ensure a long service life.

### INGENIOUS FOLDING KI

2

Unfolding or folding operations are very easy and fast







**Armand Ladonnet,** GAEC of the Sauvegarde, Lorraine, France.

The Frenchman has been tedding with the new generation GF 13012 tedder from KUHN and is especially satisfied with its high work quality:

"Winding terrain is not a problem, the machine follows without scraping the ground. Before the arrival of the GF 13012, we moved large quantities of soil in the bales during the tedding process. Since we started with this machine, there are no more impurities in the bales which allows obtaining even storage quality and no longer requires redirecting bales due to poor quality. If someone would take it away from us tomorrow, I don't know how we would manage. When we consider the work achieved with the previous machine with regards to the current one, there is no match, we can count on its reliability."

## 

### NEMATICS

QUICK ADJUSTMENT OF PITCH ANGLE


The tine height adjustment compared to the grass cover is done easily at one central point about where you can normally find the top link of a 3-point mounted machine. As far as the wheels are concerned, you only have to lift the rotors partially to reset the pitch angle.

Time lost in changing fields is reduced to a minimum, for maximum daily output.

### THE NEW REFERENCES ON THE MARKET







2.40 m

#### **DREAM DIMENSIONS!**

7.50 m

There is no need to extend your machine shed, the 17 m (55'8'') of GF 17012 won't take up any more room than some of the 10 m (32'8'') rotary tedders on the market! The road transport can also be done in absolute comfort:

- width and height do not exceed those of the tractor.
- easy access to fields with its reduced length, the position of the axle assembly and large rotor clearance.





#### **EVERY ROAD A HIGHWAY**

With a dedicated transport axle, poorly maintained roads or long distances are no longer a challenge:


- rotors not subject to transport shocks maximized longevity,
  excellent weight distribution,
  safe, stable transport, even at high speed.

According to national road regulations in force.



## ECONOMICAL, HIGHLY EFFICIE

Cost control is an essential issue on many farms. With the 102 series range, KUHN provides you with tedders which have all the features required for high-quality tedding without too much sophistication.





On the other hand, no need to worry, they are still KUHN machines: No short-cuts have been made in reliability or longevity. These values are part of our basic commitment.











#### SIMPLICITY AND PERFORMANCE

At work, the rotors faithfully follow the tractor, thanks to their pivoting headstock. Activate the hydraulic valve and the tractor lift raises the rotors for transport.

In this position, the rotors are automatically centred and locked; fast and safe transport.

#### INDIVIDUAL OBLIQUE POSITIONING

Each wheel can easily be adjusted obliquely and without tools for accurate tedding along edges, without losing or wasting precious forage.

### **FINDING POWERFUL HARVEST SYSTEM SOLUTIONS**

Recommended combination

Swaths from GMD disc mower in standard configuration or FC disc mower conditioner with swath deflectors open

Swaths from GMD disc mower with swath reduction kits or FC disc mower conditioner with swath deflectors closed

Swaths from front mounted GMD disc mower or FC disc mower conditioner

		GF 422	GF 502	GF 5202	GF 582/GF 5902
1.60 m	GMD 400 - 16				
2.00 m	GMD 500 - 20				
2.40 m	GMD 600 GII - 24 - 240				
2.80 m	GMD 700 GII - 28 - 280 -702 F - 280 F - 2810 - 2811 - 2820 F				
3.10 m	GMD 800 GII - 310 - 3110 - 3111 802 F - 310 F - 3120 F - 3125 F				
3.50 m	GMD 350 - 3510 - 3511 - 3525 F				
4.00 m	GMD 4010 - 4011				
4.40 m	GMD 4410 - 4411				
8.75 m	GMD 8730				
	DISC MOWERS				
	GYROTEDDERS				
	DISC MOWER CONDITIONERS	4.20	5.00	5.20	5.75/5.90
2.40 m	FC 243 - 244				
2.50 m	FC 250				
2.80 m	FC 283 - 284 - 280 F - 2860				
3.00 m	FC 313 - 314 - 303 - 313 F - 3125 F - 3160				
3.50 m	FC 353 - 3525 F - 3560				
5.00 m	ALTERNA 500				
8.13 m	FC 813				
8.80 m	FC 883 - 8830				

#### FOR A POWERFUL FORAGE HARVESTING CHAIN

The forage harvesting chain is only as strong as its weakest link. It's important that all machines do well interlock. This table will help you to select the correct tedder width to match your disc mower or disc mower conditioner. Also consult the KUHN ForageXpert app, which can support you in optimizing your harvest system according to your current equipment





Scan this code for direct access to the KUHN ForageXpert app.

GF 642/GF 6502	GF 7802/GF 7902	GF 8712 / 8712 T	GF 10812 / 10812 T	GF 13012	GF 17012
6.40/6.50	7.80	8.70	10.80		17.20
					⋕╤╤╤╤╤╪
Imperiation         Imperiation           Imperiation         Imperiation					

Technical specifications							
	GF 222 T	GF 422	GF 502	GF 582	GF 642	GF 5202	GF 5902
Working width DIN 11220 (m/ft)	2.60 / 8'6"	4.20 / 13'9"	5.00 / 16'5"	5.75 / 18'8"	6.40 / 21'	5.20 / 17'1"	5.90 / 19'4"
Work position width (m/ft)		4.66 / 15'2"	5.43 / 17'8"	6.00 / 19'7"	6.75 / 22'1"	5.85 / 19'1"	6.19 / 20'3"
Number of rotors	2	-	4		6	4	
Number of tine arms per rotor	6		6	5	6	7	5
Transport width (m/ft)	2.60 / 8'6"	2.50 / 8'2"	2.85 / 9'4"	2.40 / 7'9"	2.95 / 9'7"	2.99 / 9'8"	2.53 / 8'4"
Transport height (m/ft)		2.37 / 7'8"	2.72 / 9'	2.95 / 9'7"	3.30 / 10'9"	2.80 / 9'2"	3.02 / 9'9"
Transport length (m/ft)							
Oblique setting			Manual setti	ng on wheels			•
Rotor lift at headlands – HLC function						1	-
Wheel deflectors	-						
Tine deflectors		-					
Pitch angle setting – tool-free	-		Fiz	ked		3 positions	2
Rotor drive	-						
PTO speed	540						
Secondary transmission						-	
Free wheel				-			
Tyres - 2 central rotors	-		15*6.	00 - 6			16
Tyres – Outer rotors	-		15 * 6	.00 - 6			
Tyres- Transport undercarriage						-	
Spare wheel for rotors							
Setting to transport position	-				Ну	draulic vertical fold	ling
Position of outer rotors during transport	-		ing and manual rd pivot				
Linkage	Drawbar	3 point - 0	Cat. 1 and 2				
Headstock	-					Pivoting	
Stabilisation		-			Mech	anical stabiliser by	brake
Tractor hydraulic equipment	-	1	SA	1 DA	1 SA	1	DA
Tractor electric equipment							
Approx. min. PTO power (kW)		15		20	22	17	20
Approx. min. PTO power (hp)		20		27	30	23	27
Lighting and signalling			-		1		
Weight (kg/lbs)	225/496	452/996	522/1,150	690/1,521	850/1,874	660/1,455	810/1,787
Standard machine assembled (except options)							

◆ Standard <> Option - Not available

#### SIMPLY GREAT FORAGE!

#### Did you know that you can save up to 89 €/ha per year on concentrates simply by reducing the impurities in your forage from 4 to 2 % ?\*

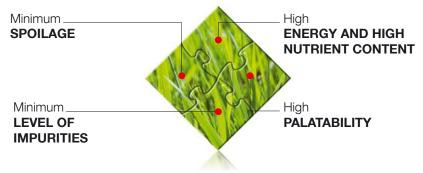
### We are with you when it comes to producing quality forage for higher profits.

We would like to pass on our know-how in forage production, gathered during several decades of producing hay/ silage making implements.

We provide advice for you to produce first-class animal feed.

We help you to understand the strong points of our machines in order for you to use them in an optimal way to preserve the quality of your forage.

#### SIMPLY GREAT FORAGE with KUHN expertise :



<sup>-----</sup> Find all our expertise on forage.kuhn.com

#### **GYROTEDDERS GF 102 SERIES - GF 1002 SERIES**

GF 6502	GF 7802	GF 7902	GF 7802 T GII	GF 7902 T GII	GF 8712	GF 10812	GF 8712 T	GF 10812 T	GF 13012	GF 17012
6.50 / 21'3"	7.80 / 25'5"	7.80 / 25'5"	7.80 / 25'5"	7.80 / 25'5"	8.70 / 28'5"	10.80 / 35'4"	8.70 / 28'5"	10.80 / 35'4"	13.00 / 42'6"	17.20 / 56'4"
6.96 / 22'8"	8.37 / 27'4"	8.09 / 26'5"	8.37 / 27'4"	8.09 / 26'5"	9.12 / 29'9"	11.20 / 36'7"	9.12 / 29'9"	11.20 / 36'7"	13.40 / 43'9"	17.70 / 58'
,	6			8	3	10	8	10	12	16
6		7		5		I	(	5		
2.99 / 9'8"	2.99 / 9'8"	2.99 / 9'8"	2.99 / 9'8"	2.99 / 9'8"	2.99 / 9'8"	2.99 / 9'8"	2.99 / 9'8"	2.99 / 9'8"	2.40 / 7'9"	2.40 / 7'9"
3.29 / 10'8"	3.36 / 11'	2.95 / 9'7"	3.53 / 11'6"	3.15 / 10'3"	3.35 / 10'9"	3.65 / 11'10"	3.15 / 10'3"	3.30 / 10'8"	2.68 / 8'8"	2.68 / 8'8"
									6.50 / 21'3"	7.50 / 24'6"
Mechanical centra	lised		🔶 - Hy	/draulic		<>- (connecting	rods + cylinder)		- right side cur	
					$\diamond$			•		
				•	•					
			•							
itions	3 positions	2 positions	3 positions				2 positions			
	By DIGIDRIVE sys	stem in forged, ca	se hardened steel							
			540						1,0	000
			With torq	ue limiter	-	-	With torq	ue limiter		-
				Standard					Integrated in the	central gearbox
50 - 8		16 x 9.50 - 8	16 x 6.50 - 8	16 x 9.50 - 8		18 x 8	8.5 - 8		16 x 6	.50 - 8
			16 x 6.50 - 8						16 x 6	.50 - 8
			26 x 12	.00 - 12	-	-	26 x 1	2 - 12	10.0 / 75 - 15.3	13.0 / 55 - 16
<	>								•	•
			Hydraulic – By r wheel train		Hydraulic ve	rtical folding	Hydraulic – By r wheel train	rotor folding and positioning	Assisted by elect with outer roto hydraulic ve pivoting forwa transport with sp	or folding then rtical folding ards and road
		Hy	draulic vertical fold	ling						
		3 points - Cat. 2							Drav	vbar
					Pivo	oting			-	
		dampers + on springs			2 powerful suspensio				-	
1 SA	11	DA	2	DA	11	DA		1 DA with fl	oat position	
-									1 7-pin c and 1 3-pin l	
22		3	80		36	40	36	40	59	73
30		2	10		50	55	50	55	80	100
				•						
920/2,028	1,085/2,391	1,150/2,535	1,430/3,153	1,515/3,340	1 380/3,042	1 620/3,571	1 760/3,880	1 980/4,365	2,800/6,175	3,400/7,500
-									Ye	es

KUHN SERVICES Maximize the use and productivity of your KUHN equipment

#### \*Certain services and equipment are available in all countr

#### KUHN SOS Order EXPRESS SPARE PARTS SERVICE 24/7

You urgently need spare parts? With KUHN sos order benefit from express delivery seven days a week, 365 days a year. Thus, you can minimize machine downtime considerably and increase your work output.

#### **KUHN** protect + The choice of professionals!

Benefit from 36 months in complete serenity because of KUHN's protect + warranty. You can concentrate exclusively on your work and the performance of your machine. Because this is what you expect, when investing in high-tech machinery.

#### KUHNİ tech For ever quicker repairs!

An unexpected technical problem always occurs at the wrong time. Your KUHN dealer can support you quickly and efficiently thanks to KUHN i tech. With this 24/7 online service, a quick and exact diagnosis is possible.

### KUHN finance

New machine necessary, financing unsure? Modernize your equipment and develop your farm with KUHN finance, in total safety and according to your needs and demands. We offer custom-made finance solutions, adapted to your requirements. **GF GYROTEDDERS** 

GF

## FIND YOUR CUSTOM-MADE TEDDER!

**GYROTEDDERS** 

	GF 422 / GF 502	GF 582 / GF 642	GF 5202	GF 6502 / GF 7902 / GF 8702	GF 7802	GF 7802 T GII	GF 7902 T GII	GF 8712 / GF 8712 T / GF 10812 /GF 10812 T	GF 13012 / GF 17012
Tedding quality: short crop	++	+++	++	+++	++	++	+++	+++	+++
Tedding quality: long and/or dense crop	++	++	+++	++	+++	+++	++	++	++
Reliability of rotor drive	+++	+++	+++	+++	+++	+++	+++	+++	+++
Adjustment comfort of border tedding system	+	+	++ (+++*)	++ (+++*)	++ (+++*)	+++	+++	+++*	++**
Rotor angle adjustment	-	-	+++	+++	+++	+++	+++	+++	+++

+++ optimum ++ very good + good o suitable - not available \*with optional hydraulic control \*\*with swath board curtain

#### Forage harvest implements from the leading manufacturer!



1. Rear disc mowers - 2. Rear drum mowers - 3. Front-mounted mowers and mower conditioners - 4. Rear disc mower conditioners 5. Triple gang mowers and mower conditioners - 6. Gyrorakes - 7. Belt mergers - 8. Tedder-rake combinations

### For more information about your nearest KUHN dealer, visit our website www.kuhn.com



Visit us on our YouTube channels

Your KUHN dealer



KUHN S.A.

4 Impasse des Fabriques - BP 50060 F-67706 Saverne CEDEX - FRANCE

#### KUHN NORTH AMERICA, INC.

1501 West Seventh Avenue - Brodhead, WI 53520 - USA

#### KUHN FARM MACHINERY PTY. LTD 313-325 Foleys Road - Deer Park, VIC, 3023 - AUSTRALIA

KUHN FARM MACHINERY (U.K.) LTD Stafford Park 7 - GB TELFORD/ SHROPS TF3 3BQ

Information given in this document is only for information purposes and is non-contractual. Our machines are in compliance with regulations in force in the country of delivery. In our literature, and for improved illustration of certain details, some safety devices may not be in operating position. When operating these machines, these devices must be in position in accordance with the requirements indicated in the operator's manuals and assembly manuals. Respect the tractor gross vehicle weight rating, its lift capacity and maximum load per axle and tyres. The tractor forct axle load must always comply with the regulations of the country of delivery (In Europe, it must reach minimum 20 % of the tractor net weight). We reserve the right to change any designs, specifications or materials listed without further notice. Machines and equipment in this document can be covered by at least one patent and/or registered design. Trademarks cited in this document may be registered in one or several countries.



MIMPRIMVER1\* To protect the environment, this leaflet is printed on chlorine-free paper. / Printed in France - 920 011 GB - 11.17 - Copyright 2017 KUHN - R 15.11.17