

Out there awaits



Tank 500

GO WITH MORE

Tank 500. Out there awaits.

Contents
Introduction
Design
Performance
Technology
Safety
Care
Hybrid
Colour
Dimensions
Specifications

- Page 1 Page 2
- Page 6
- Page 12
- Page 16
- Page 18
- Page 22
- Page 24
- Page 26
- Page 28
- Page 30



Say hello to GWM.

GWM is a world-renowned vehicle manufacturer. At GWM, everything we do is grounded in our corporate philosophy: 'improving little by little, every day.' From building worldclass research and development systems, which enable continuous innovation, to following the 'excessive investment' principle, which drives industry leadership, we relentlessly put our philosophy into practice. We are proud to make vehicles that combine the best components, technology and safety features from around the world while producing attractive SUV's for customers who take their vehicles offroad and urban traveling with a certain level of luxury. TANK is our premium off-road SUV model series which has taken the world by storm as highly regarded as a comfortable yet capable 4x4. We attribute our success to passion, drive and a commitment to listening to our customers.

The off-road just became more luxurious.

MTANK

5

Imposing in appearance and powerful in performance, this grand 7 seater SUV is as majestic as you can get driving off the beaten track. But don't let its stately looks fool you. This is one formidable vehicle that unleashes a remarkable amount of horsepower when needed.

Introduction







Every inch of this luxuriously appointed SUV has been meticulously considered just for you. On the outside it includes a magnificent and striking front grille, grand 18 inch alloy wheels and automatic Electric Side Steps* which make entering and exiting the vehicle an indulgent delight. Hop inside and you're instantly met with sumptuous heated and ventilated Nappa leather accented* seats that can be adjusted to your favourite driving positions, and a panoramic sunroof* that lets you bring the outside in on every trip to reignite your passion for driving.

Inspired exterior. Lavish interior.

7

Design



12 speaker Infinity™ sound system*




14.6" infotainment screen



64 colour ambient lighting*

9

Design



Purposefully designed centre console



8-way power driver seat adjustment + 4-way lumbar support*



Multi function faux leather steering wheel

11

Design

Purebred performance



Powered by a direct-injection 2.0 litre turbo four-cylinder petrol-electric engine, with a combined power output of 255kW and 648Nm of torque, the Tank 500 has enough performance to accelerate from 0-100km/h in just 8.3 seconds. Not bad for a vehicle that weighs a commanding 2,605kg and has a max towing capacity of 3 tonnes. Thanks to the GWM developed 9-speed automatic gearbox and 9 all-terrain driving modes including Sports, Snow, Sand, Rock, and Expert, there's almost nowhere this vehicle can't go. And after years of intensive innovation and development, GWM's independently designed Dedicated Hybrid Technology (DHT) is now an all-round master in high-efficiency, highperformance hybrid solutions

Powered by a directinjection 2.0 litre turbo four-cylinder petrolelectric engine, with a combined power output of 255kW and 648Nm of torque


Performance



High-tech for ultimate driving experience

In pursuit of excellence, the Tank 500 is the culmination of GWM's interior expertise and the very latest in advanced technologies. For starters, the large crystal clear 14.6 inch LED colour touchscreen lets you easily and efficiently experience your infotainment system on demand. The Infinity® 12-speaker sound system* provides superior audio quality for your favourite playlists and podcasts. And the heads up display* combines all vehicles data, speed, warning signals and nagivation directions.

Technology



Built to the safest standards.

This incredibly grand and luxurious SUV is also unbelievably safe. The Tank 500 comes with a comprehensive suite of active and passive safety systems designed to protect you and others on the road. Advanced safety features including Intelligent Adaptive Cruise Control, Rear Collision Warning, Emergency Lane Keep Assist, and Auto Intelligent Parking, all combine to give you peace of mind knowing that GWM is looking out for you and everyone else around you.

Safety

Protection from every angle.



The vehicle's smart active and passive safety technology including a 360-view camera, Auto Emergency Braking, Lane Departure Warning and Blind Spot Detection, will let you know who or what's in front, behind and either side of you every time you take the Tank 500 out for a drive.

GWM Care

Every GWM comes with GWM Care. It begins from the moment you take delivery of your vehicle and continues long into the future. Wherever the road leads, you can rest assured knowing that your GWM will be kept at its best for many years to come.



Year Unlimited KM Battery Pack Warranty
Year Unlimited KM Warranty
Year Roadside Assist
Year Capped Price Servicing

23

GWM Care

Driven by a new energy.

GWM's Dedicated Hybrid Technology (DHT) is at the core of our entire electrification roadmap. Each highly integrated, multi-mode petrol-electric hybrid engine comes with a powerful lithium ion battery providing greater performance, increased efficiency and minimal noise. Perfect for urban driving as well as off-road cruising, the multi-mode hybrid transmission delivers incredibly smooth, responsive take-offs and superior acceleration when you need it, reaching 0-100km/h in 8.3 seconds, all the while saving on fuel.

GWM vehicles are available in a range of stunning contemporary colours.




Standard Colour

Pearl White



Premium Colour (+\$595)

Premium Colour (+\$595)

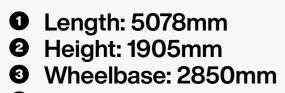


Premium Colour (+\$595)


Colour.

Blue & Cream leather interior. Nappa Leather Ultra model only. Available for Marble White and Crystal Black Ultra model.

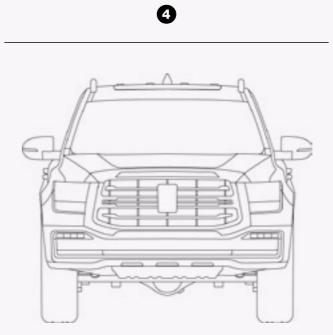
Black leather interior. Lux model features faux leather. Ultra features Nappa leather.



- **4** Width: 1934mm



3



Dimensions.

Dimensions

		Lux Hybrid	Ultra Hybrid		
Dimensions	Length/Width/Height (mm)	5078 x 1934 x 1905	5078 × 1934 × 1905	Chassis & Steering	Electric Power Steering (EPS)
	Wheelbase (mm)	2850	2850	Continued	Electric steering wheel adjustment
	Front/rear wheel track (mm)	1635	1635		(4-Directions)
	Min ground clearance (mm)	224	224		Dynamic torque steering
	Approach angle	30°	30°		Steering mode adjustment (Light/Comfort/Sport)
	Breakover angle	22.5°	22.5°		Turning circle – kerb to kerb (m)
	Departure angle	24°	24°		Front Differential Lock (Electric)
Engine	Displacement (cm ³)	1998	1998	-	Rear Differential Lock (Electric)
	Maximum power (HM@rpm)	Electric motor 78kW Petrol engine 180 @ 5500-6000	Electric motor 78kW Petrol engine 180 @ 5500-6000		Low Range with Center diff lock
	Maximum power (kW@rpm)	Combined 255kW	Combined 255kW		Launch Control
	Maximum torque (Nm@rpm)	Electric motor 268Nm Petrol engine 380 @ 1700-4000 Combined 648Nm	Electric motor 268Nm Petrol engine 380 @ 1700-4000 Combined 648Nm	-	Driving Mode (Eco, Normal, Sports, Snow,
	Bore x stroke (mm)	82 x 94.6	82 × 94.6		Sand,Rock, Mud, Auto, Expert) + 4H/4L
	Compression ratio	11.0 : 1	11.0 : 1		Off-Road Cruise Control(CCO)
	Fuel consumption - combined ²	8.5L/100km	8.5L/100km		Tank Turn Assist
	Co2 g/km ²	199	199		Manual Tailgate
	Recommended fuel octane rating	91	91		Manual Tailgate w/ soft close
	Emission standard	Euro 5	Euro 5		
Transmission	9-Speed Hybrid Automatic Transmission	•	•		Side steps - fixed
	(9HAT) Driveline	4WD	4WD		Retractable side steps - electric
	Driveline	1st 5.288	1st 5.288		Automatic windscreen wipers
		2nd 3.243	2nd 3.243		Rear Windscreen Wiper
		3rd 2.252 4th 1.636	3rd 2.252 4th 1.636		Roof rails
	Coorretion	5th 1.211	5th 1.211		Sunroof - Electric
	Gear ratios	6th 1.000	6th 1.000		Panoramic Sunroof - Electric
		7th 0.867 8th 0.717	7th 0.867 8th 0.717		Shark fin antenna
		9th 0.598	9th 0.598		Trailer Power Outlet
Wheels	Size	reverse 4.648 265/60 18"	reverse 4.648 265/60 18"		Under carriage protection
wheels	Size Spare wheel	203/00 18	203/00 10		Door handle: Body Colour
Brakes	Front and rear	Vented	Disc Brake		Door handle: Chrome accented
Diakes	Electronic park brake with Auto hold			Interior	Sunglasses holder
Suspension	Front Suspension (kg)	Double wishbone independent	dent coil sprung suspension		Faux leather steering wheel
Suspension	Rear Suspension (kg)		il sprung suspension		Heated Steering Wheel
Weights and	Braked towing capacity ³ (kg)		000		Paddle Shifter
capacities	Unbraked towing capacity ³ (kg)	750	750		Wireless Charger
	Kerb weight ¹ (kg)	2,605	2,605		Front row 12V Power Outlet
	Tare weight ¹ (kg)	2,432	2,526		Second row 12V Power Outlet
	Gross Vehicle Mass ¹ (kg)	3,395	3,395		Luggage cover
	Gross Combined Mass (kg)	6,705	6,705	-	Luggage tie down points
	Payload (kg)	790	790		Electronic Clock
	Seating capacity	7	7	Air conditioning	3-zone climate control
	Water wading depth (mm)	800	800		2nd row A/C control
	Fuel tank capacity (L)	80	80		Rear A/C Outlet - Top/Under
	Cargo volume behind 1st row	1450	1450		A/C fragrance system
	(2-seat mode)	1459L	1459L		Auto defogging
	Cargo volume behind 2nd row (5-seat mode)	795L	795L	Seats	Faux leather seats
	Cargo volume behind 3rd row (7-seat mode)	98L	98L		Nappa leather accented seats Front seats: Heated

Specifications.

Lux Hybrid	Ultra Hybrid
	•
•	•
-	•
•	•
11.2	11.2
	•
•	•
	•
	•
•	¥
•	•
	•
•	
	•
	•
•	•
	•
•	
	•
•	•
•	•
	•
•	•
•	•
	•
•	•
•	•
•	
•	•
•	
	•
	•
-	•
	•
	•
	•
-	—
	•
	•
-	
	•
-	

Specifications

Front seats: Ventilated + Massage Front Seat Memory + Welcome Function 8-Way Power Adjustable + 4-way adjustable lumbar support Driver Seat Adjustment Front Passenger Seat: 4-Way Electric Adjustment Front Passenger Seat: 6-Way Electric Adjustment

Front Seat: Manual 2-way adjustable headrest

		Lux Hybrid	Ultra Hybrid			
Seats	Front Seat: Manual 4-way adjustable headrest		•	Safety	Type Pressure Monitor System (TPMS)	
	60:40 folding 2nd row seats	•	•		Driver & front passenger SRS airbags	
	2nd row central armrest with cup holder	•	•		Front side SRS airbags	
	2nd row seats: ventilated				Curtain SRS airbags	
	2nd row seats: manual adjustable				Centre SRS airbag	
	2nd Row Seat: Manual 2-way	•	•		Seatbelt warning (All Seats)	
	Adjustable With Easy Entry	•	•		Front Seatbelt Pre-tensioners With Load Limiters	
	2nd Row Seat: Manual 2-way Adjustable Headrest	•	•		2nd row Seatbelt Pre-tensioners With Load Limiters (outer seats)	
	Manual folding 3rd row seats	•			ISOFIX anchor points x2	
	Electric folding 3rd row seats		•		Rear Row Children Monitor	
Entertainment	12.3 inch Full Colour Instrument Cluster with Brightness Adjustment	•	•		Child-lock rear doors	
	14.6 inch Full Colour Touch Screen				Electronic Stability Control (ESC)	
	Infotainment System				Brake Assist System (BAS)	
	Radio FM / AM				Hill Ascent/Descent Control	
	Digital Radio DAB+ Bluetooth®				ABS+EBD+TCS+RMI+ESC	
	Head Up Display (HUD)	•			Adaptive Cruise Control (ACC)	
	Front and rear USB Type A + Type C	•			Auto Emergency Brake (AEB)	
	USB Port for Dash camera	•	•		Actio Entergency Drake (ALB)	
	8 speakers	•				
	12 speakers Infinity®				Low Speed AEB	
	Wireless Apple CarPlay® 5 +	•	•		Front Collision Warning (FCW)	
	Android Auto ^{™ 4}				Lane Departure Warning (LDW)	
	Speed sensing volume Active Noise Cancelling (ANC)	•			Lane Keeping Assist (LKA)	
Security	Keyless entry (front)			_	Lane Central Keeping (LCK)	
Security					Traffic Sign Recognition (TSR)	
	Push button start				Traffic Jam Assist (TJA)	
	2 Smart Keys	•			ICA + Intelligent Turning	
	Engine Immobiliser	•	•		Emergency Lane Keeping (ELK)	1
	Remote Central Locking	•	•		Smart Dodge	
	Speed sensing central locking (15KM/H)	•	•		Door Open Warning (DOW)	
	Door ajar warning system	•	•		Rear Collision Warning (RCW)	
	Connected car app	•	•			
Glass	Rear privacy glass	•	•		Lane Change Assist (LCA)	
	Soundproof Glass (Front Windshield)	•			Rear Cross Traffic Alert (With Brake)	
	Soundproof Glass (Rear Door+Front Windshield)		•		Front Cross Traffic Alert (With Brake) Emergency Signal System (ESS)	+
	Auto window close function	•	•		Driver Fatigue Monitor System(DFMS)	1
	Auto Fold + Heated + Electric Adjustment	•			Reverse Assist	1
	Power External Mirror With Indicator				Auto Parking Assist	1
	Auto Fold + Heated + Memory Assist + Electric Adjustment Power External Mirror With Indicator and Puddle Lights		•		360°View Monitor	
	Front Sunvisor with vanity mirror with lights	•	•		Clear chassis view	
	Auto-dimming rear view mirror	•	-		Front Parking Sensor	
	2nd row manual window shades	_			Rear Parking Sensor	
	Rear Demister				Speed Warning Adjustment	

Specifications.

Lux Hybrid	Ultra Hybrid
•	•
•	•
•	•
•	•
	•
	•
•	•
•	•
•	•
•	•
•	•
•	•
•	•
•	•
•	•
•	•
•	•
•	•
•	•
	•
•	•
•	•
•	•
•	•
•	•
•	•
•	
•	•
•	•
	•
•	•
•	
•	
•	
•	
•	
-	
•	
6	6
6	6
•	•

		Lux Hybrid	Ultra Hybrid
Lighting	LED Headlights	•	•
	LED Taillights	•	•
	Auto low beam	•	•
	Auto high beam	•	•
	Front fog lamp with steering auto light	•	•
	Rear Fog lamp	•	•
	DRL (Daytime Running Light)	•	•
	High-Mounted Stop lamp	•	•
	Headlight "Follow me home" Function	•	•
	Ambient Lighting (64 Colour)		•
	Reading lamp	•	•
	Luggage Lighting	•	•
	Side Roof Lamp	•	•
	Glovebox Lighting	•	

Disclaimer:

¹ Weights/mass/volumes/dimensions are approximate and subject to individual vehicle variances, and should be confirmed before fitting any accessories, towing or otherwise relying on this value

² Results achieved in ADR81/02 fuel consumption testing. Resultsproduced in laboratory test conditions, using sample vehicles without fitment of accessories/customisation, and do not reflect real world driving. Figures should only be used for comparative purposes.

³ Towing capacity subject to regulatory requirements, tow bar and vehicle design and towing equipment limitations.

⁴ Android Auto[™] is a trademark of Google LLC. Requires compatible device, USB connection, mobile data, network reception and GPS signal. Mobile usage at user's cost. Functionality subject to change.

⁵CarPlay[®] is a trademark of Apple Inc in the U.S. and other countries. Requires compatible device, USB connection, mobile data, network reception and GPS signal. Mobile usage at user's cost. Functionality subject to change.

Specifications.



Specifications



For more information visit gwmanz.com/au

GWM Australia reserve the right to alter vehicle specifications and equipment levels without notice. Some equipment featured on vehicles in this brochure may not be available or may be optional. To the extent permitted by law, GWM Australia shall not be liable to any person as a result of reliance on the content of the brochure. Always check with your local GWM Dealer for the latest product specifications.

Information in this brochure is current as at 25/03/2024. Edition Code: GWMA 25-03-2024. Copyright © GWMA. All rights reserved.