

Contents

04	Introduction
05	Exterior
07	Interior
09	Technology and Safety
11	Highlights
13	Colours & Upholstery
15	Volkswagen Accessories
17	5 Year Warranty

Volkswagen Choice

Specification Highlights

18

19







The Tiguan It changes everything

It's not often that an SUV comes along that changes the way people think about driving. The latest Tiguan is that vehicle, a stunning addition to Volkswagen's fleet that sets new benchmarks in terms of style, refinement and pure driver appeal.

With a sleek design that conveys its sporty intent and proportions that allow generous levels of space and comfort inside the cabin, the Tiguan could just be the best-looking SUV on the road.

The Tiguan's performance is every match for its visual appeal. Powered by TSI petrol engine technology, and with 4MOTION all-wheel drive available in the Comfortline and Highline variants, the Tiguan is as capable off-road as it is around town and on the highway. And together with BlueMotion Technology as standard, you can count on the Tiguan for excellent fuel efficiency.

Outstanding levels of safety, technology and connectivity are a Tiguan hallmark and help set it apart from other vehicles in its class.

Not only has the Tiguan received an array of technological innovation to improve driving dynamics, the addition of active safety features as standard makes the Tiguan one of the most confidence-inspiring SUVs ever to be released.

Inside, the Tiguan combines stylish sophistication and space with driver aids designed to make driving as pleasurable as possible.

Premium appointments throughout hint at levels of luxury rarely seen in this grade of vehicle, while impressive infotainment options help put the world at your fingertips.

Exterior

The latest Tiguan extends the appeal of Volkswagen's latest brand architecture with a vehicle that is at once stylish and commanding.

The model exudes strength and solidity thanks to its balanced proportions and long wheelbase. Its low profile also gives it a crouched, sporty look that is only enhanced by its sleek lines and well-proportioned curves. This is a vehicle that is rugged and elegant in equal measure.

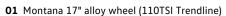
The Tiguan presents a confident face to oncoming traffic, with angled headlights and LED daytime driving lights with integrated chrome strips (in the Comfortline and Highline) sitting below a high bonnet complete with V-shaped character lines. Side and central air inlets with honeycomb pattern are distinctive elements that add to the appeal of the Tiguan's façade.

In profile, the Tiguan's angular look is aided by a striking shoulder line with integrated door handles. In Comfortline and Highline trim, the addition of a chrome finish to the window frames, lower body strip and roof rails gives the Tiguan a premium look.

From behind, the eye is immediately drawn to the Tiguan's large rear window and the continuation of the side shoulder line through the tailgate. LED tail lights are a feature across the entire range, as is the protruding diffuser with integrated parking sensors. Trapezoidal exhausts left and right on the 162TSI Highline give it a purposeful appearance.

Select the optional R-Line package on the Highline variant and the Tiguan receives a thorough sports styling transformation complete with R-Line bumpers, side sills, rear roof spoiler and exclusive R-Line badging.

A variety of appealing alloy wheels help set the Tiguan apart from its competitors. Among those available are 17-inch Montana (Trendline) wheels, 18-inch Kingston (Comfortline) wheels, through to the 19-inch Auckland wheels (Highline) and an imposing 20-inch Suzuka wheels as part of the optional R-Line package.



⁰² Kingston 18" alloy wheel (110TSI & 132TSI Comfortline)









⁰³ Auckland 19" alloy wheel (162TSI Highline)

⁰⁴ Suzuka 20" alloy wheel (Optional R-Line Package)



Interior

The Tiguan wouldn't be a Volkswagen if it didn't convey a sense of refined comfort with every touch.

The dashboard itself is the epitome of clean and functional design, with everything the driver needs readily at hand. The cockpit has been designed to make the driver feel in charge and completely at one with the vehicle. A high-positioned gearshift and leather multi-function steering wheel with gearshift paddles (in the Highline) are just two examples of Volkswagen's focus on driver enjoyment.

Just because the cabin is practical doesn't mean it loses in terms of visual appeal. Decorative inserts in the dashboard and extending through to the rear are reminders that the Tiguan has been designed to look good as well as function perfectly.

Infotainment is front and centre with a high resolution 8 inch Composition Media screen (Trendline only), Discover Media with Satellite Navigation (Comfortline only) and Discover Pro 9.2 inch (Highline only) infotainment system complete with smartphone glass appearance and clever App-Connect[∼] technology. Your phone connects via a USB interface, putting selected apps on your Apple[®] or Android[™] smartphone device immediately at your fingertips. There are two USB ports available at the front for App-Connect[∼] and one in the rear for charging. Passengers can now also use the Tiguan's Media Control technology to select music and more via their smartphone or tablet.

A key feature of the Tiguan's interior is undoubtedly its generous luggage capacity. At 615 litres with the seats up (and in the forward position), and expandable to 1655L with the seats folded, there is no need to worry about loading that extra suitcase or box of groceries. A low loading sill makes for easy use of the boot space, as does a luggage compartment floor that can be adjusted to two different heights.

If exceptional space weren't enough, the Tiguan has been designed to be as practical as possible. Front seat backrest-mounted tables in the Comfortline and Highline are a versatile feature in as is the dashboard compartment for easy storage of sunglasses and other small items.









- 01 Direct Shift Gearbox (DSG)
- 02 Frameless rear view mirror
- 03 Discover Pro 9.2" infortainmennt system with Satellite Navigation
- **04** Luggage Capacity



Performance

Three TSI petrol engines are available in the Tiguan, each tailored to suit different driving demands.

The entry-level 1.4-litre 110kW TSI engine is economical and sprightly. Volkswagen's 2.0 litre 132kW TSI engine (available in the Comfortline) is for those drivers who want added performance, while the Highline's top spec 2.0-litre 162kW TSI offers a premium driving experience with even more outstanding power and torque delivery.

Available on the 132TSI Comfortline and Highline variants is Volkswagen's 7-speed DSG transmission and 4MOTION technology.

For added confidence in challenging driving conditions, you can't go past Volkswagen's 4MOTION all-wheel drive system with Active Control.

Active Control allows the driver to tailor his or her driving experience by choosing one of four special all-wheel drive modes (snow, on-road, and two off-road settings: one automatic and one variable) via a rotary switch. A central mode button activates the Driving Profile Selection, which offers further personalisation of the on-road mode with Normal, Sport and Eco profiles available to the driver.

The Tiguan Highline receives innovative Adaptive Chassis Control, which constantly adjusts the suspension to the road conditions and driving situation via electrically controlled dampers. The driver can select from one of three different ride settings –Normal, Sport and Comfort – to alter the Tiguan's damping characteristics.



01 4Motion Active Control (132TSI Comfortline and Highline only)



Technology and Safety

The Tiguan offers a unique and extensive range of intelligent technology which makes an efficient and pleasurable drive, whilst also providing peace of mind through its safety features.

Among the advanced driver assistance systems included as standard are Front Assist with City Emergency Brake* (City EB) and Pedestrian Monitoring* functions, which use a radar sensor to help avoid or mitigate an impact with a vehicle or pedestrian in front of the vehicle. Another safety feature is Lane Assist* with Adaptive Lane Guidance, which helps keep your Tiguan on track by detecting if the vehicle is straying from its intended course and gently counter-steering it back into the lane.

Parking in a cinch with Park Assist*, which uses a Rear View Camera* and sensors front and rear to identify spaces and guide drivers into and out of them automatically.

Additional standard inclusions are Driver Fatigue Detection* which monitors driver behaviour to identify signs of fatigue and provides the driver a visual and audible signal when it's time to take a break, and clever Multi-collision Brake technology, which automatically initiates braking after a collision to prevent or minimise the severity of subsequent collisions.

Volkswagen's Driver Assistance package (optional on Comfortline and standard on Highline) provides the driver extra peace of mind with a suite of advanced features to assist day-to-day driving. Adaptive Cruise Control (ACC)*, Traffic Jam Assist* and Side assist^* with Rear Traffic Alert* are all exceedingly helpful in busy traffic situations, while Emergency Assist* acts to bring your Tiguan to an emergency stop in the unlikely event that the driver is incapacitated.

Optional as part of the Sound and Vision package is 360-degree Area View*, which uses strategically placed cameras to provide a bird's eye view of the area around your vehicle. In addition, the high-resolution Active Info Display behind the steering wheel puts everything you need right in front of you, including driver assistance and vehicle functions.





01 Side Assist*^

⁰² Front Assist with City Emergency Brake (City EB)*

[^]Side Assist is available on the Highline variant only.

^{*}Safety technologies are designed to assist the driver, but should not be used as a substitute for safe driving practices



Highlights

An impressive amount of technology has been added to the Tiguan that, in combination with a number of comfort aids, help maximise levels of driver enjoyment.

Standard in Comfortline and Highline variants, the automatically operated tailgate allows for fuss-free opening and closing of the rear door. With the Easy Open function, the tailgate can be opened simply by swiping a foot in front of a sensor, making it enormously convenient when carrying a load of shopping. Closing the tailgate is as easy as pressing a button or kicking to close.

Elsewhere around the Comfortline and Highline variants, full LED headlights with Dynamic Cornering lights offer exceptional illumination of the road ahead and when turning.

Great care has been taken to improve driver and passenger comfort, which is why the Tiguan features a generation of seats with updated foam contours and on Highline models electrically adjustable front seats with memory. Choose the Highline variant and feel the difference offered by Black Vienna leather appointed upholstery*.

Driver and passengers can choose the temperature that suits them courtesy of Air Care 3 Zone Climate Control Air-conditioning (Comfortline and Highline). Up to three different temperatures and air volumes can be selected (for driver, front passenger and rear cabin) with the added benefit of an air quality sensor and anti allergen filter to maintain optimum air quality.

For the ultimate fit-out of your Tiguan Highline, the optional R-Line package offers a suite of features such as R-Line body styling, R-Line interior, 20-inch Suzuka alloys wheels and progressive steering.







 ${\bf 01~\&~02}$ Air Care 3 zone automatic climate control with allergen filter and air cleaning function

03 Electronically-operated tailgate with Easy Open and Close




Colours & Upholstery

Tiguan seats offer levels of comfort and lateral support, and come in one of three upholstery grades. The Trendline features Black Cloth, while the Comfortline comes with Black Comfort Cloth as standard. The Highline features Storm Grey Vienna leather appointed upholstery# (only available in Highline models) or Black Vienna leather appointed upholstery# (also optional with the Comfortline in the Luxury Package) for the highest level of driver comfort and luxury.

In terms of exterior paint, the Tiguan comes in a variety of appealing colours, with Metallic and Pearl Effect available at an optional extra cost. Choose Pure White as a solid paint finish, or make a statement with one of a range of metallic finishes, including Atlantic Blue Metallic⁺, Ruby Red⁺, Tungsten Silver and Indium Grey. Deep Black comes in Pearl Effect paint finish for an added twist of exclusivity.

Please note that Metallic and Pearl Effect paint are optional at extra cost. The print process does not allow for exact reproduction of the exterior or the upholstery colours. Please contact your Volkswagen Dealer for further information on colours and upholstery combinations.









- 01 Black Cloth seat upholstery
- 02 Black Comfort Cloth seat upholstery
- **03** Black Vienna leather appointed upholstery#
- 04 Storm Grey Vienna leather appointed upholstery#

[#] Leather appointed seats has a combination of genuine and artificial leather, but are not wholly leather.

⁺ Colour not available in combination with the optional R-Line package.











- Pure White
- Tungsten Silver Metallic
- Indium Grey Metallic
- **09** Atlantic Blue Metallic⁺
- 10 Deep Black Pearl Effect

Volkswagen Accessories

Volkswagen Genuine Accessories ensure your Volkswagen remains 100% Volkswagen. The extensive range of Tiguan Genuine Accessories provides you with the opportunity to adapt your Tiguan even more precisely to your individual needs. From transport, exterior and interior solutions to alloy wheels that perfectly complement your Volkswagen, your every need is catered for.

For the full range, please visit https://www.volkswagen.com.au/en/owners/volkswagen-accessories.html.



Comfort & Protection



01 Luggage compartment tray

Part. no. 5NA061161



02 Sunblind set



03 Rubber floor mats



Part. no. 5NC06150282V (front) Part. no. 5NA06151282V (rear)

Part. no. 5NA064365

Sports & Design



04 Loading sill plate

Part. no. 5NA061195A



05 Underbody design element (Not for R-line)

Part. no. 5NA071608



06 Tailgate protective strip

Part. no. 5NA071360

Transport



07 Side steps Part.no 5NA071691 (Not with mud flaps)



08 Roof bars Part.no 5QF071151



09 Surfboard carrier Part.no 000071120HA



10 Ski & Snowboard carrier



11 Bicycle carrier Part.no. 000071128F



Part.no. 000071200AD (340L) Part.no. 000071200AE (460L)



13 Towbar kit

Travel & Comfort

14 Tablet holder







16 Bag hook 17 Volkswagen foldable box

15 Coat hanger





5 yearsUnlimited Kilometre Warranty

At Volkswagen, we pride ourselves on the highest quality standards that come with German engineering.

We back this commitment with a 5 year unlimited kilometre warranty on all new Volkswagen vehicles*.



1 year Roadside Assist

Every new Volkswagen comes with a 1 year Roadside Assist membership[^].

That's 24 hour roadside assistance, emergency accommodation, car rental and towing as well as property and other assistance, all included for added peace of mind.



Volkswagen Care Plans

Volkswagen Care Plans† have you covered for your first 3 or 5 scheduled services, providing you savings off the total Assured Service Pricing RRP. It's convenient, hasslefree scheduled servicing easily available for purchase at your local Volkswagen Dealer.



AssuredService Pricing

Assured Service Pricing# gives you the transparency of knowing how much your service will cost up front.

Our Volkswagen Dealers have access to the latest diagnostic equipment and tools. Plus, they use Volkswagen Genuine Parts® to ensure your Volkswagen stays a Volkswagen.

You're in safe hands at your Volkswagen Dealer when it comes to servicing.

#Assured Service Pricing applies to the first 5 standard scheduled services of your vehicle which are scheduled to occur at every 15,000 km/12 month interval (whichever occurs first) or for Volkswagen Crafter models only, 20,000 km/12 month interval (whichever occurs first). On or before 31 December each year, Volkswagen will publish the maximum price for a specified Scheduled Service that will be applicable from, and remain fixed for, the following calendar year only. For details on the Eligible Model List, pricing, items not included and for full terms and conditions, please see https://au.volkswagen.com.au/service-pricing-guide.

^{*}Conditions and exclusions apply, see https://www.volkswagen.com.au/en/owners/warranty.html. Your rights under this warranty are provided in addition to, and in some cases overlap with, consumer guarantees under the Australian Consumer Law and do not limit or replace them.

[^]Volkswagen Roadside Assist is provided by AWP Australia Pty Ltd ABN 52 097 227 177 trading as Allianz Global Assistance, under an arrangement with Volkswagen Group Australia Pty Limited ABN 14 093 117 876. Conditions and exclusions apply, see https://www.volkswagen.com.au/en/owners/roadside-assist.html.

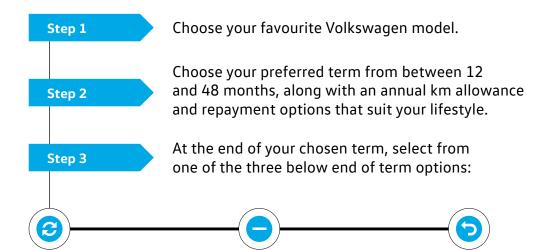
[†]Volkswagen Care Plans are available at participating Volkswagen Dealers for all models and covers standard items as contained in each scheduled service interval only. These Care Plans can only be purchased prior to the first scheduled service and up to 22,500 km/15 months (whichever occurs first) for all models except Volkswagen Crafter models, which is 30,000 km/15 months (whichever occurs first). The timeframe takes effect from when the vehicle is first reported in our system as 'sold'. Discount structure varies by model. For details of what is not included in a scheduled service, see https://www.volkswagen.com.au/en/owners/volkswagen-care-plans.html.

Volkswagen Choice



Naturally we understand that your Volkswagen represents a valuable investment, so we understand that you want to maintain it in premium condition. Volkswagen Choice is a finance program tailored to the requirements of Volkswagen owners by providing assurance around your Volkswagen's future value, whilst offering simple monthly instalment financing options.

Whether you are selecting your new Volkswagen for business or personal use, you can choose the contract term that best suits your requirements. Enjoy the confidence that comes from having locked in a minimum value up front to be attributed to your vehicle at the end of your contract[^]. There are also no account keeping fees with a fixed interest rate.



Trade in

If you wish to trade-in your Volkswagen for a new vehicle, all vou need to do is return it to the dealership. If the trade-in value is higher than the Guaranteed Future Value[^], you can use this equity towards your new vehicle purchase.

Retain

If you prefer to retain your Volkswagen, simply let us know. Provided that you also meet the relevant payment obligations under your contract, you can purchase your vehicle outright for the Guaranteed Future Value price locked in at the start of the contract^. Then your Volkswagen is yours to keep. Or you can choose to refinance your balloon at the end of the term.

Return

All you need to do is hand your car back and, if the vehicle meets the agreed kilometre and fair wear and tear requirements[^], you will have no more to pay.

[^]The Volkswagen Choice Program consists of an option to return the vehicle to Volkswagen Financial Services (VFS)** at the end of the term and require VFS to purchase the vehicle at price known as the Guaranteed Future Value (GFV) as determined by VFS . At the end of the term, you can elect to: (1) trade-in the vehicle; (2) exercise the option to return the vehicle by paying the GFV, which is a lump sum owed to VFS at the end of the loan term after all repayments have been made. You will be liable for any loan contract deficit and additional charges, if you exceed the nominated kilometre allowance and/or the vehicle is not in an acceptable condition. Available on new and demonstrator Volkswagen vehicles for selected models. Contact your nearest Volkswagen dealer to verify eligible vehicles for this program. Fleet, government, rental buyers, hire car and chauffeur companies excluded.

Specification Highlights

For more information on features and specifications, please download the specification sheets available at www.volkswagen.com.au.

Trendline	Comfortline		Highline
110TSI 1.4L 110kW / 250Nm	110TSI 1.4L 110kW / 250Nm	132TSI 2.0L 132kW / 320Nm	162TSI 2.0L 162kW / 350Nm
6 speed DSG & Front wheel drive	6 speed DSG & Front wheel drive	7 speed DSG & 4MOTION	7 speed DSG & 4MOTION
 Front Assist with City EB and Pedestrian Monitoring* Lane Assist with Adaptive Lane Guidance, Park Assist & Rear View Camera* Halogen Headlights 17" Montana alloy wheels 8" Composition Media system App-Connect~ and 3x USB ports Front and rear parking sensors with Manoeuvre Braking Auto headlights and wipers Driver Fatigue Detection* system Black roof rails 	 Electronically-operated tailgate with Easy Open & Close Dynamic LED Headlights 18" Kingston alloy wheels 8" Discover Media navigation system with Media Control Keyless Access and start Electrically foldable exterior mirrors Air Care 3-zone climate control air conditioning Driving profile selection with 4MOTION Active Control Overhead storage Carpet mats front and rear Chrome roof rails and additional chrome elements 		 Adaptive Cruise Control* Side Assist* Rear Traffic Alert* Emergency Assist* Traffic Jam Assist* Adaptive Chassis Control 19" Auckland alloy wheels Vienna leather appointed upholstery# Heated front seats Electrically adjustable front seats with memory function 9.2 inch Discover Pro satellite navigation system with Gesture Control Ambient interior lighting Dynamic Light Assist
	Optional Metalli	c / Pearl Effect paint	
Optional Driver Assistance package Adaptive Cruise Control, Side Assist with Rear Traffic Alert,	Optional Sound & Vision package Active Info Display, Area View, Dynaudio interior lighting	premium sound system & Ambient	Optional Sound & Vision package Active Info Display, Area View & Dynaudio premium sound system
Emergency Assist, Traffic Jam Assist & Electrically foldable exterior mirrors	Optional Luxury package Vienna leather appointed upholstery#, e memory function, heated front seats an		Optional R-Line package R-Line body styling, R-Line interior, 20" Suzuka alloy wheels and progressive steering
	Optional Driver Assistance* package Adaptive Cruise Control, Side Assist with Traffic Jam Assist & Dynamic Light Assis	Rear Traffic Alert, Emergency Assist, t	Optional panoramic electric glass sunroof

^{*}Safety technologies are designed to assist the driver, but should not be used as a substitute for safe driving practices.

-App-Connect is compatible for selected apps with the latest smartphone versions of iOS and Android, active data service, and connection cable (sold separately).

#Leather appointed seats has a combination of genuine and artificial leather, but are not wholly leather.



132TSI Comfortline Specifications Highlights 22

Tiguan

Volkswagen Group Australia Pty Ltd 24 Muir Road Chullora NSW 2190 ABN 14 093 117 876

Printed in Australia April 2020

Publication: VWPTIGMY205

Important information

Apple CarPlay® is a registered trade mark of Apple Inc. Android Auto™ is a registered trademark of Google Inc. MirrorLink® is a registered trade mark of Car Connectivity Consortium LLC. Bluetooth® is a registered trade mark of Bluetooth SIG Inc.

Volkswagen is distributed by Volkswagen Group Australia Pty Ltd, 24 Muir Road, Chullora, NSW 2190, ABN 14 093 117 876. Specifications are as planned at April 2020, for Model Year 20.5 and are subject to change without notice or obligation. All information in this brochure is correct at the time of publication, however variations may occur from time to time and Volkswagen, in so far as it is permitted by law to do so, shall not be liable in any way as a result of any reliance by any person on anything contained in this brochure. Authorised Volkswagen dealers will provide up-to-date information on model application, design feature, prices and availability on request. All colours are a general guide only, as the printing process cannot reproduce the actual exterior colour appearance. See your dealer to confirm colour/model availability.



Features and Specifications

Safety and Security	110TSI Trendline	110TSI Comfortline	132TSI Comfortline	162TSI Highline
Airbags				
Driver and front passenger airbags	S	S	S	S
Driver's knee airbag	S	S	S	S
Driver and front passenger side airbags	S	S	S	S
Curtain airbags, front and rear	S	S	S	S
Anti-theft				
Electronic engine immobiliser	S	S	S	S
Body				
Fully galvanised body with 12 year anti-corrosion perforation warranty	S	S	S	S
Door side impact protection		S	<u>S</u>	S
Rigid safety cell with front and rear crumple zones	S	S	S	S
Brakes				
Automatic flashing brake lights activated in emergency braking situation		S	S	S
Anti-lock Braking System (ABS)		S		S
Brake Assist		S		
Electronic Brake-pressure Distribution (EBD)		S	S	S
Electro-mechanical parking brake	S	S	S	S
Auto hold function		S	S	S
Multi-collision brake	S	S	S	S
Child restraints				
Child seat top tether anchorage points, mounted on rear seat back (3)	S	S	S	S
ISOFIX child seat anchorage points, outer rear seats	S	S	S	S
Entry/warning reflectors in front and rear doors	<u> </u>	S	S	<u>S</u>
Head restraints				
Front safety optimised head restraints, height adjustable	S			
Front safety optimised head restraints, longitudinal and height adjustable		S	<u> </u>	<u>S</u>
Rear head restraints height adjustable and removable (3)	<u> </u>	<u>S</u>	S	<u>S</u>
Lighting				
Daytime driving lights, halogen integrated in headlight housing	S	<u> </u>	<u> </u>	<u> </u>
Daytime driving lights, LED integrated in headlight housing		<u>S</u>	<u> </u>	<u>S</u>
Front fog lamps with static cornering lights, mounted in lower bumper		<u>S</u>	<u>S</u>	<u>S</u>
Rear fog lamp	<u>S</u>	<u>S</u>	<u>S</u>	<u>S</u>
Rear registration plate light, LED	<u>S</u>	<u>S</u>	S	S
Rear tail lights, LED	<u>S</u>	<u>S</u>	<u>S</u>	
Rear tail lights, Premium LED	<u>– </u>			S

Safety and Security (continued)	110TSI Trendline	110TSI Comfortline	132TSI Comfortline	162TSI Highline
Locking				
Remote central locking	S	S		
Keyless Access, keyless entry and starting system including starter button	_	S	<u> </u>	
2 stage unlocking (programmable)	S	S		S
Automatic locking after take-off (programmable)	S	S	S	S
One touch lock / unlock for driver	S	S	<u>S</u>	S
Child safety locks on rear doors	S	S	<u> </u>	
Fuel filler flap lock/unlock by remote, push to open	S	S	S	<u>S</u>
Seat belts				
Front height adjustable with pre-tensioners and belt force limiters	S	S	<u> </u>	<u></u>
Outer rear seat belts with pre-tensioners and belt force limiters	S	S	S	S
Visual and acoustic warning for driver and front seat passenger seat belts not fastened	S	S	S	S
Visual indicator for rear seat passenger seat belt status	S	S	S	S
3 point seat belts for all passengers	S	S	S	S
Traction control				
Anti-Slip Regulation (ASR)	S	S	<u> </u>	S
Electronic Differential Lock (EDL)	S	S	<u> </u>	S
Electronic Stabilisation Program (ESP)	S	S	<u> </u>	
Extended Electronic Differential Lock (XDL)	S	S	<u> </u>	S
4MOTION Active Control all-wheel drive			S	<u>S</u>
Exterior Equipment / Styling				
Body enhancements			<u> </u>	
Body coloured bumper bars, exterior mirrors and door handles	<u>\$</u>	<u>S</u>	<u>S</u>	<u>S</u>
Black grain effect protective trim on lower front and rear bumpers, side sills and wheel arches	<u>S</u>	<u>S</u>	<u>S</u>	<u> </u>
Black trim around window frames	<u>S</u>	_		_
Chrome trim around window frames		<u> </u>	<u> </u>	<u>S</u>
Chrome lower body side mouldings	_	<u>S</u>	<u>\$</u>	<u>\$</u>
Chrome radiator grille highlights, top and bottom	<u>\$</u>	<u>S</u>	<u>S</u>	<u>S</u>
Chrome radiator grille highlight, centre		<u>S</u>	<u> </u>	<u>S</u>
Chrome headlight highlights, top and bottom		<u> </u>	<u>S</u>	<u>\$</u>
Lower air intake with chrome highlight				<u> </u>
Lower air intake with black honeycomb insert	<u>S</u>	<u>S</u>	<u>S</u>	<u>S</u>
Exposed exhaust tail pipes, left	<u>\$</u>	<u>S</u>	<u>S</u>	_
Trapezoidal chrome exhaust trims, left and right		<u>_</u>		<u>S</u>
Granite grey centre bumper trim, front and rear	-	<u> </u>	<u>S</u>	<u>S</u>
Paint				
Metallic / Pearl Effect paint finish	0	0	0	0

Exterior Equipment / Styling (continued)	110TSI Trendline	110TSI Comfortline	132TSI Comfortline	162TSI Highline
Roof				
Roof rails, black	S	_	_	<u> </u>
Roof, rails, chrome		S	S	S
Tinted glass				
Dark red rear tail light clusters	_	_		
Dark tinted rear side window and rear window glass, 65% light absorbing	_	_		S
Heat insulating tinted glass	S	S	S	S
Wheels				
Alloy wheels (Montana) 17x7" with 215/65 R17 tyres	S	_	_	
Alloy wheels (Kingston) 18x7" with 235/55 R18 Airstop® tyres	_	S	S	<u> </u>
Alloy wheels (Auckland) 19x7" with 235/50 R19 Airstop® tyres	_			S
Anti-theft wheel bolts	S	S	S	S
Low tyre pressure indicator	S	S	S	S
Weight and space saving spare wheel	<u>S</u>	<u>S</u>	<u>S</u>	<u>S</u>
Front centre armrest, adjustable with storage box and rear air outlets (2) Rear seat centre armrest with cup holders (2)	<u>s</u>	<u>S</u> S	<u>S</u> <u>S</u>	<u>S</u> <u>S</u>
Air conditioning				
Air conditioning, manual control	<u> </u>			<u> </u>
Air conditioning, Air Care 3 zone automatic climate control with air cleaning function, allergen filter and residual heat mode (REST)	_ <u>-</u>	S	S	S
Air quality and humidity sensor with automatic air recirculation	_	S	<u> </u>	S
Dust and pollen filter	S	S	S	S
Cruise control system including speed limiter (programmable)	S	S	S	<u> </u>
Cup holders				
Front (2)	S	<u> </u>	<u> </u>	<u> </u>
Front with sliding cover (2)	_	S	S	S
Rear (2) in rear centre armrest		S	S	S
Rear (2) in folding tables on front seat backrests	_	S	<u>S</u>	<u>S</u>
Bottle holders in front door pockets	<u>S</u>	S	S	S
Bottle holders in rear door pockets	<u> </u>	<u>S</u>	<u> </u>	<u>S</u>
Driver assistance systems*				
Adaptive Chassis Control	<u> </u>			<u> </u>
Adaptive Cruise Control (ACC)	<u>P</u>	<u>P</u>	<u>P</u>	<u> </u>
Automatic kerb function when reversing, passenger's side exterior mirror	<u>P</u>	<u>S</u>	<u>S</u>	<u>S</u>
Driver Fatigue Detection system	<u>S</u>	<u>S</u>	<u>S</u>	<u>S</u>
Driving profile selection with 4MOTION Active Control	<u> </u>	<u> </u>	<u>S</u>	<u>S</u>
Dynamic Light Assist	<u> </u>	<u>P</u>	P	<u>S</u>

Comfort and Convenience (continued)	110TSI Trendline	110TSI Comfortline	132TSI Comfortline	162TSI Highline
Emergency Assist	P	P	P	S
Front Assist with City Emergency Brake (City EB) and Pedestrian Monitoring functions	S	S	S	S
Lane Assist with adaptive lane guidance	S	S	S	S
Manoeuvre braking, front and rear	S	S	S	S
Optical Parking System (OPS) in infotainment display	S	S	S	S
Park Assist, parking bay and parallel parking assistance	S	S	S	S
Parking distance sensors, front and rear with acoustic warning and audio volume level reduction when sensor warning is activated	S	S	S	S
Personalisation function	_	S		S
Rear View Camera (RVC Plus) with multi-angle views and dynamic guidance lines	S	S	S	S
side Assist, lane changing assistant with Rear Traffic Alert	P	P	P	S
Traffic Jam Assist	Р	P	Р	S
Floor mats				
Front and rear, carpet	_	S	S	S
Grab handles				
Soft fold away grab handles, front and rear	S	S	S	S
Headlights				
Coming / leaving home function	S	S		S
Combined headlight and fog light switch	S	S	S	
Halogen twin headlights with daytime driving lights and clear polycarbonate lens	S			
LED headlights for high and low beam with dynamic and static cornering lights, integrated LED daytime driving lights, automatic self-levelling	_	S	S	S
Dynamic Light Assist	_	P		S
ow light sensor with automatic headlight function	S	S	S	S
n car entertainment and technology				
Composition Media audio system 8" colour touch screen display with smartphone style HMI and proximity sensor, AM/FM radio, CD player and SD card slot for music, compatible with MP3, WMA and AAC music files, jpeg image viewer, car menu with convenience and service settings, security coded	S	-	_	-
Discover Media audio and satellite navigation system 8" colour touch screen display with smartphone style HMI and proximity sensor, AM/FM radio, CD player and 2 x SD card slots for music and navigation data, 2D and 3D (bird's eye) map views, compatible with MP3, WMA and AAC music files, jpeg image viewer, car menu with convenience and service settings, security coded	-	S	S	-
Discover Pro audio and satellite navigation system 0.2" colour touch screen display with smartphone style HMI, configurable home screen and proximity sensor, Gesture control, Voice Control, AM/FM radio, CD player and 2 x SD card slots for music, 10 gigabyte internal storage, 2D and 3D (bird's eye) map views, compatible with MP3, WMA and AAC music files, jpeg image viewer, car menu with convenience and service settings, security coded	_	-	_	S
App-Connect [~] USB interface for Apple CarPlay [®] , Android Auto™ and MirrorLink [®]	S	S		
Audio, telephone, cruise control and Multi-Function Display controls mounted on steering wheel	S	S	S	S
Bluetooth® phone connectivity with contacts display, operation via touch screen audio unit or Multi-Function Display and Bluetooth® audio streaming	S	S	S	S

^{*}Safety technologies are designed to assist the driver, but should not be used as a substitute for safe driving practices.

~App-Connect is compatible for selected apps with the latest smartphone versions of iOS and Android, active data service, and connection cable (sold separately).

Comfort and Convenience (continued)	110TSI Trendline	110TSI Comfortline	132TSI Comfortline	162TSI Highline
Media control	_			
Speakers, front and rear (8)	S	S	S	S
USB ports (3), two Apple® compatible ports in front centre console, third charging port in rear	S	S	<u> </u>	S
Voice operation, telephone and navigation system functions can be operated using voice commands	_			S
Instrumentation				
Speedometer & tachometer, electronic odometer and tripmeter, fuel and coolant gauges, time, ambient temperature, seat belt indicators, gearshift position, parking brake indicator, low washer fluid warning, driver assistance system indicators and white illumination	S	S	S	S
Comfort indicator function (1 x touch = 3 x flash)	S	S	S	S
Interior highlights				
Chrome trim on instrument cluster, air vent surrounds and gearshift lever surround	S	<u>S</u>	<u> </u>	
Decorative inlays, "Diamond Silver" to dashboard and door trims	S			
Decorative inlays, "Titanium Silver" to dashboard and door trims	_		<u> </u>	
Decorative inlays, "Dark Grid" to dashboard and door trims	_	_	_	
Front door sill scuff plates in aluminium finish, illuminated	_			S
Gearshift knob with leather and aluminium finish	S	S	S	<u>S</u>
Interior lighting				
With time delay	S	S		S
Front reading lights (2) and rear passenger reading lights (2)	S			
Front reading lights (2) and rear passenger reading lights (2) with illuminated buttons, LED Highline models	_	S		
LED ambient lighting in door trim inserts	_	P	P	S
Lighting in driver and front passenger foot well	_	<u>S</u>	<u> </u>	<u> </u>
Luggage compartment				
Electrically operated automatic opening and closing of the tailgate with Easy Open and Easy Close functions	_	S		
Load restraining hooks	S	<u> </u>	<u>s</u>	S
Luggage compartment light	S	<u> </u>	<u>s</u>	
Luggage cover, removable	S	S		S
Luggage floor net		<u> </u>	<u>s</u>	S
Shopping bag hooks		<u>s</u>	<u>S</u>	<u> </u>
Storage dividers in side lining	S	<u>s</u>	<u>s</u>	<u>s</u>
Variable luggage compartment floor level	S	<u>s</u>	<u>s</u>	<u>s</u>
12 volt socket	S	<u>s</u>	<u>s</u>	S
Mirrors				
Automatic dimming interior rear-view mirror	S	<u> </u>		
Electrically foldable exterior mirrors with environment lighting and automatic kerb function when reversing,		 -		
passenger's side	۲	S	S	S
Electrically heated and adjustable exterior mirrors	S	<u>S</u>	S	<u> </u>
Electrically adjustable exterior mirrors with memory	_	Р	P	S
Exterior mirrors with integrated LED turn indicators	S	S	S	S
Power steering				
Electro-mechanical, vehicle speed and steering input sensitive	S	S	S	S

Comfort and Convenience (continued)	110TSI Trendline	110TSI Comfortline	132TSI Comfortline	162TSI Highline
Seating				
Comfort front seats	<u> </u>	S	S	_
Comfort sport front seats	_	P	P	<u> </u>
Electric adjustment for driver's seat with 3 position memory function and easy entry function	_	P	P	_
Electric adjustment for front seats with 3 position memory function and easy entry function for the driver	_	_	_	S
Foldable front passenger seat backrest, serving as a table and load through provision	_	S	S	_
Folding tables on front seat backrests	_	S	<u>S</u>	<u> </u>
Heated front seats	_	P	P	S
Height adjustment for front seats	S	S	S	S
Lumbar adjustment for driver's seat, electrically adjustable	_	P	P	S
Lumbar adjustment for driver's seat, manually adjustable	_	S	S	_
Lumbar adjustment for front passenger seat, manually adjustable	_	<u>S</u>	<u> </u>	_
Lumbar adjustment for front passenger seat, electrically adjustable	_	_	_	S
Split folding rear seat backrest (40/20/40)	S	<u> </u>	S	<u> </u>
Rear seat backrest with angle adjustment and longitudinally sliding seat base	S	S	S	S
Rear seat backrest remote release	_	S	S	S
Rear seat centre armrest with cup holders (2)		S	S	S
Steering wheel				
3 spoke leather covered flat bottomed steering wheel	S	S	S	S
Audio, telephone, cruise control and Multi-Function Display controls	S	S	S	
Gearshift paddles	_	_	<u> </u>	S
Height and reach adjustable steering wheel	S	S	S	S
Storage				
Centre console storage compartment under armrest		S		S
Centre dashboard top compartment with lid Not fitted in combination with the optional Sound & Vision package	S	S	S	S
Glove compartment with cooling and illumination		<u> </u>		
Tray and 12 volt socket in console	<u>s</u>	<u> </u>	<u>s</u>	<u>s</u>
Drawer under driver's seat		<u> </u>	<u>s</u>	<u> </u>
Not fitted in combination with the optional Luxury package	<u> </u>	<u> </u>	<u> </u>	<u>-</u>
Drawer under front passenger seat	<u> </u>	S	<u> </u>	<u> </u>
Driver's side dashboard compartment with lid	S	S	S	<u>S</u>
Front door compartments with bottle holder	<u>S</u>	S	S	<u>S</u>
Front seat backrest storage pockets	<u> </u>	<u>S</u>	<u>S</u>	<u>S</u>
Net on front passenger's side of centre console		<u>S</u>	S	<u>S</u>
Overhead roof console with storage compartments Not fitted in combination with the optional Luxury package or panoramic glass sunroof	<u> </u>	S	S	S
Rear door compartments with bottle holder	S	S	S	S
Sunroof				
Panoramic glass sunroof Electrically slide and tilt adjustable front half section Integrated wind deflector and electrically operated (perforated) sunblind Please note: The overhead storage compartments are not fitted in combination with this option	-	Р	P	0
rease note. The overnead storage compartments are not ritted in Combination with this option	<u> </u>			

Comfort and Convenience (continued)	110TSI Trendline	110TSI Comfortline	132TSI Comfortline	162TSI Highline
Transmission				
Gearshift recommendation indicator	S	S	S	
6 speed Direct Shift Gearbox (DSG) with sport mode and Tiptronic function	S	S	_	
7 speed Direct Shift Gearbox (DSG) with sport mode and Tiptronic function	_		S	S
Trip computer				
Multi-Function Display (MFD Plus) Monochrome display - Driving time, trip length, average and current speed, average and current fuel consumption, distance till empty, speed warning function, vehicle status, audio, telephone and convenience menus	S	-	_	-
Multi-Function Display (MFD Premium) Colour display and screen transitions with animations – driving time, trip length, average and current speed, average and current fuel consumption, distance till empty, speed warning function, vehicle status, audio, telephone, navigation and convenience menus	_	S	S	S
Upholstery				
Cloth seat upholstery	S			_
Comfort cloth seat upholstery		S	<u>S</u>	<u> </u>
Vienna leather appointed upholstery Leather appointed seats has a combination of genuine and artificial leather, but are not wholly leather	_	Р	Р	S
Vanity mirrors Driver's and passenger's side vanity mirrors in sun visor with ticket holder	S	<u></u>		S
Illuminated on driver's and passenger's side	<u>S</u>	<u></u>	<u></u>	<u>S</u>
Winers				
Wipers 2 speed aero wipers with wash/wipe	S	S		S
Rain sensor	<u>S</u>	<u>s</u>	<u>S</u>	<u>s</u>
Rear window with wash/wipe and intermittent wipe	<u>S</u>	<u> </u>	<u>S</u>	<u>s</u>
Warning light for low washer fluid level	S	<u>S</u>	<u>S</u> S	<u>s</u>
Windows				
Power front /rear, with roll-back function and one-touch up-down	S	S	S	
Remote operated convenience close and open feature (programmable)	S	S	S	S
12V socket				
Centre console, front and rear	S			
Luggage compartment	S	S	S	S
Optional Packages	110TSI Trendline	110TSI Comfortline	132TSI Comfortline	162TSI Highline
Driver Assistance package*				
Adaptive Cruise Control (ACC) Side Assist, lane changing assistant with Rear Traffic Alert Emergency Assist Traffic Jam Assist Electrically foldable exterior mirrors with environment lighting and automatic kerb function when reversing, passenger's side	0	-	-	_

Optional Packages (continued)	110TSI Trendline	110TSI Comfortline	132TSI Comfortline	162TSI Highline
Driver Assistance package*			<u> </u>	
Adaptive Cruise Control (ACC) Side Assist, lane changing assistant with Rear Traffic Alert Emergency Assist Traffic Jam Assist Dynamic Light Assist	_	0	0	_
uxury package				
Comfort sports front seats Vienna leather appointed upholstery# Panoramic glass sunroof, electrically slide and tilt adjustable front half section, integrated wind deflector and electrically operated (perforated) sunblind Electric adjustment for driver's seat with 3 position memory function Electrically adjustable exterior mirrors with memory Heated front seats Lumbar adjustment for driver's seat, electrically adjustable Please note: The overhead storage compartments and driver's undersea storage drawer are not fitted in combination with this optional package	_	0	0	_
R-Line package				
Alloy wheels (Suzuka) 20x8.5" with 255/40 R20 tyres Black headlining and pillar trim Carpet floor mats and centre armrest with decorative stitching in Crystal Grey Chrome tail pipe trims Decorative inlays, "Black Lead Grey" to dashboard and door trims Design strip with R-Line logo on the front side panels and front doors Front bumper in R design with gloss black air intakes Lower body side extensions in body colour with black grained wheel arch extensions Progressive steering Rear bumper with sports diffuser in gloss black R-Line badge in radiator grille R-Line logo on infotainment start screen R-Line multi-function leather covered sports steering wheel with decorative stitching in Crystal Grey and R-Line logo R-Line rear spoiler Stainless steel finish accelerator and brake pedals Stainless steel finish front door sill scuff plates with R-Line logo, illuminated Vienna leather appointed seat upholstery# for R-Line with R-Line logo and decorative stitching in Crystal Grey Please note: The R-Line package is only available with selected exterior colours. Please refer to the Colour Combinations section of the specification sheet	_	_	_	0
Sound & Vision package*				
Area View, front, rear and side cameras to provide 360 degree exterior view Active Info Display, high resolution 10.25" digital instrument colour display screen with customisable displays LED ambient lighting in door trim inserts Dynaudio Excite Premium Sound System with 9 speakers, 400W total power output, digital 16-channel amplifier and subwoofer	_	0	0	0

^{*}Safety technologies are designed to assist the driver, but should not be used as a substitute for safe driving practices. #Leather appointed seats has a combination of genuine and artificial leather, but are not wholly leather.

S Standard P Part of an Optional Package O Optional Extra — Not available

Technical Specifications

	110TSI Trendline/Comfortline	132TSI Comfortline	162TSI Highline
Engine	1.4 litre TSI BlueMotion Technology	2.0 litre TSI BlueMotion Technology	2.0 litre TSI BlueMotion Technology
Туре	4 cylinder inline turbocharged direct injection petrol	4 cylinder inline turbocharged direct injection petrol with engine Start/Stop system*	4 cylinder inline turbocharged direct injection petrol with engine Start/Stop system*
Installation	Front transverse	Front transverse	Front transverse
Cubic capacity, litres/cc	1.4/1395	2.0/1984	2.0/1984
Bore/stoke, mm	74.5/80	82.5/92.8	82.5/92.8
Max power, kW @ rpm	110 @ 5000-6000	132 @ 3900-6000	162 @ 4500-6200
Max torque, Nm @ rpm	250 @ 1500-3500	320 @ 1500-3940	350 @ 1500-4400
Compression ratio	10.0:1	11.65:1	9.6:1
Fuel system	Direct Injection	Electronic	Direct injection
Ignition system	Electronic	Electronic	Electronic
Exhaust emission control	Three-way catalytic converter with Lambda control	Three-way catalytic converter with Lambda control; exhaust gas recirculation	Three-way catalytic converter with Lambda control; exhaust gas recirculation
Fuel type (recommended)	Premium unleaded 95 RON minimum	Premium unleaded 95 RON minimum	Premium unleaded 95 RON minimum
Transmission	6 Speed DSG^	7 Speed DSG	7 Speed DSG
Driven wheels	Front wheel drive	4MOTION all-wheel drive	4MOTION all-wheel drive
Performance#			
0 – 100 km/h, seconds	9.2	7.7	6.5
Fuel Consumption**			
Combined, L/100km		7.5	8.1
Urban, L/100km	9.3	9.2	10.0
Extra Urban, L/100km	5.8	6.5	7.0
CO ₂ emission g/km	163	173	186
Fuel tank capacity, L	58	_60	60

[^]The 110TSI Trendline and Comfortline variants are available exclusively with the 6 speed DSG transmission.

^{*}The Start/Stop system is designed to reduce fuel consumption and CO2 emissions. It achieves this by automatically switching off the engine while the vehicle is stationary and then starting it again automatically when the driver wants to drive off. There are certain operating conditions where the Start/Stop system is deactivated (e.g. during engine warm-up), please refer to the owner's manual for full operating information.

^{**}Fuel consumption figures according to ADR 81/02 derived from laboratory testing. Factors including but not limited to driving style, road and traffic conditions, environmental influences, vehicle condition and accessories fitted, will in practice in the real world lead to figures which generally differ from those advertised. Advertised figures are meant for comparison amongst vehicles only

Technical Specifications

	110TSI Trendline/Comfortline	132TSI Comfortline	162TSI Highline
Running gear			
Suspension			
Front axle	Inde	pendent, MacPherson struts with lower	A-arms. Anti-roll bar.
Rear axle		Independent, four-link with coil spring	gs. Anti-roll bar.
Steering		Electro-mechanical power assisted rack	& pinion steering.
Brake systems	Anti-lock Braking Sys	tem (ABS) with Electronic Brake-pressu Electronic Stabilisation Progra Brake energy recuperati	m (ESP).
Brakes			
Front		Ventilated Discs	
Rear		Discs	
Turning circle m		11.5	
Wai-sha			
Weights	1499	1600	1637
Tare Mass kg's	1499	1000	1037
Towbar Capacity ≠			
Braked	1800	2500	2500
Unbraked		750	750
Exterior Dimensions			
Overall length mm	4486	4486	4486 (4490)
Nidth mm	1839	1839	1839 (1859)
Height mm	1658	1658	1658
Wheelbase mm	2681	2681	2681
Track mm			
Front	1589	1582	1576 (1586)
Rear	1580	_1572	1566 (1576)
Running clearance mm¤	191	201	201

Figures in brackets () refer specifically to the optional R-Line package.

#When fitted with a Volkswagen Genuine Tow Bar. Towing capacities are applicable to Volkswagen Genuine Accessory Tow Bar. Towing capacity figures are maximum figures and actual towing capacity depends on factors including the laden mass of the vehicle, driving conditions and fitment of any accessories. Volkswagen Group Australia does not endorse or will not be held liable for any claim, loss or damage arising from the use or fitment of electronic trailer brakes. Figures in brackets () refer specifically to the optional R-Line package.

¤Please note running clearance measurement may vary with wheel size, tyre pressures, tread depth.

Technical Specifications

	110TSI Trendline/Comfortline	132TSI Comfortline	162TSI Highline	
Luggage Area Dimensions#				
Luggage area volume L				
Rear seat upright+	615	615	615	
Rear seat folded	1655	1655	1655	
Luggage area floor length mm				
Rear seat upright	985	985	985	
Rear seat folded	1746	1746	1746	
Luggage area width mm				
Narrowest point	1004	1004	1004	
Luggage load height mm				
To luggage cover	675	675	675	

Colour Combinations

Seat Upholstery	Exterior Colours					
	Pure White	Atlantic Blue Metallic	Indium Grey Metallic	Tungsten Silver Metallic	Deep Black Pearl Effect	
Trendline						
Black cloth seat upholstery	<u> </u>	S	<u> </u>	S		
Comfortline						
Black comfort cloth seat upholstery	S	S	S	S	S	
Black Vienna leather appointed seat upholstery*	Р	Р	Р	Р	Р	
162TSI Highline						
Black Vienna leather appointed seat upholstery*	S	S	S	S	S	
Storm Grey Vienna leather appointed seat upholstery*		S		S		
Black R-Line Vienna leather appointed seat upholstery*	P	_	P	Р	P	

Please note Metallic (M) and Pearl Effect (PE) paint are optional at additional cost.

[#]Please note figures are sourced from overseas data where equipment levels by model variant may vary.

⁺With rear seat in the forward position

^{*}Leather appointed seats have a combination of genuine and artificial leather, but are not wholly leather.

Glossary

4MOTION all-wheel drive

An all wheel drive system that provides the best possible traction at all road speeds, in all weather and road conditions. An electronically controlled multi-plate clutch directs torque to the axle with the best traction.

When operating under a relatively low load or when coasting, power is primarily distributed to the front axle, thus saving fuel. However, the rear axle can be variably engaged in fractions of a second whenever necessary, even before any wheel starts to slip and therefore reducing the potential for a loss of traction. The wheels of the Tiguan are prevented from spinning even when driving off and accelerating.

Activation of the multi-plate clutch is based primarily on the engine torque demanded by the driver. In parallel, a system within the all-wheel drive control unit evaluates such parameters as wheel speeds and steering angle.

Adaptive Chassis Control*

The electrically controlled dampers of adaptive chassis control constantly adjust to the road conditions, the driving situation and driver's requirements. Selected via and integrated within the functionality of the Driving Profile Selection, the driver can choose between three damper settings – Normal, Comfort and Sport.

Starting from the normal setting, the driver can change the basic character of the car towards sporty or more comfort-oriented driving. In each setting, the adaptive chassis control adjusts the damping to the particular driving situation (up to one thousand times per second) which means it offers an optimum level of driving comfort and enjoyment at all times. Particularly on windy roads and poor surfaces, using adaptive chassis control offers sporty and yet comfortable driving.

Adaptive Cruise Control (ACC)*

Adaptive Cruise Control (ACC) is an extension of the conventional cruise control system with advanced capabilities based on a radar sensor. When ACC is activated, the vehicle automatically brakes and accelerates to a speed and distance set by the driver.

If the Tiguan approaches a slower vehicle, the ACC brakes the car to the same speed and maintains the pre-selected distance. Even when a vehicle pulls into the same lane in front of you or slows, your vehicle is automatically decelerated to the pre-selected distance. If the vehicle ahead moves out of your lane, the Tiguan then accelerates up to the pre-set desired speed.

Deceleration of the vehicle may take place via intervention in the engine management system. If deceleration via engine torque is not sufficient, brake intervention takes place, braking the vehicle to a standstill if the traffic situation necessitates in vehicles equipped with a DSG transmission. ACC can be reactivated automatically by depressing the accelerator pedal.

The dynamics of the ACC system can by individually varied by selecting one of the driving programs from the driver profile selector.

Adaptive Cruise Control (ACC) cannot replace the driver's attentiveness. The driver is still legally responsible for the vehicle and must monitor the speed and distance in relation to other vehicles. The ACC system should not be used on winding roads or in adverse weather conditions such as heavy rain.

Anti-lock Braking System (ABS)

When braking, wheel speed sensors measure the road wheel speed and should one or more wheels start to lock the ABS system reduces brake pressure to that wheel. This prevents the wheels from locking during heavy or emergency braking, enabling the vehicle to remain steerable.

Anti-Slip Regulation (ASR)

ASR is a traction control system that prevents the wheels from spinning under acceleration by reducing engine torque.

Auto Hold function

As soon as the vehicle comes to a complete stop, the ABS hydraulic unit stores the vehicles final braking pressure. So even when you take your foot off the brake pedal, all four wheels brakes remain applied, providing increased comfort in stationary traffic. This function is released automatically when you drive off again.

Brake Assist

During emergency braking, Brake Assist aids the driver by increasing the brake pressure automatically to a level exceeding the locking limit. The ABS is thus quickly brought into the operating range, which enables maximum vehicle deceleration to be achieved.

Direct Shift Gearbox (DSG)

DSG is a manual gearbox in which the gearshifts are controlled electronically. What makes the DSG unique is that it has 2 separate gear sets operated by 2 clutches.

The benefit of 2 gear sets and 2 clutches is that one gear set and clutch is engaged driving the vehicle with the second disengaged clutch having already pre-selected the next gear awaiting for power to be transferred. As the next gear has already been pre-selected prior to power being applied, the gear change only takes 3-4 100ths of a second. There is virtually no interruption to power, traction or acceleration.

The DSG also offers Tiptronic gear selection and sports mode.

Driving Profile Selection with 4MOTION Active Control

Driving profile selection provides the driver with a wide-ranging choice of settings that can be made to the vehicle according to the driver's preferences. The driver has the option of choosing between the following driving profiles: Normal, Sport, Eco, Comfort (with optional R-Line) and Individual. The Normal profile offers a comfortable but dynamic driving style. Sport provides faster response of the accelerator pedal, sportier damping and steering, while the DSG switches to Sport mode. Eco mode has been designed to enhance fuel efficiency by including coasting function and by adapting engine performance, earlier gearshift points and consumption-optimised control of the air conditioning system. Comfort mode offers a more relaxed and comfortable driving experience, primarily through the softer suspension setting of the adaptive chassis control. The Individual setting allows the driver to separately set various parameters including steering, engine, Adaptive Cruise Control (ACC) and air conditioning.

4MOTION Active Control provides for the convenient selection of on-road and off-road driving profiles for model equipped with 4MOTION by means of a rotary dial. Rotating the dial selects one of four special all-wheel drive modes: Snow, On-road, Off-road (automatic configuration of the off-road parameters) and Off-road individual (variable settings).

Glossary

Emergency Assist*

Emergency Assist monitors the driving characteristics and recognises, within the limits of the system, if the driver suddenly becomes incapable of driving (due to the vehicle not being controlled).

Emergency Assist detects a lack of activity on the part of the driver and issues repeated visual and acoustic warnings and initiates a quick jolt of the brakes to request the driver to take control of the vehicle.

If the driver remains inactive, the system automatically controls acceleration, braking and steering to slow the vehicle down and keep it in the lane. If there is sufficient stopping distance, the system decelerates the vehicle to a complete stop and switches on the electronic parking brake automatically.

When Emergency Assist is actively controlling the vehicle, the hazard warning lights are switched on and the vehicle performs a slight snaking motion within its lane to warn other road users. Ideally this will prevent a collision, or at least reduce its severity.

Emergency Assist cannot replace the driver's attentiveness. The driver is still legally responsible for the vehicle and must monitor the speed and distance in relation to other vehicles. Emergency Assist utilises both the Adaptive Cruise Control (ACC) and Lane Assist driver assistance systems. The ACC system should not be used on winding roads or in adverse weather conditions such as heavy rain. The system will not work if there are no recognisable lane markings. The camera vision can be reduced by rain, snow, heavy spray or oncoming lights. This and vehicles in front of you can lead to the lane markings not being recognised by the Lane

Extended Electronic Differential Lock (XDL)

XDL is an extension of the Electronic Differential Lock (EDL) function. When cornering, XDL responds to the load relief at the driven wheel/s on the inside of a corner. The ESP hydraulics are used for the XDL to apply pressure to the wheel on the inside of the corner in order to prevent wheel spin. This improves traction and reduces the tendency to understeer. As a direct result of the one-sided and precise braking pressure, cornering is sportier and more accurate.

Fatique Detection

The driver Fatique Detection system automatically analyses the driving characteristics and if they indicate possible fatique, recommends that the driver takes a break. The system continually evaluates steering wheel movements along with other signals in the vehicle on motorways and others roads at speeds in excess of 60 km/h, and calculates a fatigue estimate. If fatigue is detected, the driver is warned by information in the Multi-function Display and an acoustic signal. The warning is repeated after 15 minutes if the driver has not taken a break.

Fatigue Detection cannot replace the driver's attentiveness. The driver is still legally responsible for the vehicle and therefore determining whether or not they are fit to drive. A driving time of 15 minutes is required in order to assess the driver correctly. The functionality of the system is restricted given a sporty driving style, winding roads and poor road surfaces.

Electronic Brake-pressure Distribution (EBD)

Electronic, more sophisticated means of regulating the ratio of front/rear brake pressure. Settings are varied according to driving and load conditions to ensure each wheel is braked to the optimum extent

Electronic Differential Lock (EDL)

EDL improves driving and steering characteristics when accelerating on road surfaces where each wheel has a different degree of traction. The system operates automatically and is combined with the ABS system. Using the ABS wheel sensors, EDL monitors the speed of the individual driving wheels. When a difference in driving wheel speed is detected (i.e. when one wheel starts to spin due to differences in road surfaces, e.g. due to water or dirt) the system brakes the spinning wheel, transferring engine power to the wheel with the best traction.

Electronic Stabilisation Program (ESP)

ABS and ASR traction control systems are integrated into the Electronic Stabilisation Program (ESP). In short, ESP helps ensure that the vehicle goes where you steer it even in extreme driving conditions. The ESP system constantly compares the actual movement of the vehicle with pre-determined values and should a situation arise where the vehicle starts to skid, ESP will apply the brakes to individual wheels and automatically adjust the engine's power output to correct the problem. ESP prevents the vehicle from losing control when trying to avoid an accident, for example. It also reduces the effects of understeer or

Extended Electronic Differential Lock (XDL)

XDL is an extension of the Electronic Differential Lock (EDL) function. When cornering, XDL responds to the load relief at the driven wheel/s on the inside of a corner. The ESP hydraulics are used for the XDL to apply pressure to the wheel on the inside of the corner in order to prevent wheel spin. This improves traction and reduces the tendency to understeer. As a direct result of the one-sided and precise braking pressure, cornering is sportier and more accurate.

Front Assist with City Emergency Brake (City EB) and Pedestrian Monitoring functions

The Front Assist ambient traffic monitoring system uses a radar sensor to detect critical distance situations and thus help to shorten the braking distance, reducing the risk of a rear-end collision.

The traffic ahead is monitored constantly by the radar at the front. If a vehicle is detected ahead of you in the lane, the distance and the speed relative to it are calculated. If the gap is closing too fast, Front Assist initially warns the driver by means of an audible as well as a visual signal. At the same time, the brake pads are brought into contact with the brake discs and the sensitivity of the Brake Assist is increased. This primes the braking system for a possible emergency stop. Furthermore, an automatic jolt of the brakes warns the driver of the danger. If the driver also fails to react to the warning jolt, Front Assist brakes automatically, helping to avoid a collision or reduce the severity of the accident.

The City Emergency Brake (City EB) function is a radar based emergency braking system designed to help a driver avoid a low-speed crash or to reduce its severity. At vehicle speeds below 30km/h, City EB monitors the area ahead of the car for vehicles which might present a threat of collision. If a collision is likely, City Emergency Braking first pre-charges the brakes and makes the emergency Brake Assist system more sensitive: if the driver should notice the risk, the car is ready to respond more quickly to their braking action. However, if the driver still takes no action and a collision becomes imminent, City Emergency Braking independently applies the brakes very hard. If the driver intervenes to try to avoid the accident, either by accelerating hard or by steering, City EB will deactivate and allow the driver to complete the avoidance manoeuvre.

Pedestrian Monitoring is an extension of the Front Assist monitoring system featuring the City Emergency Brake. The system uses a radar sensor in the radiator grille to monitor the area in front of the vehicle and within the limits of the system, register certain situations, for example a pedestrian stepping onto the road suddenly. The system then gives an immediate acoustic and visual signal to warn the driver. If the driver does not brake, the system initiates a jolt of the brake as a warning about the critical situation, while at the same time preparing for hard braking. If the driver fails to react, the system automatically performs emergency braking, within system limits. Ideally this will prevent a collision, or at least reduce its severity.

Front Assist with City Emergency Brake (City EB) and Pedestrian Monitoring cannot replace the driver's attentiveness. The driver is still legally responsible for the vehicle and must monitor the speed and distance in relation to other vehicles.

Glossary

Lane Assist

Lane Assist is a lane departure warning system that is designed to help reduce the likelihood of the vehicle leaving the road or crossing into on oncoming lane and therefore the risk of accident as a result of driver distraction or a lapse in concentration.

The Lane Assist system monitors the road ahead with the aid of a camera (located near the interior rearview mirror) which recognises lane markings and evaluates the position of the vehicle. If the vehicle starts to leave the lane, the Lane Assist system takes corrective steering action. If this is not sufficient the driver is warned about the situation by a steering vibration and is asked to take over the steering. Additionally, if no active steering movements by the driver are recognised for longer than approximately 8 seconds, a message will appear in the Multi-Function Display in conjunction with a warning tone. The corrective steering function can be overridden by the driver at any time and the system does not react if the turn indicator is set before crossing a lane marking.

When adaptive lane guidance is active and the system detects both lane markings to the left and right of the vehicle, the function provides permanent assistance while the vehicle is in motion. The system adopts the preffered position within the lane in which the vehicle is travelling. For example, if the vehicle is being driven slightly off-centre in the lane, the system will learn to adopt the new position within a short period of time.

Lane Assist cannot replace the driver's attentiveness. The driver is still legally responsible for the vehicle and therefore staying in the lane at all times. The system will not work if there are no recognisable lane markings. The camera vision can be reduced by rain, snow, heavy spray or oncoming lights. This and vehicles in front of you can lead to the lane markings not being recognised by the Lane Assist system. The Lane Assist system does not activate at a vehicle speed of less than 65km/h.

Manoeuvre braking

Manoeuvre braking assists the driver to avoid or reduce damage in a potential collision by initiating emergency braking. It supports the driver during forward and reverse manoeuvring in a speed range of a maximum 10 km/h. If the risk for an accident is recognised, emergency braking is initiated to minimise possible damage.

Manoeuvre braking cannot replace the driver's attentiveness. The driver is still legally responsible for the vehicle. The object must be detected by the sensors. If the driver notices a risk that pedestrians, other vehicles or objects could be damaged they need to react accordingly and stop the vehicle.

Multi-collision brake

The multi-collision brake has been designed to provide effective assistance for the driver in the moments after an accident. Multi-collision brake triggers automatic controlled braking once an initial collision has been detected so as to reduce the intensity of further accidents after a collision and can help prevent follow-on collisions with oncoming traffic.

The triggering of the multi-collision brake is based on a collision being detected by the airbag sensors. The ESP control unit limits the deceleration of the vehicle by the multi-collision brake to a defined value and vehicle speed. The vehicle can still be controlled by the driver, even when automatic braking is taking place. The driver can interrupt the multi-collision braking at any time by accelerating or braking even more strongly.

Park Assist

The third generation Park Assist system actively helps the driver when entering or reversing into 90° parking bays, as well as reversing into and driving out of parallel parking spaces. The system works by using

sensors mounted either side of the front and rear bumpers together with parking distance sensors front and rear. To park, the driver simply presses the Park Assist button to select the type of parking manoeuvre and uses the appropriate indicator as the car slowly passes the potential parking space. Sensors scan the size of the parking space as the car is driven past and the driver is alerted if the parking space is big enough. If there is sufficient space, the driver stops the car, selects the correct gear and lets go of the steering wheel.

Park Assist will alert the driver of the intended path and subsequently the appearance of obstacles in the Multi-Function Display, within the driver's field of vision. Park Assist then actively supports the driver by taking over the steering control and parks the vehicle in the available space using the ideal course, if necessary with several moves. The driver can however take over the control of the steering at any time and end the automatic parking procedure.

Park Assist cannot replace the driver's attentiveness. The driver is still legally responsible for the vehicle. If the driver notices a risk that pedestrians, other vehicles or objects could be damaged or if they are uncertain of the risk, they will need to react accordingly and stop the vehicle, ending the function.

Side Assist with Rear Traffic Alert*

Side Assist, is a lane change assistant that detects vehicles on the right and left hand side of the lane, in the blind spot and those vehicles coming nearer behind. The system informs with a warning light in the exterior mirror whenever a detected vehicle is close and a lane change would be dangerous. If the driver sets the indicator, the warning light begins to flash. Rear Traffic Alert warns the driver of approaching traffic at the rear of the car when reversing via an audible warning followed by a visual message in the Optical Parking System (OPS).

Side Assist also works in conjunction with the Lane Assist system. If another vehicle is in the blind spot during a lane change, the dual assist system warns the driver by means of flashing LEDs in the right-hand or left-hand exterior mirror and by vibrations on the steering wheel. It also supports the driver by means of a corrective steering intervention. This procedure occurs regardless of the state of the turn indicators.

Side Assist with Rear Traffic Alert cannot replace the driver's attentiveness. The driver is still legally responsible for the vehicle and must monitor the speed and distance in relation to other vehicles.

Traffic Jam Assist*

In congested traffic situations, Traffic Jam Assist makes driving significantly more comfortable and helps to avoid typical rear-end collision accidents. The Traffic Jam Assist function combines the driver assistance systems Adaptive Cruise Control (ACC) and Lane Assist with adaptive lane quidance.

In a speed range of 0-60km/h, the system automatically controls acceleration, braking, steering and if required, will decelerate to a stop behind a vehicle that is stopping.

Traffic Jam Assist cannot replace the driver's attentiveness. The driver is still legally responsible for the vehicle and must monitor the speed and distance in relation to other vehicles. Traffic Jam Assist has been developed for use only on motorways. The ACC system should not be used on winding roads or in adverse weather conditions such as heavy rain. The system will not work if there are no recognisable lane markings. The camera vision can be reduced by rain, snow, heavy spray or oncoming lights. This and vehicles in front of you can lead to the lane markings not being recognised by the Lane Assist system.

*Optional equipment Glossary | 38



Tiguan

Volkswagen Group Australia Pty Ltd 24 Muir Road Chullora NSW 2190 ABN 14 093 117 876

Produced in Australia April 2020

Publication: VWPTIGSPEMY205

Important Information

Apple CarPlay® is a registered trade mark of Apple Inc. Android Auto™ is a registered trade mark of Google Inc. MirrorLink® is a registered trademark of Car Connectivity Consortium LLC. Bluetooth® is a registered trademark of Bluetooth SIG Inc.

Volkswagen is distributed by Volkswagen Group Australia Pty Ltd (ABN 14 093 117 876) of 24 Muir Road Chullora, NSW 2190. Specifications are as planned at April 2020, for Model Year 20.5 and are subject to change without notice or obligation. All information is this brochure are correct at the time of publication, however variations may occur from time to time and Volkswagen, in so far as it is permitted by law to do so, shall not be liable in any way as a result of any reliance by any person on anything contained in this brochure. Authorised Volkswagen Dealers will provide up-to-date information on model application, design feature, prices, and availability on request.