## Four-Rotor Gyrorakes

## GA 13131 / GA 15131



www.kuhn.com



be strong, be **KUHN** 





13131 15131

## THE 100 % HYDRAULICALLY **DRIVEN RAKE!**



The GA 13131 and GA 15131 four-rotor Gyrorakes not only stand for high work rates, but also link high flexibility and superior quality of work. The uniform windrows they create, provide the base for a high performance harvesting chain.

#### ONE HOUR LESS FOR MAINTENANCE. ONE HOUR MORE IN THE FIELD

It's not only because of their large working width that these fully hydraulic rakes ensure a high work output. With only one drive shaft left to lube, you can save up to one hour of maintenance a day compared to a mechanically driven rake of similar size. This way, you can add up to ten extra hectares to your daily output in the field!

#### **UNIFORM WINDROWS ARE NECESSARY FOR AN EFFICIENT** FORAGE HARVEST

The « boost » drive of the rakes' front rotors helps to create perfectly formed windrows. This feature provides the best conditions for the following forage harvest, which can be finished quickly and efficiently.

#### LARGE RAKES, WHICH ARE EASY TO USE

Despite their impressive size, the KUHN fourrotor Gyrorakes are easy to operate and adjust. All settings are made hydraulically from the tractor seat. In addition, the headland sequence can proceed automatically at the touch of a button thanks to a pre-programmed sequence.

#### The most important specifications in brief:

		<b>B</b>	
	2		EX.
	1	1	
	Section 1	-	and the second
		4	

	GA 13131	GA 15131	
Working width (m/ft)	8.40 to 12.50 / 27'7" to 41'	9.50 to 14.70 / 31'2" to 48'3"	
Windrow width (m/ft)	1.40 to 2.40 / 4′7″ to 7′10″	1.40 to 2.50 / 4′7″ to 8′2	
Rotor diameter (m/ft)	3.20 / 10′6″	3.65 / 12´	
Rotor drive	hydraulic		
Transport width (m/ft)	3.00 / 9′10″		



Markus Schneider Rhineland-Palatinate, Germany Biogas plant 380 kW, grassland contracting services

The German contractor summarizes, how his GA 15131 rake helps him to increase his daily output: «Usually our customers ask us to rake as many hectares in as few hours as possible to get best feed quality. We are impressed by the hydraulic drive, which ensures that the rotors are low-maintenance and run smoothly. Also, the transport position is reached quickly without lengthy delays until the rotors have finally come to a standstill. With this rake, we can be competitive, also in our region with small structures.»



#### EXCLUSIVE

#### **BUILT-IN HYDRAULIC UNIT**

The hydraulic unit of GA 13131 and GA 15131 is mounted on the pivoting headstock of the machine frame. In this way the primary drive shaft is always perfectly aligned with the tractor, even in tight corners. Moreover, you can adapt the PTO speed from the cab according to type and volume of forage. In order to further reduce your fuel costs, you have the choice between a 1,000 (standard) and 750 (optional) min<sup>-1</sup> gearbox. To conclude, the hydraulic drive considerably simplifies the machine and provides multiple solutions for improved work.

# LESS MAINTENANCE. MORE TIME.

KUHN has developed an exclusive hydraulic rotor drive for its four-rotor rakes. Very limited maintenance requirements give you the time to deal with more important things. Its smooth and quiet running and minimum wearing add to the comfort features of a hydraulic solution.



#### **GAIN ONE HOUR A DAY**

The hydraulic rotor drive with only one primary drive shaft reduces maintenance to a minimum. You can finally forget daily lubrication of secondary drive shafts and save up to one hour compared to a mechanically driven rake of the same size. When forage has to be quickly brought in before the next rain, this can make the difference.

#### EXCLUSIVE

## MORE STABILITY ON SLOPES AND FOR TRANSPORT

The coupling device with integrated suspension provides increased flexibility whilst driving and greater stability between the tractor and rake during turns. This improves the performance on rough roads and provides jolt-free driving through curves, as well as in the field when the rotors are lifted only on one side.

## A BOOST FOR PERFECTLY FORMED WINDROWS




#### FRONT ROTORS CAN ROTATE 20% FASTER AT THE TOUCH OF A BUTTON

From the tractor cab the rotation speed of the front rotors can be increased by 20% compared to the rear rotors. With the help of this «boost» function, the forage is ejected further and with more drive toward the centre of the machine. This leads to the forage becoming less twisted as it is not rolled over the ground, allowing the rear rotors to form a uniform and airy windrow. This is ideal for perfecting the forage drying process.



#### TO THE DRIVER'S DELIGHT

Uniform windrows especially please drivers of subsequent harvesting machines, as they can be easier collected by the pick-ups of forage harvesters, self-loading forage wagons and balers.





## TAILOR THE WINDROWS TO CROP QUANTITY AND PICK-UP WIDTH

With working widths from 8.40 to 12.50m and 9.50 to 14.70m respectively, high field output is one, but not the only bonus of the GA 13131 and the GA 15131 Gyrorakes. These large widths necessitate that the machine is able to adapt to the subsequent harvester. That is exactly why you can fully adjust the working and windrow widths continuously and hydraulically from the tractor seat.



## WORKING WIDTH IS A QUESTION OF FORAGE QUANTITY

The working width can be adapted to different amounts of crop by setting the position of the front rotors. This is done from the cab with the support of hydraulic cylinders and angle sensors.



## ADAPT WINDROW WIDTH TO PICK-UP

The windrow width is also adjustable from the cab. This allows you to set it during work by repositioning the rear rotors. Widths from 1.40 to 2.40m can be selected (up to 2.50m on GA 15131).



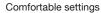
## EACH ROTOR CAN BE LIFTED INDIVIDUALLY

Despite its large working widths, the four rotor Gyrorakes are flexible enough to work in triangle shaped fields. This is thanks to the ability to lift each rotor individually at any time, to rake into field corners or to avoid obstacles. At the same time, its high ground clearance makes it easy to pass previously created windrows.













Compatible with different ISOBUS terminals

## ALL ADJUSTMENTS DIRECTLY FROM THE CAB

All rotor settings are hydraulically adjustable during work via the terminal: working and windrow width, rotor lift, raking height, machine folding, etc.; you can use a joystick to further facilitate the operation. Both rakes are equipped with ISOBUS software. KUHN offers two ISOBUS solutions (CCI 50 or CCI 1200 terminals), each featuring a colour touchscreen. It is also possible to use an ISOBUS terminal already installed on the tractor or at the farm such as the VT 50, the CCI 200 or other competitor terminals. Check with your dealer for the list of compatibilities.



## RAKING HEIGHT ADJUSTMENT IS CHILDSPLAY

The raking height is easily adjusted from the driver's seat. This can be done simultaneously for the two front or the two rear rotors as well as individually for each single one. The current height is indicated both on the terminal's display and the rotor undercarriage.

#### SMART HEADLAND MANAGEMENT



For easy and efficient headland turns at the end of the field, an automated preprogrammed headland sequence has been integrated into the ISOBUS software. It can be simply adapted to your specific needs, and thanks to angle sensors, the rotors will always be raised to the pre-defined height regardless of working width. Once all pre-adjustments are done you only need to press a button then sit back and let the electronics do the work.

## **PROTECTING** THE SOIL AND PRESERVING THE **GRASS STUBBLE**

To protect soil and crop cover, optimized ground adaptation of the rotors is as valuable as reduced ground pressure for minimum soil compaction. The KUHN four-rotor Gyrorakes are comprehensively equipped to fulfill these requirements.



INCREASED CONTACT SURFACE FOR LESS GROUND

Large dimensioned tyres on the transport frame distribute the machine

weight over a larger cross section resulting in fewer marks in the field.

They also help reduce compaction and ensure the rakes stability,

even on slopes. The latter is also a strong point for the optionally



#### 3D PENDULUM SUSPEN-SION OF THE ROTORS

Suspended on an articulation joint and therefore independent from the main frame, the rotors can pivot in all directions and therefore follow the terrain precisely and reliably. The result: satisfying raking performance at all points to ensure a clean crop and a healthy grass stubble.



## PRESERVE THE GRASS

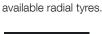
The rotors are each carried by four individually pivoting wheels which help to protect the grass stubble in tight turns. Due to their positioning very close to the tines, the rotors adapt immediately and



effectively to changing terrain.

#### **EXERT LESS PRESSURE** ON THE SOIL


The front rotor arms are equipped with suspension springs ensuring that the rotors can float over the ground with less ground pressure. Moreover, these springs improve the stability when raking on steep slopes.



**PRESSURE** 

#### **VERY STABLE AT WORK** AND ON THE ROAD

Once the rotor is lifted, a hydraulic cylinder automatically locks the rotor articulation. With this STABILIFT system, the machine remains more stable.



#### MAKE USE OF THE JET **EFFECT**

A hydraulic cylinder at the front of the rotor head controls the «touchdown» when lowering the rotor. In a similar way to an aeroplane, the rear touches first with the front following. This ensures that the tines do not contact the soil.






## **SIMPLY GREAT FORAGE!**

Did you know that you can save concentrates worth 89 €/ha and year, just by reducing the impurities in the forage from 4 to 2 %\*? We are at your side to help you produce forage of top quality to realize according gains.

We would like to pass on our know-how in forage production, gathered during several decades of producing hay/silage making implements

We provide advice for you to produce first-class animal feed. We help you to understand the strong points of our machines in order for you to use them in an optimal way to preserve the quality of your forage.

With the KUHN expertise, you will harvest forage with...



\_\_ Find all our expertise on forage.kuhn.com

\*Source: Agricultural chamber Weser-Ems, Germany.



#### TRANSPORT HEIGHT UNDER FOUR METERS!

Despite their impressive dimensions, the KUHN four-rotor Gyrorakes are relatively compact and easy to transport. This is underlined by the following points:

- When folded in transport position, the machines are not more than 4.00m high, without the need to remove any
- Their low centre of gravity gives the machines a good stability on the road.
- With pneumatic brakes the GA 13131 and GA 15131 rakes are authorized for 50kph during road transport (depends on the country of homologation).



#### A BETTER VIEW IN THE DARK

Five LED lights of high quality are available as optional equipment on GA 13131 and GA 15131 one for each rotor as well as one to light up the windrow at the rear. With their help, you can also rake after sunset without problems.



#### **KEEP A GOOD OVERVIEW**

As another option, a camera can be mounted to the rear of the rake. which feeds a high-quality video directly to the cab. Now you can benefit from greater safety and ease of use during work, on the road and while turning at the headland.



**KUHN SERVICES**\* Maximize the use and productivity of your KUHN equipment

#### **KUHN** sos order

#### **EXPRESS SPARE PARTS SERVICE 24/7**

You urgently need spare parts? With KUHN sos order benefit from express delivery seven days a week, 365 days a year. Thus, you can minimize machine downtime considerably and increase your work output.

### **KUHN** protect +

#### THE CHOICE OF PROFESSIONALS!

Benefit from 36 months in complete serenity because of KUHN's protect + warranty. You can concentrate exclusively on your work and the performance of your machine. Because this is what you expect, when investing in high-tech machinery.

#### **KUHN**i tech

#### FOR EVER QUICKER REPAIRS!

An unexpected technical problem always occurs at the wrong time. Your KUHN dealer can support you quickly and efficiently thanks to KUHN i tech. With this 24/7 online service, a quick and exact diagnosis is possible.

#### **KUHN** finance **INVEST RATIONALLY!**

New machine necessary, financing unsure? Modernize your equipment and develop your farm with KUHN finance, in total safety and according to your needs and demands. We offer custom-made finance solutions, adapted to your requirements.

#### **Technical specifications**

	GA 13131	GA 15131		
Working width (m/ft)	8.40 to 12.50 / 27′7″ to 41′	9.50 to 14.70 / 31'2" to 48'3"		
Windrow width (m/ft)	1.40 to 2.40 / 4′7″ to 7′10″	1.40 to 2.50 / 4′7″ to 8′2″		
Transport width (m/ft)	3.00 / 9′10″ (3.10 / 10′2″	with 710/40-22.5 wheels)		
Transport length (m/ft)	9.95 / 32′8″	10.90 / 35′9″		
Transport height (m/ft)	3.95 / 13′	4.00 / 13′1″		
Rotor diameter (m/ft)	3.20 / 10′6″	3.65 / 12′		
Number of rotors		4		
Number of tine arms per rotor	front rotors: 11 rear rotors: 12	front rotors: 13 rear rotors: 15		
Number of tines per arm		4		
Gearbox	MASTER	DRIVE GIII		
Rotor drive	by hydraulic unit mo	by hydraulic unit mounted on headstock		
Ground adaptation	pendulum-type 3D	pendulum-type 3D articulation of rotors		
Working height adjustment	hydr	hydraulic		
Number of wheels per rotor	4 (piv	voting)		
Tyres on rotor undercarriages	16x6.5-8	18x8.50-8		
Tyres on frame undercarriage	500/60-22.5 (600/50-22.5 RADIAL as option)	600/50-22.5 (710/40-22.5 RADIAL as option)		
PTO speed (min <sup>-1</sup> )	1,000 (op	otion: 750)		
Attachment	2-point lower link atta	nchment - cat. 2 and 3		
Spare wheel for the rotors		•		
Sequential rotor lift		•		
Functions of VT 50 control box		Working and windrow width, raking height, individual or paired rotor lift, front rotor speed ("boost" drive)		
Tractor electric requirements	1x 7-pin plug (signalling), 1x ITH ha	1x 7-pin plug (signalling), 1x ITH harness for VT 50 control box included		
Tractor hydraulic requirements	1x SA + free return (or	Load Sensing as option)		
Lighting and signalling	•	•		
Min. PTO power requirement (kW/hp)	70 / 95	85 / 115		
Approx. weight (kg/lbs)	5,150 / 11,354	6,100 / 13,450		

<sup>◆</sup> standard <> option - not available

**Optional equipment:** set of large tyres for transport undercarriage of GA 13131 and GA 15131: 600/60-22.5 and 710/40-22.5 - 5 LED lights - camera - set of shims for high stubble heights - hydraulic Load Sensing kit.



### **KUHN PARTS**

Designed and manufactured to rival time



KUHN foundries and forge as well as a high-level manufacturing process allow the production of spare parts to defy time. You can truly rely on our know-how and our genuine parts. Farmers benefit from our client support and logistics services via any KUHN PARTS warehouse, which provide quick and reliable repair solutions in cooperation with your nearest authorized KUHN dealer.



## **COMPARE AND DECIDE FOR YOURSELF!**

In comparison **Four rotor Gyrorakes** 

	Completely hydraulically driven	«Boost» function for front rotors	All adjustments made from the cab	MASTER DRIVE GIII gearbox	Suspended lower linkage coupling	Transport height below 4 m
KUHN GA 13131 / GA 15131	<b>Ø</b>	<b>Ø</b>	<b>⊘</b>	<b>Ø</b>	<b>Ø</b>	<b>⊘</b>
Comparable models	?	?	?	?	?	?

#### Check out the comprehensive range of KUHN hay/silage making machines for larger operations and contractors!

- 1. Triple gang disc mowers
- 2. Triple gang disc mower conditioners
- 3. Trailed Gyrotedders with 13 and 17 m working widths
- 4. Semi-mounted twin-rotor Gyrorakes with side delivery
- 5. Semi-mounted twin-rotor Gyrorakes with central delivery
- 6. Belt mergers.



For more information about your nearest KUHN dealer, visit our website www.kuhn.com



Visit us on our YouTube channels.



Your KUHN dealer

#### KUHN S.A.

4 Impasse des Fabriques - BP 50060 F-67706 Saverne CEDEX - FRANCE

#### KUHN NORTH AMERICA, INC.

1501 West Seventh Avenue - Brodhead, WI 53520 - USA

#### **KUHN FARM MACHINERY PTY. LTD**

313-325 Foleys Road - Deer Park, VIC, 3023 - AUSTRALIA

#### KUHN FARM MACHINERY (U.K.) LTD

Stafford Park 7 - GB TELFORD/ SHROPS TF3 3BQ

Information given in this document is only for information purposes and is non-contractual. Our machines are in information given in this documents only for information purposes and its non-contractual. Our machines are in-compliance with regulations in force in the country of delivery. In our literature, and for improved illustration of certain details, some safety devices may not be in operating position. When operating these machines, these devices must be in position in accordance with the requirements indicated in the operator's manuals and assembly manuals. Respect the tractor gross vehicle weight rating, its lift capacity and maximum load per axle and tyres. The tractor front axle load must always comply with the regulations of the country of delivery (In Europe, it must reach minimum 20 % of the tractor net weight). We reserve the right to change any designs specifications or materials listed without further notice. Machines and equipment in this document can be covered by at least one patent and/or registered design. Trademarks cited in this document may be registered in one or several countries



