





DOUBLE CAB

Triton Double Cab models have everything you want in a tough, reliable and durable ute. Whether it's the GLX, GLX+, GLX-R for work, or the GLS and GSR for play, Triton's range of 4x2 and 4x4 Double Cab models makes choosing the toughest job of all.


- + Double Cab models provide ample head and shoulder space in the front, and generous legroom in the back to easily carry five adults.
- + The GLS and GSR models impress wherever they go, amplifying a strong off-road attitude with defined fender guards, LED headlights, 18" alloy wheels and LED Daytime Running Lights, while GLX-R and GSR feature black alloy wheels and black grille. All models except GLX, come with rear differential lock.
- + Automatic air conditioning and air circulator for the rear add to interior comfort in GLX+ and GLX-R, while GLS and GSR have dual zone air conditioning for added passenger comfort. The GLS Deluxe option and GSR models are available with leather appointed seats, power driver seat and heated front seats.
- + Cruise control and audio steering controls are also on hand to ensure the drive is just as relaxing as it is rewarding.
- + Triton GLS and GSR's Smart Key lets you lock and unlock doors, and even start the engine with the touch of a button, all while your Smart Key is tucked safely in your bag or pocket.

- + GLX, GLX+ and GLX-R offer the latest MiTEC^{*} safety features including
 Forward Collision Mitigation and Lane Departure Warning plus the added
 convenience of intuitive Auto Rain Sensing Wipers, Auto Dusk Sensing
 Headlights and electrochromatic rear view mirror. The GLS and GSR models
 add Hill Descent Control, Auto High Beam, Ultrasonic misacceleration
 Mitigation System (Auto only), Rear Cross Traffic Alert, Blind Spot Warning
 and Lane Change Assist.
- + Triton GLX and GLX+ help you stay in touch with MiDisplay Audio*, a true extension of your smartphone via Android and Apple connectivity. Connected to a 7" touchscreen, you can access your phone's compatible apps and get directions, make calls, send and receive messages, and listen to music from any source. To ensure safety while you drive, the primary call and music streaming functions can be controlled by steering wheel controls, so your eyes stay focused on the road ahead.
- + The Multi-Information Display keeps you updated on driver information including trip computer, driving distance and fuel consumption.
- + The Triton GSR and GLS Deluxe option boasts a Multi Around Monitor with a 360° bird's eye view of your car. The view from cameras mounted on the front, rear and sides of the vehicle can be displayed in various combinations to reveal what is in blind spots and help you park more safely.



EVERYTHING FOR YOU AND YOUR CREW

The Triton may be built for hard work, but it also comes equipped with all of life's modern comforts including luxurious leather appointed seats* in the Triton GLS Deluxe option and GSR. Ample rear cabin legroom means there's room for everyone in your crew or family.



Rear Air Circulator#

An adjustable roof mounted air circulator ensures passengers seated in the Triton's rear cabin are kept in complete comfort.



Rear Seat Smartphone Tray* with USB Charging Sockets^

Even when your crew is working flat out, their phones will never be flat. A rear seat smartphone tray with integrated USB sockets keeps phones and devices within safe and easy reach as they recharge between jobs.









CLUB CAB

The 4x4 GLX Cab Chassis and GLX+ Pick Up models have all the features you'd expect in a hardworking truck, with reverse camera[†], extra room to carry gear in the cabin or rear seats for the occasional passenger. Exterior features include clamshell style doors and platform style side steps[†] for easy access.

- + Stay in touch wherever you go. Whether you're on a long trip to the river or just to the work site, Triton's MiDisplay[^] audio with smartphone connectivity and audio streaming helps you keep in touch. Close at hand steering wheel audio, phone and cruise control switches make driving and working much easier.
- + Tilt and telescopic steering is standard across the range, enabling drivers to find their own ultimate driving position.
- + Monitoring your Triton's performance is easy with the Multi-Information Display that includes trip computer, driving distance and average fuel consumption.

- + The easy to operate Easy Select 4WD dial allows you to switch between 2WD and 4WD on the move at speeds under 100km/h. GLX+ models feature rear diff lock.
- + Club Cab 4WD models feature heavy duty suspension matched to all terrain tyres for greater grip off-road.
- + Club Cab models feature MiDisplay[^] connected to a 7" touchscreen, style and convenience features also include 16" alloy wheels, side steps, rear step bumper, piano black interior accents and automatic air conditioning on the GLX+ model only.
- + GLX+ and GLX Auto transmission provide the latest in MiTEC[^] safety technology including Forward Collision Mitigation and Lane Departure Warning plus intuitive features such as Auto Rain Sensing Wipers and Auto Dusk Sensing Headlights.







SINGLE CAB

The GLX Single Cab-Cab Chassis 4x2 and 4x4 models are robust, reliable and safe to get the hard jobs done. Both the 4x2 and 4x4 models are diesel only and available as manual or auto.

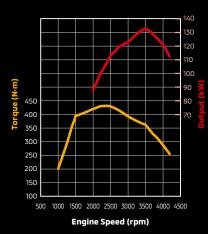
- + Cab Chassis models feature heavy-duty suspension.
- + For extra peace-of-mind, all Triton models feature side steps, speed sensing auto door lock and crash detection door unlocking for added safety.
- + 4x4 models have Easy Select 4WD which allows you to switch between 2WD and 4WD on the move at speeds under 100km/h with the touch of a dial.

- + MiDisplay Audio^ with smartphone connectivity, USB Port and steering wheel audio, phone and cruise control switches are close at hand ensuring you remain safely focused on the road ahead.
- + Information such as trip computer and average fuel consumption are all within easy sight of the driver on the featured Multi-information Display.
- + Tilt and telescopic steering is standard across the Triton range, allowing even the fussiest driver to find the most comfortable driving position to suit.





MIVEC Turbo charger High power (133kW//3500rpm)



2.4-litre turbo diesel engine



2.4 LITRE MIVEC TURBO DIESEL ENGINE

At the core of Triton sits this refined and super-responsive 2.4L DOHC MIVEC 16 valve common rail intercooled diesel engine. An aluminium cylinder block, and strong yet lightweight materials reduce weight, and with a compression ratio of 15.5:1, it's among the quietest and most efficient diesel engines on the market contributing to better torque and power across the whole rev range. In fact, we know it will exceed your expectations. Peak power is 133kW at 3500rpm, while torque is an impressive 430Nm at 2500rpm across both manual and automatic transmission models. The lightweight engine achieves low fuel consumption and CO₂ emissions across the range, while also delivering outstanding power and performance.

6-SPEED MANUAL TRANSMISSION OR 6-SPEED AUTO' WITH SPORT MODE

Triton's turbo diesel power is matched to a 6-speed manual transmission or a 6-speed auto transmission with Sports Mode that allows you to change gears with the ease of shift for manual-like driving control.

*GLX 4x2 Double Cab-Pick Up, GLX+ Club Cab-Pick Up, GLX-R 4x2 and 4x4 and GSR available in automatic transmission only.

ALL TERRAIN CONFIDENCE

Built for maximum stability and traction, Triton's rugged frame and aerodynamically contoured body contribute to solid handling and stable highway performance. Reliable 4WD traction combines with an advanced suspension to keep you in touch with the surface conditions so you stay in firm control.



2H (2WD High Range)For normal road conditions.



4H (Full Time 4WD)For slippery roads and hazardous conditions.



4HLC (4WD High Range with locked centre differential) For low-grip surfaces like unsealed roads and sand.



4LLC (4WD Low Range with locked centre differential)For rugged terrains, steep hills, mud and snow

OFF ROAD MODE

With GLS or GSR models you can further improve off road traction by using the Gravel, Mud/Snow, Sand or Rock* setting. Simply press the OFF-ROAD MODE selector until the appropriate mode appears in the Multi-Information Display. Engine output, transmission settings and traction control adjust accordingly for optimum performance.



SUPER SELECT II 4WD

Cutting edge four-wheel drive capability is synonymous with Mitsubishi, and the Triton is no exception. GSR and GLS models are fitted with Mitsubishi's Super Select II 4WD system, which offers four driving modes: 2WD High Range, Full Time 4WD and High and Low Range 4WD with locked centre differential. Using the drive selector dial you can switch between 2WD (2H) and 4WD (4H, 4HLc) with shift-on-the fly convenience at up to 100km/h.

EASY SELECT 4WD

Easy Select 4WD on GLX, GLX+ and GLX-R models offers 2WD and 4WD High and Low Range.

Both systems have an easy-to-operate four-wheel drive selector dial that allows the driver to switch between 2WD and 4WD on the move at speeds under 100km/h.

REAR DIFFERENTIAL LOCK

The Triton GLX+, GLX-R, GLS and GSR feature an electronic rear differential lock that delivers the traction needed to navigate treacherous off-road situations.





HILL DESCENT CONTROL


Mitsubishi's Hill Descent Control on the GLS or GSR models enables you to maintain a constant speed by controlling brake pressure according to the ground conditions when going down a steep gradient.

11.8 METRES TURNING CIRCLE

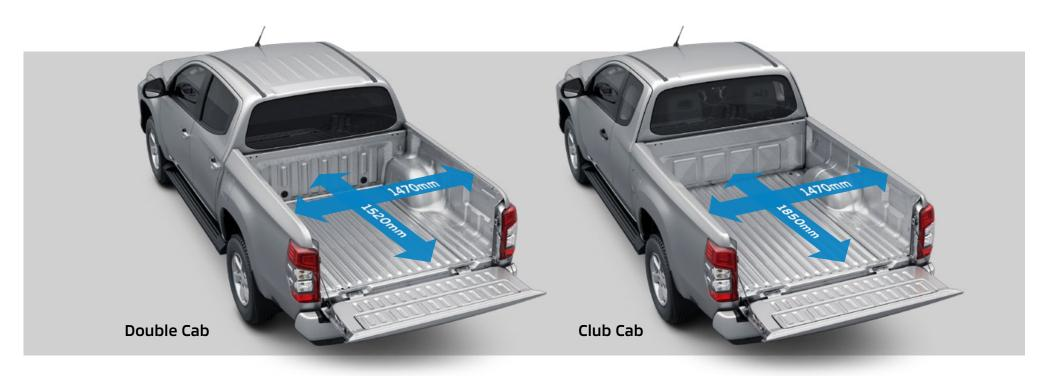
Triton offers exceptional manoeuvrability without compromising interior cabin or load space. The compact wheel-base delivers an outstanding turning

making parking and negotiating tight spaces easy.

circle of 11.8 metres













TRITON HAS YOUR CARGO SORTED

The cargo bed on Double Cab models provides ample load capacity with 1520mm length and 475mm depth. Featuring inner hooks and rear gate with an easy to use single handle, the extra reinforcement in the construction of the spacious cargo bed makes it even more durable. In the cargo bed the rear corners are specially reinforced to disperse the force of impact and prevent damage when your cargo shifts.

BUILT TO TOW YOUR BIGGEST TOYS

Double Cab 4x4 models have a 3.1 tonne braked towing capacity, with a Gross Combination Mass rating of 5.885 tonne and low kerb mass. 4x4 Single Cab and Club Cab models have a 3 tonne braked towing capacity. Triton provides the perfect balance between towing capacity and vehicle payload to suit a range of towing requirements. So, whether you're towing the family fishing boat, equipment or trailer, the Triton has you covered.

GUIDE. PROTECT. CONNECT.

MITEC

Mitsubishi Motors Intuitive Technology or MiTEC, is an integrated system[^] of brilliant innovations in action, working in unison to guide and protect, alert and connect, even entertain. It thinks like you, reacts like you, before you even know it. MiTEC delivers unsurpassed safety and next generation features to the modern-day driver.



Rear Cross Traffic Alert^{†1}

Mitsubishi's Rear Cross Traffic Alert system helps detect a moving vehicle when reversing. It alerts you via a buzzer sound, plus an indicator light appearing in the combination meter and blinking light in the side door mirror.



Blind Spot Warning¹² & Lane Change Assist¹²

Mitsubishi's Blind Spot Warning and Lane Change Assist helps you change lanes with confidence. The Lane Change Assist system sounds an audible alert and displays a blinking warning in the door mirror when the system detects a high collision porbability with a vehicle coming from behind and moving towards the same direction within 3.5m from your vehicle's side or 70m from its rear bumper.



Lane Departure Warning#†

Mitsubishi's Lane Departure Warning uses a camera to issue an audible alert and shows a warning on the multifunction display if your vehicle drifts from its lane while the turn signals are not operating.

APlease drive safely and never rely solely on these systems while driving. Drivers are fully responsible for their own safe driving. *GLS Deluxe and GSR only. #GLX, GLX+ & GLX+R models only. †GLS and GSR models only. 1. Do not rely solely on this system, which may not detect all moving vehicles in certain conditions. 2. The detection and control capabilities of BSW and LCA are supplementary only and do not warn you of vehicles in blind spot every situation. BSW and LCA may not activate in some situations. ΔAvailable on pick up models and on cab-chassis models fitted with Mitsubishi's genuine accessory tray.



Forward Collision Mitigation#13

Mitsubishi's Forward Collision Mitigation system detects obstructions ahead and issues a visual and audio alert when there is a danger of collision, automatically applying the brakes to avoid collision or reduce impact.



Hill Descent Control

Mitsubishi's Hill Descent Control enables you to maintain a constant speed by controlling brake pressure according to the condition of the ground when going down a steep gradient at speeds between 2km/h and 20km/h.



Auto High Beam[†]

Mitsubishi's Auto High Beam detects both the headlights of oncoming vehicles and the tail lights of vehicles ahead, automatically switching between high and low beams.



Ultrasonic misacceleration Mitigation System¹⁴

Mitsubishi's Ultrasonic misacceleration Mitigation System reduces the chance and severity of hitting obstacles 4m in front or behind when a driver mistakenly presses the accelerator when stationary or at speeds up to 10km/h.



Multi Around Monitor*

Mitsubishi's Multi Around Monitor provides a 360° birds-eye view of your car. The view from cameras mounted on the front, rear and sides of the vehicle (including birds-eye view) can be displayed in various combinations to reveal what is in blind spots and help you park more safely.



Active Stability Control

Mitsubishi's Active Stability Control intuitively recognises when you over-steer or under-steer and applies brake force to appropriate wheels to keep you stable through corners.



Auto Rain Sensing Wipers[†]

Mitsubishi's Rain Sensing Wipers activate automatically when moisture is detected on the windscreen, allowing you to keep your hands on the wheel and your focus on the road ahead.



Active Traction Control

Mitsubishi's Active Traction Control helps maintain traction on most slippery or rugged surfaces. Active Traction Control automatically controls the engine output - so driving wheels are prevented from spinning. Sensing loss of traction in independent wheels, it then applies braking force to that particular wheel and sends extra power and torque to other wheels with traction, keeping the vehicle moving and in control.



Auto Dusk Sensing Headlights[†]

Mitsubishi's Dusk Headlights automatically illuminate in fading light or when travelling through a tunnel, allowing you to keep your hands on the wheel and your focus on the road ahead.



Trailer Stability Assist

Preventing 'trailer-swing' when towing at speed, Trailer Stability Assist controls individual wheel slip to stabilise the trailer. The system detects when the trailer is starting to oscillate and automatically warns drivers behind by flashing brake lights on both the car and trailer.



Rear View Camera⁴ and Rear Parking Sensors⁵

Mitsubishi's Reverse Camera and Parking Sensors assist when parking in tight spots. Sensors detect and warn you if you're getting too close to objects behind you when reversing into a parking space.



Hill Start Assist

Steep city streets or congested shopping mall ramps are no longer a problem with Mitsubishi's Hill Start Assist technology. It prevents the car from rolling backwards by maintaining braking force to give you time to move your foot from brake to accelerator.

KEY SPECIFICATIONS AND FEATURES

Standard Optional		2WD		4WD											
- Not available	GLX Single Cab Cab Chassis (Diesel)	GLX Double Cab Pick Up (Diesel)	GLX-R Double Cab Pick Up (Diesel)	GLX Single Cab Cab Chassis	GLX Club Cab Cab Chassis	GLX Club Cab Cab Chassis	GLX+ Club Cab Pick Up	GLX Double Cab Cab Chassis	GLX Double Cab Pick Up	GLX+ Double Cab Pick Up	GLX-R Double Cab Pick Up	GLS Double Cab Pick Up	GSR Double Cab Pick Up		
	Man/Auto	Auto	Auto	Man/Auto	Manual	Auto	Auto	Man/Auto	Auto	Man/Auto	Auto	Man/Auto	Auto		
Engine															
Туре	2.4L 4N15 M	1IVEC DID Intercooled 1	curbo diesel	2.4L 4N15 MIVEC DID Intercooled turbo diesel											
Size (L)		2.4		2.4											
Displacement (cc)	2442			2442											
Bore x Stroke (mm)		86.0 x 105.1		86 x 105.1											
Maximum Power (kW@rpm)		133@3500		133@3500											
Maximum Torque (Nm@rpm)		430@2500		430@2500											
Fuel Type		Diesel		Diesel											
Fuel consumption (ADR 81/02per 100km)*	78 / 8.3 8.4 79 / 8.6														
CO ₂ - g/km	204 / 219	22	20	208 / 225											
Fuel tank capacity (L)	75 75														
Туре	Manual/Auto	Au	to	Manual/Auto	Manual	A	uto	Man/Auto	Auto	Manual/Auto	Auto	Manual/Auto	Auto		
Number of speeds	6	6 6			6										
Manual shift mode	■ (auto)		1	■ (auto)	-		•	■ (auto)	•	■ (auto)	-	■ (auto)	=		
Paddle shift	-	-	-	_	-		-	-	-	-	-	■ (auto)	•		
Gear ratio 1st	4.280 / 3.600	3.600		4.280 / 3.600	4.280	3.	600	4.280 / 3.600	3.600	4.280 / 3.600	3.600	4.280 / 3.600	3.600		
2nd	2.298 / 2.090	2.090		2.298 / 2.090	2.298	2.	090	2.298 / 2.090	2.090	2.298 / 2.090	2.090	2.298 / 2.090	2.090		
3rd	1.437 / 1.488	1.4	88	1.437 / 1.488	1.437	1.4	488	1.437 / 1.488	1.488	1.437 / 1.488	1.488	1.437 / 1.488	1.488		
4th	1.000 / 1.000	1.0	00	1.000 / 1.000	1.000	1.0	1.000 / 1.000		1.000	1.000 / 1.000	1.000	1.000 / 1.000	1.000		
5th	0.766 / 0.687	0.687		0.766 / 0.687	0.766	0.	0.766 / 0.687		0.687	0.766 / 0.687	0.687	0.766 / 0.687	0.687		
6th	0.651 / 0.580	0.5	80	0.651 / 0.580	0.651	0.	580 0.651 / 0.580		0.580	0.651 / 0.580	0.580	0.651 / 0.580	0.580		
Reverse	3.959 / 3.732	3.732		3.959 / 3.732	3.959	3.	732 3.959 / 3.732		3.732	3.959 / 3.732	3.732	3.959 / 3.732	3.732		
Rear axle ratio	3.692 / 4.272	4.2	72	3.692 / 4.272	3.692	4.	272 3.692 / 4.272		4.272	3.692 / 4.272	4.272	3.692 / 4.272	4.272		
4WD transfer box - High / Low ratio	-			1.000 / 2.566											
Easy Select 4WD	-	-		•			•	•	•		-	-	-		
Super Select II 4WD	-	-	-	_	-	-	-	-	-	-	-				
Selectable off-road modes	-	-	-	-	-	-	-	-	-	-	-	•	-		
Rear differential lock	-	-		-	-	-	•	-	-	•	-	•	•		
Chassis			V												
Front brakes	Ventilated of	disc 294 mm	Ventilated disc 320 mm	Ventilated disc 294 mm								Ventilated disc 320 mm			
Rear brakes		11.6" LT drum		11.6" LT drum							11.6" LT drum				
Front suspension	Double wishb	one with coil spring &	stabiliser bar			Double wishbone with coil spring & stabiliser bar									
Rear suspension	Leaf spring	(heavy duty)	Leaf spring			ı	Leaf spring								
Underbody guard (heavy duty)		-										•			
Wheels and Tyres															
Wheel type	Steel	Steel	Alloy (black finish)	Steel	St	teel	Alloy	St	Steel		Alloy (black finish)	Alloy (two tone)	Alloy (black finish		
Wheel size (inches)	16 x 6J	16 x 7J	18 x 7.53	17 x 7.53	16	x 73	16 x 73 16 x 73		x 73	16 x 73	18 x 7.53	18 x 7.53	18 x 7.53		
Tyre type	Highway Terrain	Highway Terrain	Highway Terrain	Highway Terrain All Terrain		errain	All Terrain All Terrain		All Terrain	Highway Terrain	Highway Terrain	Highway Terrai			
Tyre size	205R16C 8PR 110/108R	245/70R16 111S RF 265/60R18 110H		245/65R17 111S	245/70R16 111S RF		245/70R16 111S RF 245/70R16 111S RF		245/70R16 111S RF	265/60R18 110H	265/60R18 110H	265/60R18 110H			
Spare wheel type	Full size	Full size	Full size (alloy)	Full size F		l size	Full size (steel)	Full	Full size		Full size (Alloy)	Full size (Alloy)	Full size (Alloy)		

^{*}Australian Standard ADR 81/02. Figures to be used for comparison across vehicles. Driving conditions will affect actual results.

Brake Override System (BOS)

■ Standard		2WD		4WD										
□ Optional	GLX	GLX	GLX-R	GLX	GLX	GLX	GLX+	GLX	GLX	GLX+	GLX-R	GLS	GSR	
– Not available	Single Cab Cab Chassis (Diesel)	Double Cab Pick Up (Diesel)	Double Cab Pick Up (Diesel)	Single Cab Cab Chassis	Club Cab Cab Chassis	Club Cab Cab Chassis	Club Cab Pick Up	Double Cab Cab Chassis	Double Cab Pick Up					
	Man/Auto	Auto	Auto	Man/Auto	Manual	Auto	Auto	Man/Auto	Auto	Man/Auto	Auto	Man/Auto	Auto	
Airbags														
Driver & front passenger SRS airbags	-							-		-				
Driver & front passenger side SRS airbags	-				-			-		-	•			
Curtain SRS airbags	-									-				
Driver knee airbag	-									-				
Seat Belts														
Front seat belt pretensioners	-							-		-	-			
Front seat belt force limiters			•					=						
Child Safety														
ISO-Fix child seat anchorage	-	2	2	-	-	-	-	2	2	2	2	2	2	
Child restraint top tether	1	2	2	1	-	_	-	2	2	2	2	2	2	
Child proof rear door locks	-			-	-	-	-	=		-				
Power window lock driver control - passenger windows	-	•		•	•	•	•	•	•		•	•		
Driver Assistance														
Cruise control	-		-	•			-		•	-				
Electrochromatic rear view mirror	-			_	_	•	•	-		•			•	
Automatic dusk sensing headlights	_	_	-	_	_	_	_	-		_	-		_	
Automatic rain sensing wipers	_	_	<u> </u>	_	_	_	_	_		_	_	_	_	
Speed sensitive intermittent windscreen wipers		•				•			•			•		
Parking Assistance														
Multi Around Monitor (MAM)	_	_	_	_	_	_	_	_	_	_	_		•	
Rear view camera	_		•	_	_	_	•	_			•	-	<u> </u>	
Front parking sensors	_	_	_		_	_	_	_	_	_	_	-	_	
Rear parking sensors	_				_	_		_				-	_	
Security		_	_				_			_	_	_	_	
Auto door lock	-	•		•		•	•							
Encrypted engine immobiliser	-	-	-		-	-	-	-		-	-	-	_	
Audio & Multimedia	_	_			_		_	_		_	_	_		
Smartphone link Display Audio (SDA) with touch screen	-	-	•	-	_	_	-	_	-	_	•	•		
MiDisplay audio unit with touchscreen			-								_	_	_	
Touch screen size (inches)	7.0	7.0	7.0	7.0	7.0	7.0	7.0	7.0	7.0	7.0	7.0	7.0	7.0	
Android smartphone connectivity										-			_	
Apple smarthpone connectivity			•					•		•			•	
Speakers	2	4	4	2	2	2	2	4	4	4	4	6	6	
Bluetooth connectivity & audio streaming	-	•	•				•	•	_		•			
Digital Audio Broadcast (DAB) radio	_	_	-		_		-	_	_	-	-	-	<u> </u>	
AM/FM radio	•		-			•	_	_	_	_	_	-	_	
CD player	_	_	_		_		_	_	_	_	_	_		
USB input	2	2	2	2	2	2	2	2	2	2	2	2	2	
HDMI input	_	_	_		_	_	_	_	_	_	-	-		
Comfort & Convenience														
Smart key	_	_	_	_	_	_	_	_	_	_	_		_	
One touch start system	_	_	_	_	_	_	_	_	_	_	_	-	-	
Keyless entry with central door locking	-	-	-			-	-	-	_	-		-	_	
Multifunction steering wheel controls	-	-	_		-	-	-	-	_	-	-	-	_	
Tilt & telescopic steering column	-	-	_		-	-	_	-	_	_	-	-		
Auto up/down driver control - driver side window		_	_		-	-	_	-			-	-	-	
Side and rear window demisters	-	-	_		-		_	-		_	-	-	-	
Accessory socket (12V)	2	2	2	2	2	2	2	2	2	2	2	2	2	
Second row seat USB power supply		_	_	_	_		_		_		_	2	2	
Air Conditioning												-	_	
Climate control (No of zones)	_	_	1	_	_	_	1	_	_	1	1	2	2	
Manual temperature control			_	•		•	-			-	-	_	_	
· · · · · · · · · · · · · · · · · · ·	_	_	•		_	_	_	_	_	-			•	
Roof mounted air circulator														

2WD

GLX GLX GLX-R GLX GLX GLX GLX+ GLX GLX GLX+ GLX-R GLS GSR Single Cab Double Cab Double Cab Single Cab Club Cab Club Cab Club Cab Double Cab Double Cab Double Cab Double Cab Double Cab Double Cab Not available Cab Chassis (Diesel) Pick Up (Diesel) Pick Up (Diesel) Cab Chassis Cab Chassis Cab Chassis Pick Up Cab Chassis Pick Up Pick Up Pick Up Pick Up Pick Up Man/Auto Auto Auto Man/Auto Manual Auto Διιτο Man/Auto Διιτο Man/Auto Διιτο Man/Auto Auto Exterior Material black Material black Material black Door handles finish Material black Chrome Black Privacy glass Roof finish Body colour Black Side steps -Lights Halogen Halogen LED LED Headlights low beam Halogen Halogen Halogen Halogen Halogen Halogen Halogen Halogen Halogen Headlights high beam Halogen LED LED Headlight levelling function Manual Manual Daytime Running Lights (DRL) Halogen LED LED Fog lights (front) Halogen Brake lights Incandescent LED LED Incandescent Incandescent Incandescent LED Incandescent LED LED LED LED LED Door Mirrors Electric adjustment Electric fold control Heating function Integrated turn indicator Finish Material black Chrome Black Rear Body Cab chassis _ Tray tie-down points 4 4 4 4 4 4 4 Rear step bumper Rear window guard Styling Leather bound steering wheel Leather bound gearshift Leather bound park brake Orange accent stitching Carpet floor covering Vinyl floor covering Seating Leather appointed seats (auto) Premium fabric seat trim Fabric seat trim Heated front seats (auto) Driver's seat power adjustment ☐ (auto) Driver's seat manual adjustment 2nd row centre armrest with cupholders Centre console with storage box and lid Centre console trav Cup holders 2 /. 4 2 Bottle holders 2 Sunglasses storage Door pockets - front Seat back pocket - driver and passenger Rear floor storage box

4WD

SINGLE CAB

CLUB CAB



2WD GLX SINGLE CAB - CAB CHASSIS DIESEL

FEATURES:

- 2.4L 4cyl MIVEC Intercooled Turbo Common Rail Diesel Engine
- 6 Speed Manual Transmission or 6 Speed Automatic With Sports Mode
- Shift Lock With Key Interlock (Auto Only)
- MiDisplay Audio with 7" Touch Screen
- Android Smartphone Connectivity
- Apple Smartphone Connectivity
- Power Steering
- Heavy Duty Suspension
- Side Steps
- Cab Chassis Body - Front Skid Plate
- Front Tow Hook
- 16" x 6" Steel Wheels
- Halogen Headlights
- Mudflaps (Front)
- Vinyl Floor Covering
- Air Conditioning
- Side And Rear Window Demisters
- Driver And Passenger Assist Grips
- Tilt And Telescopic Steering Column
- Cruise Control
- Central Door Locking With Keyless Entry - Power Door Mirrors
- 3 Spoke Steering Wheel
- Steering Wheel Audio Controls
- Steering Wheel Phone Controls
- Accessory Power Socket
- Door Pockets
- Cup Holders - Bottle Holders
- Seating Capacity 2
- Fabric Seat Trim
- Display Audio With 6.1" Full Colour Touch Screen
- AM/FM Radio
- USB Media Control (MP3/WMA/AAC/ FLAC/Vorbis/WAV)
- Bluetooth® Phone Connectivity & Audio
- 2 Speakers
- USB Input
- iPod Control
- 7 SRS Airbags
- Reverse Camera (dependent on tray fitted)
- Smart Brake
- Crash Detection Door Unlock

MITEC MITSUBISHI INTUITIVE TECHNOLOGY

Active Stability Control (ASC) Active Traction Control (ATC) Trailer Stability Assist (TSA) Hill Start Assist (HSA)



4WD GLX SINGLE CAB - CAB CHASSIS

INCLUDES ALL 2WD GLX SINGLE CAB

- CAB CHASSIS DIESEL FEATURES PLUS :
- Easy Select 4WD
- Two Speed Transfer
- 17" x 7" Steel Wheels
- Free Wheel Front Axel - 4WD Indicator



4WD GLX CLUB CAB - CAB CHASSIS MT

FEATURES:

- 2.4L MIVEC Intercooled Turbo Diesel
- 6 Speed Manual Transmission
- All Terrain Tyres
- Power Steering
- Heavy Duty Suspension
- Cab Chassis Body
- Side Steps
- Front Skid Plate - Front Tow Hook
- 16" x 7" Steel Wheels
- Halogen Headlights
- Mudflaps (Front)
- Vinyl Floor Covering
- Air Conditioning
- Side And Rear Window Demisters
- Driver And Passenger Assist Grips
- Tilt And Telescopic Steering Column
- Cruise Control
- Central Door Locking With Keyless Entry
- Power Door Mirrors
- Steering Wheel Audio Controls
- Steering Wheel Phone Controls
- Accessory Power Socket
- Door Pockets Front
- Cup Holders
- Bottle Holders
- Seating Capacity 4 - Fabric Seat Trim
- Underfloor Storage - MiDisplay Audio with 7" Touch Screen
- AM/FM Radio
- USB Media Control (MP3/WMA/AAC/
- FLAC/Vorbis/WAV) - Bluetooth® Phone Connectivity
- & Audio Streaming
- 4 Speakers
- USB Input - iPod Control
- 7 SRS Airbags
- Reverse Camera (dependent on tray fitted)
- Smart Brake
- Crash Detection Door Unlock

MITEC MITSUBISHI INTUITIVE TECHNOLOGY

- Active Stability Control (ASC)
- Active Traction Control (ATC)
- Trailer Stability Assist (TSA)
- Hill Start Assist (HSA)



4WD GLX CLUB CAB - CAB CHASSIS AT

INCLUDES ALL GLX CLUB CAB - CAB CHASSIS MT FEATURES PLUS:

- 6 Speed Automatic Transmission
- Front Fog Lights
- 4 Spoke Steering Wheel
- Electrochromatic Interior Rear View Mirror
- ECO Drive Indicator

MITEC MITSUBISHI INTUITIVE TECHNOLOGY

- Forward Collision Mitigation (FCM)
- With Pedestrian Detection
- Lane Departure Warning (LDW) - Dusk Sensing Headlights
- Rain Sensing Wipers



4WD GLX+ CLUB CAB - PICK UP

INCLUDES ALL GLX CLUB CAB - CAB CHASSIS AT FEATURES PLUS:

- 16" x 7" Alloy Wheels
- Black Door Sash
- Chrome Inside Door Handles
- Floor Console With Artificial Leather Lid
- MiDisplay Audio With 7" Touch Screen
- Android Smartphone Connectivity
- Apple Smartphone Connectivity
- USB x 2
- Automatic Climate Control Air Conditioning
- Double Wall Utility Body
- 6 x Inner Cargo Hooks
- Rear Bumper
- Rear Gate Handle Black
- Rear Differential Lock

MITEC MITSUBISHI INTUITIVE TECHNOLOGY

- Rear Parking Sensors
- Rear View Camera

DOUBLE CAB



4WD GLX DOUBLE CAB - CAB CHASSIS

FEATURES:

- 2.4L MIVEC Intercooled Turbo Diesel
- 6 Speed Manual Transmission
- Power Steering
- Heavy Duty Suspension
- Cab Chassis Body
- Side Steps
- Front Skid Plate
- Front Tow Hook - 16" x 7" Steel Wheels
- Halogen Headlights
- Front Fog Lights
- Mudflaps (Front)
- Vinyl Floor Covering
- Air Conditioning
- Side And Rear Window Demisters
- Driver And Passenger Assist Grips
- Tilt And Telescopic Steering Column
- Cruise Control
- Central Door Locking With Keyless Entry
- Power Door Mirrors
- 4 Spoke Steering Wheel
- Steering Wheel Audio Controls
- Easy Select 4WD
- Accessory Power Socket
- Door Pockets
- Cup Holders
- Two Speed Transfer
- Seating Capacity 5
- Fabric Seat Trim
- Display Audio With 6.1" Full Colour Touch Screen
- AM/FM Radio
- USB Media Control (MP3/WMA/AAC/
- FLAC/Vorbis/WAV)
- Bluetooth® Phone Connectivity & Audio Streaming
- 4 Speakers
- USB Input
- iPod Control
- 7 SRS Airbags
- All Terrain Tyres - Smart Brake
- Electrochromatic Rear View Mirror
- Crash Detection Door Unlock
- Rear Body Guard Frame

MITEC MITSUBISHI INTUITIVE TECHNOLOGY

- Forward Collision Mitigation (FCM) With Pedestrian Detection
- Lane Departure Warning (LDW) - Active Stability Control (ASC)
- Active Traction Control (ATC)
- Trailer Stability Assist (TSA)
- Hill Start Assist (HSA) - Rear Parking Sensors
- Rear View Camera
- Dusk Sensing Headlights
- Rain Sensing Wipers



2WD GLX DOUBLE CAB - DIESEL PICK UP

INCLUDES ALL GLX DOUBLE CAB - CAR CHASSIS FEATURES PLUS:

- Pick Up Body
- 6 Speed Automatic Transmission With Manual Shift Mode



4WD GLX DOUBLE CAB - DIESEL PICK UP

INCLUDES ALL 2WD GLX DOUBLE CAB - DIESEL PICK UP FEATURES PLUS:

- Two Speed Transfer
- All Terrain Tyres

4WD GLX+ DOUBLE CAB - PICK UP

INCLUDES ALL GLX DOUBLE CAB - PICK UP FEATURES PLUS:

- 16" x 7" Alloy Wheels
- Black Door Sash
- Chrome Interior Door Handles
- Climate Control Air Conditioning
- MiDisplay Audio With 7" Touch Screen
- Android Smartphone Connectivity
- Apple Smartphone Connectivity
- IISB x 2
- Rear Differential Lock
- Roof Mounted Rear Air Circulator
- High Mount Stop Light



2WD GLX-R DOUBLE CAB - PICK UP

INCLUDES ALL GLX+ DOUBLE CAB - PICK UP FEATURES PLUS:

- 18" x 7.5" Black Alloy Wheels
- Highway Terrain Tyres
- Fog Lights (Front)
- Leather Bound Gearshift
- Leather Bound Steering Wheel
- Privacy Glass
- Material Black Door Mirrors
- Material Black Door Handles
- Carpet Floor Covering
- Black Door Sash
- Chrome Interior Door Handles
- Climate Control Air Conditioning
- Smartphone link Display Audio (SDA)
- With 7" Touch Screen - IISB x 2
- Roof Mounted Rear Air Circulator
- High Mount Stop Light



4WD GLX-R DOUBLE CAB - PICK UP

INCLUDES ALL 2WD GLX-R DOUBLE CAB - PICK UP FEATURES PLUS:

- Easy select 4WD
- Two Speed Transfer
- Rear Differential Lock



4WD GLS DOUBLE CAB - PICK UP

INCLUDES ALL GLX-R DOUBLE CAB - PICK UP FEATURES PLUS:

- Optional 6 Speed Automatic Transmission
- With Manual Shift Mode
- Paddle Shift (auto only)
- Super Select II 4WD
- Centre Differential
- 18" x 7.5" Two Tone Alloy Wheels
- LED Headlights
- Headlight Levelling
- LED Daytime Running Lights (DRL)
- Door Mirrors With Power Fold Control
- And Integrated Turn-Indicator
- Smart Key
- One Touch Start System
- Door Trim Fabric Inserts
- Climate Control Dual Zone Air
- Conditioning - Sports Fabric Seat Trim
- 6 Speakers
- 2nd Row Seat USB Power Supply

MITEC MITSUBISHI INTUITIVE TECHNOLOGY

- Hill Descent Control (HDC)
- Off-Road Mode
- Auto High Beam (AHB)
- Front Parking Sensors
- Blind Spot Warning (BSW) And Lane Change Assist (LCA)
- Rear Cross Traffic Alert (RCTA)

GLS DELUXE OPTION (AUTO ONLY)

- Leather Appointed Seats#
- Artificial Leather Door Trim

4WD GSR DOUBLE CAB - PICK UP

INCLUDES ALL GLS DOUBLE CAB - PICK UP FEATURES PLUS:

- 6 Speed Automatic Transmission With
- Manual Shift Mode
- Black Roof
- Black Grille
- 18" x 7.5" Black alloy wheels
- Black Rear Bumper
- Artificial Leather Door Trim
- Leather Appointed Seats#
- Driver's Seat Power Adjustment
- Heated Front Seats
- Smartphone Link Audio Display (SDA)
- Multi Around Monitor (MAM)

GSR TAN ORANGE INTERIOR OPTION

- Tan Orange Leather Appointed Seats*
- Tan Orange Console Box & Knee Pad - Orange Accent Stitching

- Driver's Seat Power Adjustment
- Heated Front Seats - Multi Around Monitor (MAM)





Front Protection Bar (black and polished)



Nudge Bar (black and polished)

Soft Tonneau Cover



Bonnet Protector (tinted and clear)

Hard Tonneau Cover

(1 and 3 piece)



Headlight Protector



MITSUBISHI DIAMOND **ADVANTAGE GENUINE ACCESSORIES**

NOT GENUINE? DON'T RISK IT.

Triton's upgraded range of Genuine Accessories not only offer additional protection, they look awesome, so you'll be turning heads whether you're on the job or hard at play. Mitsubishi Genuine Accessories go through an extensive program of design, development

and stringent testing to ensure they meet all

Using Mitsubishi Genuine Accessories ensures you get the very best quality – as durable and reliable as the Mitsubishi you drive. Ask your

Mitsubishi dealer for the complete list today.

Canopies and trays for the ultimate practicality. Make your Triton even more functional with our range of genuine Trays and Tray Accessories. Designed, engineered and constructed from durable aluminium or steel and rigorously tested to ensure maximum performance in

the toughest environments, there's a genuine

Mitsubishi tray to suit everyone's requirements.

Ask your Mitsubishi Dealer for the complete list

and pricing today.

applicable regulatory standards as well as Mitsubishi's own rigorous engineering specifications and performance targets.

Weathershields (All Cab Styles)







Canopy



Tub Liner



Cargo Tie Down



Tow Bar & Tow Ball



Trade Top Tonneau Cover

(black and silver)

Electric Trailer Brake Controller




Electric Trailer Brake Harness



Rubber Floor Mats



18" Alloy Wheels



Roof Carrier Cross Bars



Neoprene Seat Covers (front and rear)



Carpet Floor Mats



Reverse camera comes standard with all Mitsubishi Genuine Alloy and Steel Trays.



Single Cab 1762 x 2400mm - Narrow 1842 x 2400mm



Club Cab 1842 x 1950mm



1842 x 1650mm



Pictures shown for illustration purpose and may not be product specific. Please check with your Mitsubishi dealer for specific model applications. Current vehicle variant may not be shown in all images.

COLOUR



White'



Red^#



White Diamond#* (X)



Sterling Silver[^] (M)



Impulse Blue^{*} (M)



Sunflare Orange+ (M)



Graphite Grey (M)




Black Mica# (P)

- (X) Prestige
 (M) Metallic
 (P) Pearlescent
 ^Not available or
 - *Not available on GSR #Not available on GLX *Not available on GLX+ +Available on GSR only







UPHOLSTERY



Dual Tone Fabric (black and dark grey) GLX. GLX+ and GLX-R



Dual Tone Premium Fabric Seat (black and dark grey)



Black Leather Appointed Seats* GSR (Optional on GLS)

AUSTRALIA'S FIRST



TO YEARS CAPPED PRICE SERVICING



All Mitsubishi Motors vehicles come with the Mitsubishi Diamond Advantage* – 10 Years Warranty* and 10 Years Capped Price Servicing^ and Roadside Assistance so that no matter where the road takes you, we will be there with you. Ask your Dealer or visit mitsubishi-motors.com.au to find out more.

"Conditions apply, Excludes Government, Rental and National Business customers. See Mitsubishi-motors.com.au for further details. *10 Year/200,000km New Car Warranty (whichever occurs first and when all scheduled services are completed at a Mitsubishi Delership).

**All Year/150,000km Capped Price Servicing (whichever occurs first). Includes the first 10 regular services (at 15,000km/12 month scheduled intervals). Some items excluded or subject to separate warranty. Any non-regular service/repair items are an additional cost, Servicing must be completed by a Mitsubishi Dealer within 7,500kms or 6 months of the service due date. Valid from date of vehicle registration. Always consult your authorised Mitsubishi Dealer for the latest details, options, availability and conditions on New Vehicle warranty. All product illustration and specifications referred to herein are believed to be correct at the time of publication approval. Subject to any applicable Federal, State or Territory Laws or ordinances, which may apply from time to time. Mitsubishi Motors Australia Limited reserves the right, without notice, or obligation, to discontinue or make changes to designs, specifications, colours and material of the options and products referred herein at any time without incurring any liability to any purchase thereof. Mitsubishi Motors Australia Limited. ABN 53 007 870 395 °Mitsubishi Motors Australia Limited. ABN 53 007 870 395 °Mitsubishi Motors Australia Limited.